



DIGITAL SKILLS NEEDS AND GAPS IN THE WESTERN BALKANS SCOPE AND OBJECTIVES FOR A FULLY-FLEDGED ASSESSMENT



good.better.regional.

good. better. regional.

Title:	Digital skills needs and gaps in the Western Balkans - scope and objectives for a fully-fledged assessment
Publisher:	Regional Cooperation Council Trg Bosne i Hercegovine 1/V, 71000 Sarajevo Bosnia and Herzegovina
Tel:	+387 33 561 700; Fax: +387 33 561 701
E-mail:	rcc@rcc.int
Website:	www.rcc.int
Authors:	Jelena Labrovic Andjelkovic, Ivana Kovacevic, Djordje Krivokapic, Erjon Curraj, Maja Sotra, Predrag Topic
Editor:	Pranvera Kastrati, RCC
	Milena Jocic Tanaskovic, RCC
Consulting Editor:	Milena Jocic Tanaskovic
Design & Layout:	Samir Dedic
	September 2021

DIGITAL SKILLS NEEDS AND GAPS IN THE WESTERN BALKANS

scope and objectives for a fully-fledged assessment

© RCC 2021. All right reserved.

The content of this publication may be used for non-commercial purposes, with the appropriate credit attributed to the RCC. Responsibility for the content, views, interpretations and conditions expressed herein rests solely with the authors and can in no way be taken to reflect the views of the RCC, its participants, partners, donors or of the European Union.

The report is prepared by DX Lab- Digital Transformation Laboratory d.o.o, Belgrade. The report is prepared with the financial support of the European Commission.

CONTENTS

OVERVIEW	F	5
		,

	δ
2. METHODOLOGY USED FOR THE ANALYSIS	8
3. DETAILED ANALYSIS OF EACH WESTERN BALKAN ECONOMY	11
ALBANIA	11
BOSNIA AND HERZEGOVINA	21
KOSOVO*	
MONTENEGRO	35
REPUBLIC OF NORTH MACEDONIA	
SERBIA	52
4. FINAL CONCLUSION	

PART II: METHODOLOGICAL FRAMEWORK FOR A FULLY-FLEDGED ASSESSMENT

OF DIGITAL SKILLS NEEDS AND GAPS IN THE WESTERN BALKANS	. 64
I. INTRODUCTION	. 65
II. CONCEPT OF THE FRAMEWORK - THEORETICAL BACKGROUND	.65
III. APPROACH USED TO PREPARE THE METHODOLOGICAL FRAMEWORK AND QUESTIONNAIRES	. 69
III.1. METHODS AND TECHNIQUES USED	.70
IV. PROPOSED CONTENT OF THE QUESTIONNAIRES	.72
IV. 1. DIGITAL COMPETENCE INDICATORS AND RELATED QUESTIONS	.72
IV.2. DESCRIPTION OF THE BATTERY FOR THE QUESTIONNAIRES – THE GUIDELINES	.75
IV.3. HOW TO SCORE THE GENERAL QUESTIONNAIRE: RECOGNISING THE DIGITAL COMPETENCIES GAPS IN WB6	.77
IV.4. HOW TO SCORE THE TAILORED-MADE QUESTIONNAIRE	. 80
V. PLANNING SAMPLE – MULTI-PHASED PROCESS OF DEFINING FINAL SAMPLE	. 85
CREATING SAMPLE	.85

* This designation is without prejudice to positions on status, and is in line with UNSCR 1244/1999 and the ICJ Opinion on the Kosovo declaration of independence

BIBLIOGAPHY

ANNEX 1 - FOCUS GROUP GUIDE..... ANNEX 2 - SUMMARISED OVERVIEW OF THE TO ANNEX 3 - QUESTIONS FOR SEMI-STRUCTURED ANNEX 4 - INTERVIEWS STRUCTURE AND RESP ANNEX 5 - INTERVIEW RESULTS DIGITAL TOOLS DIFFERENT INDUSTRIES..... ANNEX 6 - INTERVIEW RESULTS DIGITAL SKILLS ANNEX 7 - INTERVIEW RESULTS WITH RESPOND

	89
	93
PICS DISCUSSED IN FOCUS GROUP	95
D INTERVIEWS	98
PONDENTS 1	00
S "DISCOVERED" TO BE USED IN	
1	02
S AND LEVEL OF EXPERTISE 1	06
DENTS FOR DIFFERENT SECTORS 1	16

DIGITAL SKILLS NEEDS AND GAPS IN THE WESTERN BALKANS - SCOPE AND **OBJECTIVES FOR A FULLY-FLEDGED ASSESSMENT**

OVERVIEW

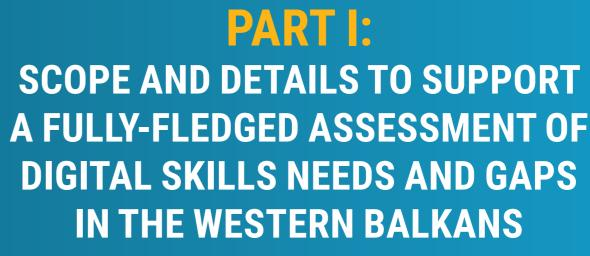
Preparation of the report "Definition of the scope and details for a fully-fledged assessment of digital skills needs and gaps in the Western Balkans" initiated by Regional Cooperation Council aims at assessing the current economic environment in the six economies - Albania, Bosnia and Herzegovina, Kosovo*, Montenegro, Republic of North Macedonia, and Serbia to support preparation of the methodological framework for a fully-fledged assessment of digital skills needs and gaps in each of the respective economies. Such an assessment may contribute to the preparation of digital skills strategies as part of the commitments taken within the context of Common Regional Market (CRM) 2021-2024 agenda.

The overall objective of the assessment is to support Western Balkans to define the scope and details of a fully-fledged assessment of digital skills gaps and needs, focusing on key target groups per each economy while factoring respective developments and strategic objectives of each economy. In addition, the assessment aims at elaborating and defining the scope and goals of digital skills assessment, identifying industry and sector needs - for existing and emerging businesses/industries as per each economy strategic vision, reviewing market needs, proposing the methodological framework for the fully-fledged assessment of needs and gaps, etc. In addition, the assessment will ultimately define all aspects to be assessed in each economy, including preparation of proposed questionnaires.

This document consists of:

- PART I: Scope and details to support a fully-fledged assessment of digital skills needs and gaps in the Western Balkans, which contains economic insights for each economy including their respective priorities, emerging industries and priority sectors, key stakeholders and key target groups for assessment.
- · PART I also elaborates the methodology developed to rank the economic footprint of industries and sectors identified across Western Balkans using the existing data, stakeholders' evaluations and views as well as structured interviews for each of the economy. Detailed analyses of each economy are contained within this part of the document.
- · PART II provides the Methodological Framework, which sets out detailed outline for conducting the fully-fledged assessment of digitals skills needs and gaps in the priority industries and/or sectors as well as target groups identified in Part I.

The report is complemented with the proposed Questionnaires (to ease reading provided in a separate word document), containing the general guestionnaire and four tailor-made questionnaires for specific industries and/or sectors. These questionnaires together with detailed instructions are to be used in the rollout of the assessment.





1. INTRODUCTION

Digital Integration of the six regional economies and transforming their industries with the innovation are the two goals that would provide for the Western Balkans six (WB6) to build a Common Regional Market (CRM). The CRM 2021-2024 agenda¹ builds on the success achieved within the context of Regional Economic Area (REA) and aims to enable modernisation and reorganisation of the regional economies through "the integration of the Western Balkan digital economy to the EU Digital Single Market".

In this context, as well as in the context of current Covid-19 pandemic, now is the critical time to assess the needs of the local economies - their current status and potential for digitalisation, the potential of their leading industries for innovation and emerging innovative potentials, as well as the digitals skills available and/or needed in the labour market in order to facilitate these goals and prepare for the future.

Progress towards developing and strengthening the supply of digital skills varies among the Western Balkan (WB) economies. Supply of digital skills is assessed by two indicators included in the DESI report 2020²: (i)³ broader indicator that covers basic skills and usage is the share of internet users, which frequently use the internet, and (ii)⁴ narrower indicator reflecting ICT-skills is the share of individuals with basic or above basic digital skills.

Based on Eurostat data, the proportion of individuals who frequently use the internet varied from 91% to 65% across the region in the period from 2017 to 2019⁵. Interestingly, compared to the SEE-peers, the WB economies did relatively well and held shares even above those of their peers such as in Slovenia, Croatia, Romania and Bulgaria. Between 2017 and 2019, the share of frequent internet users increased in all WB economies. When it comes to the share of individuals with basic or above basic overall digital skills data analysed through DESI report is not complete and consistent, hence assessment is not always possible, but will be provided in the analysis of each economy.

2. METHODOLOGY USED FOR THE ANALYSIS

The methodology used for the analysis presented in this document combines desk research and in-depth interviews for each of the WB economies, as well as additional filtering of overall conclusions enabling verification and consistent outcome for the entire region.

1. Desk Research of Strategic Documents

The aim of the first stage of the research was to identify, collect and review the strategic documents that would provide a general overview for each of the WB economies in the area of digital skills. In this stage the research focused on identifying for each WB economy:

- Overall strategic priorities of the Government;
- Official digitalisation strategy, if in place;
- Areas in focus for economic growth;
- Areas in which digitalisation plays a critical role;
- Impacts of COVID-19 crisis on economies and strategies and/or initiatives adopted as a remedy in 2020.

In addition, a short historical overview of economic developments was found relevant for each of the WB economies to put in context current strategic priorities and better understand their relevance going forward.

As a result of reviewing and analysing the above, the objectives of the research were to provide:

- An overview of strategic priorities for each of the WB economies;
- An overview of the digitalisation so far and focus going forward;
- Analysis of the impact made by COVID-19 and the role of digitalisation in remedying the crisis;
- Identified emerging industries and those for which digitalisation is critical;
- Identified stakeholders for the identified industries:
- Identified target groups that use or are in need of specific digital skills.

2. Interviews with selected stakeholders

In the second stage, the research was complemented with one-on-one interviews with a small group of relevant stakeholders in each of the WB economies to verify findings from the stage one of the process and to gain more in-depth insight about local economic context. The interviewees were (i) public officials provided through the official communications with each economy, (ii) private sector representatives, i.e. presidents of business associations with full overview of business needs, and/or members of associations' ' boards who participate in digitalisation initiatives.

The interviews were supported through structured questions sent to interviewees in advance to instruct the scope and focus of the interviews. During the interviews the following topics were covered:

- · What is the state of digitalisation? What are the most significant initiatives in the area? What are the key issues and what skills, in particular digital skills seem to be lacking?
- What was the impact of COVID-19 crisis and what new business and/or initiatives have emerged? What was the experience of those who implemented them and what of the users?
- Verification of emerging industries and insights of their relevance, the significance of digitalisation and the need for digital skills.
- Verification of the key stakeholders and their roles.
- Verification of the target groups and their roles.

¹ Action Plan 2021-2024 (https://www.rcc.int/download/docs/Final.%2520CRM%25202021-2024%2520AP.DOCX/b881f-4de43f2753241c8bcb55a6ed8a9.docx)

² https://op.europa.eu/en/publication-detail/-/publication/baf459a2-6698-11eb-aeb5-01aa75ed71a1/language-en/format-PDF/source-192754717

³ https://ec.europa.eu/eurostat/databrowser/view/ISOC_CI_IFP_IU/default/table

⁴ https://ec.europa.eu/eurostat/databrowser/view/ISOC_CI_IN_H/default/table

⁵ Ibid.

3. Prioritisation of strategic and emerging industries

Prioritisation of strategic and emerging industries has been performed in accordance with the following principles and steps:

First step: Review of strategic documents in all WB economies in order to identify strategic and emerging industries - as a result an initial list of emerging industries has been identified.

Second step: Review of industries which stood out through the first step as strategic and emerging industries in all economies: Information and Communication Technologies (ICT), E-commerce and SMEs. Because of their horizontal importance for all sectors they were later taken into account when assessing other industries. In addition, public administration and education were recognised in all WB economies as strategic sectors.

Third step: Prioritisation of unified industry categories (sectors) was conducted for each WB economy based on the following criteria:

- Treatment of the sector in selected WB economy (based on review of strategic documents):
- (1) mainly referred as non- priority field in strategic documents;
- (2) was not referred to in strategic documents (neutral status);
- (3) identified as potential priority in one or more strategic documents;
- (4) highly prioritises in one or more strategic documents;
- (5) highly prioritises in almost all strategic documents;
- Economic relevance of the sector in selected WB economy (based on desk research):
- (1) Low GDP and labour growth within the sector in last decade around average;
- (2) Medium GDP and labour growth within the sector in last decade above average but without substantial share and growth in export;
- (3) High GDP and labour growth in the sector in last decade above average with substantial share and growth in export;
- · SME & Entrepreneurs share in the sector in selected WB economy (based on desk research):
- (1) Low the sector is dominated by corporations;
- (2) Medium the sector is split between corporations and SMEs and Entrepreneurs;
- (3) High the sector is dominated by SMEs and Entrepreneurs;
- ICT impact digital transformation potential (based on expert opinions and interviews):
- (1) Low digital transformation of the sector is limited, highly expensive or not likely during the next decade:
- (2) Medium local digital transformation of the sector is expected during the next decade the successful examples of digital transformation available globally;

- (3) High digital transformation of the sector already in progress it is possible to measure changes in WB6 markets;
- E-commerce enabling potential (based on expert opinions and interviews):
- (1) Low it is not likely that implementation of e-commerce could substantially improve business performances of the sector;
- (2) Medium implementation of e-commerce is recommended but not fundamental for improving business performance of the sector;
- (3) High implementation of e-commerce is a must in order to remain relevant in the sector;
- Impact of Digital Skills (based on expert opinions and interviews):
- (1) Low digital transformation and implementation of e-commerce will have limited impact on majority of employees in the sector;
- (2) Medium digital transformation and implementation of e-commerce will have impact on majority of employees in the sector in a way that part of their work duties will be adjusted and require certain digital skills;
- (3) High digital transformation and implementation of e-commerce will have high impact on majority of employees in the sector in a way that their work duties will be fundamentally altered while digital skills will be necessary for new duties;

Details on prioritisation of emerging industries are provided in the table "Prioritisation tables - Strategic and emerging industries", as the accompanying material for this document.

Final step: Readjusting identified industries into unified industry categories which could be used for prioritisation across WB region, in all WB economies based on the information received through the interviews.

Detailed elaboration for each economy, including the priority sectors, is given further in the document.

3. DETAILED ANALYSIS OF EACH WESTERN **BALKAN ECONOMY**

AI BANIA

General information and overview

Three basic indicators which provide a general overview of the current level of overall digital readiness for a specific economy are: level of internet usage, level of internet access in the households and level of overall digital skills. According to the official Eurostat datas, the percentage of individuals who have used internet at least once in 12 months in Albania is 65% - the data is available only for 2018. This percentage is the lowest among the West-

⁶ Eurostat, Individuals - internet use, available at https://ec.europa.eu/eurostat/databrowser/view/ISOC_CI_IFP_IU/default/table (Accessed 5 January 2021).

ern Balkan economies. Eurostat data⁷ also shows that the percentage of households with internet access in Albania was 84% in 2018, which rates as second best among the Western Balkan economies. These two mentioned indicators combined suggest that although the internet infrastructure is well placed, there is still significant room for convincing the general public, and consequently the relevant stakeholders and organisations, to make the most of the benefits that digitalisation offers to them. As for the third indicator, the level of overall digital skills, there are no available data for Albania in Eurostat databases and publications. The data published in 2020 by the Institute of Statistics (INSTAT) in Albania shows that 87.1% of individuals aged 16-74 years old use the Internet on a daily basis with 98.7% accessing the Internet through their smart phones and only 23% through laptop or PCs.⁸

Another indicator which is important for the development of digital skills is their embeddedness in the areas of education, training and overall labour market. The Balkan Barometer Analytical Report on Public Opinions 2020 finds growing awareness of digitalisation's potential by region's residents. While still relatively modest, the number of respondents pursuing training in information and communications technologies has grown steadily. ⁹Balkan Barometer Analytical Report on Public Opinions 2020 finds that 14% of respondents in Albania use the internet for education. However, this data refers to 2019. With the COVID-19 pandemic and the shift towards online classes, the use of internet for education has increased. Most usual topics of practice in information technology are computer use, software or applications, and learning about social media or data analysis. The most frequent learning method is online and self-study, with less training provided in the workplace. The RCC Balkan Barometer Business Opinion Report 2020 points out that employment and education are areas whose importance will grow over the next period. The report highlights that almost 80% of managers in the region stresses that digital skills are essential for conducting their businesses.¹⁰ The lack of digital skills negatively affects both the demand and supply sides of digital products, and digital skills need to be better integrated into the education system. Digitalisation and development of digital skills can contribute to tackling high unemployment, especially in rural areas. They could create positive spill-over effects on other sectors of economy, such as tourism, and facilitate exports." In addition, NEET (not in employment, education, or training) rate peaks at 37.7% for the age group 25-29, pointing at a very challenging labour market transition for young people. There is high structural unemployment, with two-thirds of unemployed being long-term unemployed, and skills mismatches.¹² Despite investments in Vocational Education and Training (VET), the system remains insufficient to address the skills mismatch. Lifelong learning and skills development outside the formal education system are fragile and inadequate, especially outside urban areas.13

Broader ecosystems which could be considered as drivers of digitalisation development in any economy are the SME and start-up ecosystems. Developing a dynamic and competitive SME sector has become even more of a priority for Albania due to the positive developments towards the EU accession. However, several key components of an SME-friendly business environment are missing, such as fostering entrepreneurship in the school curriculum, setting up regulatory impact assessment procedures, developing alternative financing sources besides traditional bank lending, and setting up fast-track and specific bankruptcy procedures for SMEs.14

As far as start-ups are concerned, a recent study¹⁵ on the start-up ecosystem in Albania points that innovative start-ups' role has steadily gained importance as a driving force for economic and social development towards a knowledge-based society in Albania. According to this study, the number of start-ups operating in Albania is said to be 257 but estimates reach 550+ potential start-ups. 18% are in IT/software development, 14% in education, and 10% in e-commerce. The biggest Albanian start-up hub is Tirana. Lack of financing mechanisms is a major concern for the development of start-up ecosystem. Referring to the Global Entrepreneurship Index for 2018, Albania was 83 out of 137 analysed economies.16 The Start-upBlink Global Report 2020 ranks Albania 72nd, an improvement of 13 places compared to the previous year, estimating that Albania is one of the economies with the best growth in the ranking of new enterprise ecosystems for 2019.¹⁷ Moreover, the Start-upBlink notes that the ecosystem of new enterprises in Albania is still in its initial steps of development but has great potentials. This is especially true in the field of digital entrepreneurship as the Albanian economy has a young population, with young people who know several foreign languages and who, more and more, aspire to self-employment. In addition, the demand for start-up capital to set up ICT businesses is relatively low compared to EU member states. The report praises the initiatives taken by the government and development partners such as initiating the process of drafting the law on start-ups and the National Programme for New Enterprises and Innovation, which are being prepared by the Albanian government in cooperation with international partners, such as the European Union, German government (through GiZ) and Swiss government. The report also praises the active participation of Albanian youth in the hackathon organised inside and outside the economy to respond with innovative ideas to the crisis caused by COVID-19.

Strategic documents overview

The Government of Albania aims to encourage private sector investment to help meet its development goals, particularly by accelerating private sector growth and creating new

⁷ Eurostat, Households - level of internet access https://ec.europa.eu/eurostat/databrowser/view/ISOC_CI_IN_H/default/ table (Accessed 5 January 2021).

⁸ INSTAT, Information and Communication Technology Usage Survey, 2020, available at http://www.instat.gov. al/media/6435/anketa-mbi-p%C3%ABrdorimin-e-teknologjis%C3%AB-s%C3%AB-informacionit-dhe-komunikimit-tik-n%C3%AB-familje-dhe-nga-individ%C3%ABt-2018-2019.pdf (Accessed 5 January 2021).

⁹ RCC Balkan Barometer, Public Opinion, Analytical Report, 2020, available at https://www.rcc.int/download/ docs/2020-06-Balkan-Barometer-Public-Opinion_final.pdf/bf27f9fc10de8a02df9db2b60596f0cd.pdf (Accessed 5 January 2021).

¹⁰ RCC Balkan Barometer, Business Opinion, Analytical Report, 2020, available at https://www.rcc.int/download/docs/ BB2020_Business.pdf/c9831b5b9c198991f8da4efcf20bf13a.pdf (Accessed 5 January 2021).

¹¹ European Commission, 2020, "Economic Reform Programme Albania", available at https://ec.europa.eu/neighbourhood-enlargement/sites/near/files/albania_2019-2021_erp.pdf (Accessed 15 November 2020).

¹² ibid

¹³ ibid

¹⁴ European Commission, 2019, "SBA Fact Sheet Albania", available at https://ec.europa.eu/neighbourhood-enlargement/ sites/near/files/sba-fs-2019_albania.pdf (Accessed 15 November 2020). 15 GertiBoshnjaku, Erka Caro, Start-ups in Albania, a baseline report conducted in the framework of "EU for Innovation" Project. March 2020

¹⁶ Global Entrepreneurship Index for 2018, available at https://thegedi.org/global-entrepreneurship-and-development-index/ (Accessed 15 November 2020).

¹⁷ StartupBlink, Startup Ecosystem Ranking 2020, available at https://drive.google.com/file/d/1QigrAt5KBRMVhlcbKkbxyYZuifahrcMB/view (Accessed 15 February 2021).

iobs. This vision is outlined in the Business and Investment Development Strategy (BIDS) 2014-2020¹⁸ and the National Strategy for Development and Integration (NSDI) 2015-2020¹⁹. Accordingly, Government of Albania strives to design and implement a reform agenda to promote domestic and foreign investment and maximise benefits for Albania's citizens.

According to European Commission Annual Report for Albania 2020²⁰, a monitoring report, finalised in October 2020, identifies the challenges to progress in implementing and monitoring the BIDS. Work to draft a new BIDS 2020-2025, covering SMEs skills development, innovation, sustainable growth, and conditions for attracting foreign investment, started in February 2020. The new BIDS will also incorporate the strategy on development of nonfood industry.

The efforts of the Government over recent years have been focused mainly on new employment generation activities. The National Employment and Skills Strategy (NESS) 2014-2020²¹ put knowledge and skills at the heart of the economic model and is expected to trigger inclusive long-term growth. Although NESS sought out to improve the relevance and the quality of skills acquired in the education system, it does not address digital skills in particular. The Mid-Term Review (MTR) provides a large amount of information showing that NESS 2014-2020 and its Action Plan are to a large extent an exhaustive and ambitious programme supporting the overall goal of the Strategy that is to promote quality jobs and skills opportunities for all Albanian women and men throughout the lifecycle, and that is also in line with the strategic objectives of advanced economies.²² Its policy objectives remain highly relevant, but require more time to be achieved and thus, the Government approved in 2019 the National Employment and Skills Strategy 2019-2022 and its action plan.²³ The four policy objectives of the new strategy are: promotion of opportunities for dignified work through productive labour market policies; providing guality vocational education and training for young people and adults; promoting social inclusion and territorial cohesion and strengthening labour market governance and qualification system.²⁴ There is no specific focus on digital skills in the new strategy.

The cross-cutting strategy Digital Agenda for Albania 2015-2020¹³ points to the integration of information and communication technologies (ICT-s) in contemporary teaching

and learning, where all actors such as teachers, parents, students, policymakers, and service providers play specific roles in creating e-education spaces. However, frameworks for digital skills and competencies and Information Technology (IT) qualifications and curricula at all Albanian gualification framework levels have not been defined yet. In March 2020, the Digital Agenda for Albania was revised again, but there is no digital skills strategy in place in this economy. The National Plan for Sustainable Development of Digital Infrastructure, Broadband 2020-2025²⁶ was approved in June 2020. The Plan aims to develop the broadband infrastructure for a gigabit society, and it emphasises the development of digital skills to increase the demand and benefits of using broadband infrastructure and all services and application developments, including IoT and the use of Artificial Intelligence (AI).

The Evaluation of Pre-University Education Strategy 2014-2020²⁷ highlights that the utilisation of ICT is at low levels in pre-university system within the new curriculum model. The Government of Albania is in the process of drafting a new strategy for pre-university education and incorporation of digital skills must be a priority. The current national pre-university curriculum framework identifies digital competences as key competences to be developed both in the general and VET programmes. Digital competence comprises digital content creation and the use of Internet safety and problem-solving with IT. This document recommends strategically investing in ICT services in pre-university system, strengthening ICT skills for teachers and principals regarding the use of technology in teaching and learning effectively, and designing and introducing blended learning programmes. The COVID-19 pandemic impacted teaching and learning in the entire education system in Albania and demonstrated the high relevance of digital skills development in education sector both for teachers and learners. Improved digitalisation processes of education, including teaching and learning, are needed in terms of policy, but also pedagogical methodology, resources, infrastructures and skills.

The National Strategy for Science, Technology, and Innovation (NSSTI) 2017-2022²⁰ is implemented by two agencies, the National Agency for Scientific Research and Innovation (NASRI) and the Albanian Investment Development Agency (AIDA). All of the measures listed in NSSTI are directly linked to the smart specialisation process. NSSTI intends to maximise research (raise funds, quality, cooperation with businesses and diaspora) from 0.2% of GDP during 2009-15 to at least 0.6% (EU28 average: 2%, target EU in 2020: 3%) by 2022, according to EU Innovation Gap Analysis²⁹. In the Global Competitiveness Index 2019³⁰, Albania ranks particularly low for innovation capability (110th of 141) and R&D (126th).

¹⁸ Albania, Council of Ministers, Business Development and Investment Strategy and action plan for the period 2014-2020. available at https://administrata.al/Documents/strategija%20doc/5.Strategija%20e%20Zhvillimit%20të%20Biznesit%20 dhe%20Investimeve%202014%20-%202020.pdf (Accessed 11 February 2021).

¹⁹ Albania, Council of Ministers, National Strategy for Development and Integration 2014-2020, available at http://dap.gov. al/publikime/dokumenta-strategjik/278-strategjia-kombetare-per-zhvillim-dhe-integrim (Accessed 11 February 2021).

²⁰ European Commission, Albania Annual Report 2020, available at https://ec.europa.eu/neighbourhood-enlargement/ sites/near/files/albania_report_2020.pdf (Accessed 11 February 2021).

²¹ Albania, Ministry of Social Welfare and Youth, 2016, National Employment and Skills Strategy, available at https://financa.gov.al/wp-content/uploads/2018/09/NESS-ENG-8-1-15_final-version.pdf (Accessed 11 February 2021).

²² UNDP, 2018, Midterm Review of the National Employment and Skills Strategy, available at https://www.al.undp.org/ content/albania/en/home/library/crisis_prevention_and_recovery/mid-term-review-of-the-employment-and-skills-strategy-2014-2020.html (Accessed 11 February 2021).

²³ National Strategy for Employment and Skill 2019-2022, available at https://financa.gov.al/wp-content/uploads/2020/10/ Publikim AL Strategija-Komb%C3%ABtare-p%C3%ABr-Pun%C3%ABsim-dhe-Aft%C3%ABsi-2019-2022.pdf (Accessed 11 February 2021).

²⁴ ibid.

²⁵ National Agency for Information Society, Digital Agenda Strategy 2015 - 2020, available at https://akshi.gov.al/wp-content/uploads/2018/03/Digital_Agenda_Strategy_2015_-_2020.pdf (Accessed 11 February 2021).

²⁶ Ministry of Infrastructure and Energy, National Plan for Sustainable Development of Digital Infrastructure Broadband 2020-2025, available at https://www.infrastruktura.gov.al/wp-content/uploads/2020/07/National-Plan-BBand-EN.pdf (Accessed 11 February 2021).

²⁷ UNICEF, 2019, Evaluation of the Pre-University Education Strategy 2014-2020, available at https://www.unicef.org/albania/media/2036/file/Strategy%20of%20education%20apprasal_Al.pdf (Accessed 11 February 2021).

²⁸ Albania, Council of Ministers, National Strategy for Science, Technology and Innovation, 2017-2022, available at https:// administrata.al/Documents/strategjia%20doc/24.Strategjia%20Kombëtare%20për%20Shkencën%2C%20Teknologjinë%20 dhe%20Inovacionin%202017%20-%202022.pdf (Accessed 11 February 2021).

²⁹ EU for Innovation, 2019, Gap Analysis in the Innovation Ecosystem in Albania, available at http://euforinnovation.al/ wp-content/uploads/2019/12/Gap-Analysis_E-Publication.pdf (Accessed 11 February 2021).

³⁰ World Economic Forum, 2019, The Global Competitiveness Report, available at http://www3.weforum.org/docs/WEF_ TheGlobalCompetitivenessReport2019.pdf (Accessed 11 February 2021).

The Business and Investment Development Strategy (BIDS) 2014-2020³¹ establishes a framework for creating partnerships between Government of Albania and companies on technology improvements, innovation, and human capital development. As such, the Action Plan 2017-2021 of the BIDS entails developing a virtual innovation support network that helps entrepreneurship. However, the European Commission Annual Report for Albania 2020 finds that implementation of BIDS has progressed slowly, and reforms have slowed down in the past three years in the business sector. In terms of Albania's capacity to cope with competitive pressure and market forces within the European Union (EU), its competitiveness is hindered by a lack of entrepreneurial and technological know-how, a significant skills gap, weak institutions and low levels of investment and infrastructure quality.

Albania, as other WB economies, pledged to increase its support for research, innovation, education, training and culture at the Ministerial Meeting of the Western Balkan Platforms on Education and Training and Research and Innovation on 2 December 2 2020. At this meeting, European Union presented 'Western Balkans Agenda on Innovation, Research, Education, Culture, Youth and Sport'³², a comprehensive, long-term cooperation strategy of the European Union and the Western Balkans. It seeks, among other objectives, to transform the national research and innovation ecosystems, enhance the quality of education and training; boost human capital development; reduce the gender and digital divide and improve mobility and connectivity.

The Economic Reform Programme (ERP) 2020-2022³³, includes 20 structural reforms. The new reform measures encapsulate some of the priorities of the current government. Priority area IV refers to research, development and innovation and the digital economy and it includes two measures that relate to digital skills:

- Reform measure 11: Improve institutional capacity of the research and innovation system
- Reform measure 12: Development of the broadband infrastructure for digital economy.

Priority area on Education and Skills Reform is highly relevant for digital skills, although it does not directly mention digital skills. It includes four measures:

- Reform measure 14: Finalisation of the pre-university curricular reform, training and hiring of teachers
- Reform measure 15: Inclusive education
- Reform measure 16: Modernisation of the early childhood education system financing
- Reform measure 17: Improve the quality and coverage of VET while ensuring linkages with the labour market.

It is unclear why the clear reference and focus to digital skills has been removed from ERP 2020-2022, as the reform measure to expand digital skills to schools was part of the ERP 2019-2021³⁴.

Strategic / emerging industries overview

Based on the analysis of the available strategic documents, as well as the available body of data and information from different statistical databases and studies, the following strategic and emerging industries and sectors have been identified in Albania:

- Information and communication technology: Software development and e-commerce
- Tourism, accommodation and related hospitality services
- Telephone and communication
- Marketing
- Financial services and banking
- Fashion: Clothing and footwear industry
- Bio and organic food processing industry
- Fishery
- Vineyard
- Paper production industry
- Hydropower
- Oil and gas
- Recycling plants
- Transportation (air, railway, road)

Using the framework developed for this study for readjusting identified industries into unified industry categories of industries and sectors across the Western Balkan region, as well as supplementing the desk review findings with inputs received through interviews with relevant stakeholders in the economy, the following prioritisation table has been developed for Albania:

Strategic / emerging industry or sector	Total score	Priority
Tourism, accommodation and related services	20 points - 100%	1
Agriculture, food (organic) and beverage	18 points - 90%	2
Creative industries	17 points - 85%	3
Telecommunications*	16 points - 80%	4
Banking and finance*	14 points - 70%	5
Energy	14 points - 70%	6
Transport – auto, railway, aviation	13 points - 65%	7
Construction	13 points - 65%	8

³⁴ European Commission, 2019, Economic Reform Programme Albania 2019-2021, available at https://ec.europa.eu/neighbourhood-enlargement/sites/near/files/albania_2019-2021_erp.pdf (Accessed 11 February 2021).

³¹ Albania, Council of Ministers, Business Development and Investment Strategy and action plan for the period 2014 - 2020, available at https://administrata.al/Documents/strategjia%20doc/5.Strategjia%20e%20Zhvillimit%20të%20Biznesit%20 dhe%20Investimeve%202014%20-%202020.pdf (Accessed 11 February 2021).

³² European Commission, 2020, Towards a Western Balkans Agenda on Research, Innovation, Education, Culture, Youth and Sports, available at https://ec.europa.eu/info/sites/info/files/research_and_innovation/strategy_on_research_and_innov vation/documents/ec_rtd_western-Balkan-agenda-factsheet.pdf (Accessed 11 February 2021).

³³ Albania, Economic Reform Programme 2020-2022, available at https://new.financa.gov.al/wp-content/uploads/2020/03/ Economic-Reform-Programme-2020-2022.pdf (Accessed 11 February 2021).

DIGITAL SKILLS NEEDS AND GAPS IN THE WESTERN BALKANS - SCOPE AND OBJECTIVES FOR A FULLY-FLEDGED ASSESSMENT

Strategic / emerging industry or sector	Total score	Priority		
Manufacturing and processing	12 points - 60%	9		
Healthcare	10 points - 50%	10		
Heavy industry	10 points - 50%	11		
Electrical equipment	10 points - 50%	12		
INDUSTRIES-ENABLERS	Comment			
ICT – software development and outsourcing	Enabler and accelerator f industries	or digitalisation of other		
E-commerce	Enabler and accelerator f industries	Enabler and accelerator for digitalisation of other industries		
SME, Start-ups, Entrepreneurship, Innovation	Enabler and accelerator for digitalisation of other industries			
OUTLIER SECTORS/Target Group	Comment			
Public administration, e-Government	Strategic sector for accelerating digitalisation on a nation-wide scale			
Education	Strategic sector for acce a nation-wide scale	Strategic sector for accelerating digitalisation on a nation-wide scale		

*Due to its high level of digital maturity it is seen more as an industry supporting digitalisation development

Key stakeholders overview

Based on the analysis of the available strategic documents, as well as the identified strategic and emerging industries and sectors, the following key stakeholders have been identified in Albania:

Institution/organi- sation	Strategic/emerg- ing industry link	Role of stakeholder	Supply/de- mand side	Potential influence
Ministry of Infrastructure and Energy	Energy, transporta- tion, ICT, construc- tion, telecommuni- cation	Policy maker for key industries/ strategy development at national level, action plan and policy docu- ments	Both	High
Ministry of Edu- cation, Youth, and Sports	ICT, creative indus- tries,	Policy maker for education and youth and skills development as cross-sectorial with Ministry of Finance and Economy / strategy development at national level, action plan and policy documents	Both	High
Ministry of Finance and Economy	ICT, Banking and finance,	Policy maker for key industries, employment and skills develop- ment and cross-sectorial with Ministry of Education, Sports and Youth/strategy development at na- tional level, action plan and policy documents	Both	High
National Agency for Research and Innovation	All	Research funding agency / ca- pacity building / networking / EU projects	Both	Medium
National Infor- mation Society Agency	ICT	Software development for e-ser- vices for government bodies	Both	Medium

Institution/organi- sation	Strategic/emerg- ing industry link	Role of stakeholder	Supply/de- mand side	Potential influence
National Agency for Electronic Communication	Telecommunica- tion and ICT	Regulatory body, public agency	Both	Medium
National Agency for Vocational, Ed- ucation, Training and Qualifications	All	Policy implementer for VET, skills development	Both	Medium
National Agency for Employment and Skills	All	Policy implementer for VET, skills development, employment oppor- tunities	Both	High
Chamber of Com- merce of Tirana	All	Business organisation	Demand	Medium
American Cham- ber of Commerce	All	Business organisation	Demand	Medium
Italian Chamber of Commerce	All	Business organisation	Demand	Medium
Business Albania	All	Business organisation	Demand	Medium
Union of Chamber of Commerces of Albania	All	Business organisation	Demand	Medium
Women in Busi- ness Association	All	Business organisation	Demand	Medium
GIZ(EU for Innova- tion, Proceed)	ICT and related domains	Skills development, funding and networking	Supply	High
Protik	ICT and related domains	Skills development, funding and networking	Supply	High
TUMO	ICT and related domains	Skills development, funding and networking	Supply	High
ICTLabs	ICT and related domains	Skills development, funding and networking	Supply	High
SwissContact	VET / entrepre- neurship	Skills development, funding and networking	Supply	High
RISI Albania	ICT and Tourism	Skills development, funding and networking	Supply	High
Albanian IT Asso- ciation	ICT and related domains	Skills development, funding and networking	Supply	High
HEIs	All	Skills development / academia	Supply	High
CSOs and National Civil Society Re- source Centre	All	Intermediary between market and academia and policy makers	Both	Medium
Start-ups support- ing: Open Labs, Officina, Dutch Hub, InnoSpace, Start-upGrid, Busi- nessMag, Creative Hub Albania, etc.	ICT and related domains	Skills development, funding and networking	Supply	High
AIDA	ALL	Investment, FDI	Both	High

DIGITAL SKILLS NEEDS AND GAPS IN THE WESTERN BALKANS - SCOPE AND **OBJECTIVES FOR A FULLY-FLEDGED ASSESSMENT**

Institution/organi- sation	Strategic/emerg- ing industry link	Role of stakeholder	Supply/de- mand side	Potential influence
Yunus Social Business Haplde Combinator	ICT and related domains	Skills development, funding and networking	Supply	High
UK-Albania Tech Hub	ICT and related domains	Skills development, funding and networking	Supply	High
Techspace.al, publicly funded in- cubator managed by National Agen- cy for Information Society	ICT and related domains	Incubator, skills development, funding and networking	Both	High
E-commerce start ups	ICT and related domains	Business	Supply	High
VET providers	ALL	Education	Supply	High

Key target groups overview

Based on the analysis of the available strategic documents, the identified strategic and emerging industries and sectors, as well as the identified key stakeholders, the following key target groups have emerged as the ones to be assessed in Albania:

- · Human resource experts / managers from the identified strategic and emerging industries and sectors.
- Domain experts from the identified strategic and emerging industries and sectors;
- Employees, owners and executives in the SMEs operating within the identified strategic and emerging industries and sectors.
- Public administration employees (special attention may be given to employees dealing with e-government, e-services and healthcare).
- Founders and employees of start-ups from the identified strategic and emerging industries and sectors (especially the ones not dealing with technology as a priority).
- Women (capable of work according to official methodologies), especially within the identified strategic and emerging industries and sectors.
- Consumers.

Key takeaways and findings

- · Limited specific focus on digital skills in policy framework: Economic Reform Programme 2020-2022 has no reform measure on digital skills.
- Currently, no national strategy on digital skills.
- Very limited national coordination on digital skills.
- Increasing awareness of the importance of digital skills, particularly in light of COVID-19 induced reality.

- Limited efforts for women inclusion in digital skills initiatives.
- · Multiple and cross-sectoral strategies and policy documents, but the problem with implementation, financing, monitoring, and evaluation.
- A window of opportunity to foster digital skills agenda is presented in 2021 given that all key strategies end in 2020 or 2021.
- · Increased focus on skills, employment, and entrepreneurship, particularly VET.
- Limited funding available, mostly donor-supported projects.
- Emerging and growing start-ups ecosystem.
- Diminishing of the young workforce due to migration outside Albania.
- Digital divide and marginalised communities, rural youth and women in remote areas remain a concern particularly in light of COVID-19 impact.

BOSNIA AND HERZEGOVINA

General information and overview

Three basic indicators which provide a general overview of the current level of overall digital readiness for a specific economy are: level of internet usage, level of internet access in the households and level of overall digital skills. According to official Eurostat data³⁵, the percentage of individuals who have used internet at least once in 12 months in Bosnia and Herzegovina was 71% in 2019, marginally decreasing from 72% in 2018. This percentage is the second lowest among the Western Balkan economies. Eurostat data³⁶ also shows that the percentage of households with internet access in Bosnia and Herzegovina was 72% in 2019 which rates the lowest among the Western Balkan economies. These two mentioned indicators combined suggest that there is considerable room for additional actions in the area of developing digitalisation in Bosnia and Herzegovina.

According to official Eurostat data³⁷, the level of digital skills for individuals in Bosnia and Herzegovina is low compared to other Western Balkan economies and the European Union member states. Data within this area is relatively poor and it can be found only for the year 2019. Looking at the percentage of individuals with basic or above basic digital skills in 2019, Bosnia and Herzegovina ranked the lowest among the Western Balkan economies - there were 24% of individuals within this category. Comparatively, the EU average was 57%. While the percentage of the ones with basic digital skills is at the same level as for other Western Balkan economies (16%), the percentage of individuals with above basic digital skills is where the biggest gap is - only 8% of individuals in Bosnia and Herzegovina belong to this category. Individuals classified as having low digital skills account for 46%, compared to the EU average of 29%. What also stands out and is a significant gap for Bosnia and Herzegovina is the percentage of individuals who have above basic software skills. Only 12% of individuals in Bosnia and Herzegovina have these advanced skills, which is by far the lowest percentage in the Western Balkans. Comparatively, the EU level was at 39%.

³⁵ https://ec.europa.eu/eurostat/databrowser/view/ISOC_CI_IFP_IU/default/table

³⁶ https://ec.europa.eu/eurostat/databrowser/view/ISOC_CI_IN_H/default/table

³⁷ https://ec.europa.eu/eurostat/databrowser/view/ISOC_SK_DSKL_I_custom_355577/default/table

Another indicator which is important to the development of digital skills is their embeddedness in the areas of education, training and overall labour market. Balkan Barometer Analytical Report on Public Opinions 2020 finds growing awareness of digitalisation's potential by region's residents. While still relatively modest, the number of respondents pursuing training in information and communications technologies has grown steadily.³⁸ In Bosnia and Herzegovina, 29% use the internet for education. Most usual topics of practice in information technology are computer use, software or applications, and learning about social media or data analysis. The most frequent learning method is free online training and training provided in the workplace. The RCC Balkan Barometer Business Opinion Report 2020 points out that employment and education are areas whose importance will grow over the next period. The report highlights that for 48% of companies from Bosnia and Herzegovina digital skills are very important, while 38% of companies state that digital skills are somewhat important. The sum of these percentages is the highest among the Western Balkan economies.³⁹

Broader ecosystems which could be considered as drivers of digitalisation development in any economy are the SME and start-up ecosystems. In 2016⁴⁰, SMEs in Bosnia and Herzegovina generated 66.3 % of total value added and 71.9 % of employment in the 'non-financial business economy'. In comparison, EU SMEs played a smaller role in the EU 'non-financial business economy'. SMEs in Bosnia and Herzegovina employed more people (5.4) than was average for EU SMEs, which employed 3.9, stressing the importance of the sector for the economy of Bosnia and Herzegovina. According to the same report, in 2015-2016 the value added of SMEs in the 'non-financial business economy' of Bosnia and Herzegovina grew by 7.1 %, while SME employment increased by 5.3 %.

In recent years⁴¹, young software developers have begun establishing their own start-ups, upgrading the digitalisation process in Bosnia and Herzegovina, and are now working side by side with large outsourced multinational companies. This has led to a tremendous growth in the ICT sector. The number of ICT companies and start-ups in Bosnia and Herzegovina is growing rapidly, and according to BIT Alliance estimates (an umbrella association for the software development industry) around 1,400 companies and about 2,500 to 3,500 programmers are now working in information- technology, communications, and computer programming.

Strategic documents overview

Strategic documents on the aggregate level of Bosnia and Herzegovina are relatively poor and focused on financial-monetary and internal affairs areas. For example, there are several mid-term Strategies for managing the debt of Bosnia and Herzegovina, which are adopted every year.

Ministry of Communication and Transport, in which jurisdiction is the topic of communication and informatisation, currently has no strategic documents created and offered.

- 40 https://ec.europa.eu/neighbourhood-enlargement/sites/near/files/sba-fs-2019_bosniaandherzegovina.pdf
- 41 https://www2.deloitte.com/content/dam/Deloitte/ba/Documents/about-deloitte/ba_sbf-investing-guide.pdf

Despite these scarce efforts, there are two initiatives on the level of the entire Bosnia and Herzegovina. Hence, the Joint Socio-Economic Reforms for the period 2019-2022,⁴² in which one of the measures is closely connected with the topic of digitalisation and the Information Society Development Policy of Bosnia and Herzegovina for the period 2017-2021⁴³.

The Joint Socio-Economic Reforms document includes a measure titled "Policies that provide opportunities to youth, women and other vulnerable groups". This measure aims at ensuring incentives and special financing programmes for youth entrepreneurship, focusing on high-potential sectors – tourism, services, IT and creative industries. **Special attention is given to the improvement of digital ecosystem and incentivising digital transformation of the entire economy**, therefore making a clear link between the mentioned measure and digitalisation. One of the most important actions to be taken here is improving IT education, starting with elementary school level. **Besides that, digital transformation of all levels of authorities (public sector) will be undertaken through more frequent usage of e-government and e-services. Lastly, both entities pledge to start with the reforms of the education systems in order to make it more compatible and adjusted to the needs of the labour market**, especially in terms of digitalisation.

The Information Society Development Policy of Bosnia and Herzegovina outlines concepts, vision and the main goals and tasks for developing the information society in the entire economy. It sets out bold proposals and goals, basing the development of society on ICT and its influence. **The policy encompasses two pillars that deal specifically with strength-ening the ICT industry, as well as digital literacy of population** – pillars V and VI.⁴⁴ Other pillars also have indirect connections with application of digitalisation and digital skills, such as pillar VII. Article 5.4 directly lists all stakeholders and their roles in implementing this Policy further.

Other relevant documents on entity levels include Development Strategy of the Federation of Bosnia and Herzegovina (working version)⁴⁵ which has four strategic goals, first being the accelerated economic growth. Within this strategic goal, **one of the priorities is to increase the digitalisation of the economy, which relies heavily on digital transformation and improvement of digital literacy**. Another priority within this strategic goal, supporting the development of the private sector, sets out three sectors as important ones – creative sector, tourism sector and entrepreneurship sector. **Strategic goal related to the public sector refers to the priority of implementing digital transformation of public administration.**

Republika Srpska has two relevant strategic documents that need to be taken into account. The first is Strategy for Scientific and Technological Development of RS 2017-2021 – Knowledge for Growth⁴⁶. The most relevant part of this strategy is related to smart specialisation, which defines specific industries/sectors to be focused on in the long-term. These include ICT, development of energy sector, production of food and creative industry.

44 http://www.sluzbenilist.ba/page/akt/LhPPM81UcxE=

45 http://fzzpr.gov.ba/download/doc/Strategija+razvoja+FBiH+2021_2027_14_07_2020.pdf/801b0f76fbfad9a0fa1a-82f19439ea94.pdf

46 http://www.vladars.net/sr-SP-Cyrl/Vlada/Ministarstva/mnk/Documents/PRIJEDLOG%20-%20%20strategije%20naucnog%20i%20tehnoloskog%20razvoja%20RS%202017-2021.docx

³⁸ RCC Balkan Barometer, Public Opinion, Analytical Report, 2020 (https://www.rcc.int/download/docs/2020-06-Balkan-Barometer-Public-Opinion_final.pdf/bf27f9fc10de8a02df9db2b60596f0cd.pdf)

³⁹ RCC Balkan Barometer, Business Opinion, Analytical Report, 2020 (https://www.rcc.int/download/docs/BB2020_Business.pdf/c9831b5b9c198991f8da4efcf20bf13a.pdf)

⁴² http://www.fbihvlada.gov.ba/file/zbhs-converted(1).pdf

⁴³ http://www.sluzbenilist.ba/page/akt/LhPPM81UcxE=

The second relevant strategic document for Republika Srpska is the e-Government Development Strategy 2019-2022⁴⁷, clearly setting out every important aspect within this area.

Strategic / emerging industries overview

Based on the analysis of the available strategic documents, as well as the available body of data and information from different statistical databases and studies, the following strategic and emerging industries and sectors have been identified in Bosnia and Herzegovina:

- Tourism
- Services
- ICT industry
- Product focused ICT
- Software development
- Creative industries
- Advertising
- Architecture
- Books/magazines publishing
- Video games and movies
- Music
- Performing arts
- Radio
- ♦ TV
- Visual arts
- Design (especially industrial)
- Culture
- Food production
- Healthy/organic food
- Autochthonous organic food with geographic origin
- Energy sector (especially renewable energy)
- Public administration / E-government / E-services
- Education
- Elementary ICT education
- High-school education compatible with the needs of labour market

47 https://www.vladars.net/sr-SP-Cyrl/Vlada/Ministarstva/mnk/Documents/Strategija%20e%20uprave%20pdf.pdf

- Student education compatible with the needs of labour market
- SME sector (especially on the principles of green economy and ecologisation)
- Entrepreneurship/start-up sector
- Healthcare

Using the framework developed for this study for readjusting identified industries into unified industry categories of industries and sectors across the Western Balkan region, as well as supplementing the desk review findings with inputs received through interviews with relevant stakeholders in the economy, the following prioritisation table has been developed for Bosnia and Herzegovina:

Strategic / emerging industry or sector
Agriculture, food and beverage (organic food produc- tion, standard food production, fishery, wine production, agriculture)
Tourism, accommodation and related services
Creative industries
Energy
Telecommunications*
Manufacturing and processing
Healthcare
Banking and finance*
Transport – auto, railway, aviation
Heavy industry
Construction
Electrical equipment
INDUSTRIES-ENABLERS
ICT - software development and outsourcing
E-commerce
SME, Start-ups, Entrepreneurship, Innovation
OUTLIER SECTORS/Target Group
Public administration, e-Government

Education

*Due to its high level of digital maturity it is seen more as an industry supporting digitalisation development

Key stakeholders overview

Based on the analysis of the available strategic documents, as well as the identified strategic and emerging industries and sectors, the following key stakeholders have been identified in Bosnia and Herzegovina:

Total score	Priority			
18 points - 90%	1			
18 points - 90%	2			
17 points - 85%	3			
13 points - 65%	4			
13 points - 65%	5			
13 points - 65%	6			
12 points - 60%	7			
12 points - 60%	8			
11 points - 55%	9			
8 points - 40%	10			
8 points - 40%	11			
7 points - 35%	12			
Comment				
Enabler and accelerator for digitalisation of other industries				
Enabler and accelerator for digitalisation of other industries				
Enabler and accelerator for digitalisation of other industries				
Comment				
Strategic sector for accelerating digitalisation on a nation-wide scale				
Strategic sector for accelerating digitalisation on a nation-wide scale				

Institution/organi- sation			Supply/de- mand side	Potential influence	
Council of Minis- ters of Bosnia and Herzegovina	All	Body of executive authority of Bosnia and Herzegovina	Both	Medium	
Ministry of Communication and Transport of Bosnia and Herze- govina	ICT	Preparation and development of strategic and planning documents in the field of IT	Supply	High	
Ministry of Civil Affairs of Bosnia and Herzegovina	Education, e-gov- ernment	Planning and definition of inter- national strategy in the fields of science and education	Supply	Medium	
Agency for Pre- school, Elemen- tary-school and Middle-school Ed- ucation (APOSO)	Education	Establishing standards of knowl- edge and developing curricula	Supply	High	
Agency for Devel- opment of Higher Education and Quality Assurance (AVO)	Education	All relevant tasks related to higher education and quality assurance	Supply	High	
Ministry of Scientific and Technological Development, Higher Education and Information Society of Repub- lika Srpska	Education, ICT	Administrative and other profes- sional tasks related to scientific and technological development, improvement of higher education and development of information society as well as creation and monitoring of strategies in men- tioned areas	Supply	High	
Formal education institutions	Education	Providing education in the fields of ICT, digitalisation, business, econ- omy, and technology to different target groups	Supply	High	
Non-formal educa- tion institutions	Education, ICT, creative industries	Providing non-formal education in the fields of ICT, digitalisation, business, innovation, and technolo- gy to different target groups	Supply	High	
BIT Alliance	ICT, creative industries	Dedicated to resolving the lack of highly skilled employees and poorly developed IT infrastructure, accompanied with the lack of development incentives	Both	High	
ALDI	SMEs, start-ups, manufacturing and processing, ICT	Focused on economic, social and political development in a way to take advantage of digital technolo- gies for greater citizen involvement in social and economic life	Supply	Medium	

Institution/organi- sation	Strategic/emerg- ing industry link	Role of stakeholder	Supply/de- mand side	Potential influence
Chamber of Econ- omy of the Federa- tion of Bosnia and Herzegovina	Tourism, man- ufacturing and processing, heavy industry, SME, entrepreneurship, agriculture, energy, education	Improving business and economy environment, improving entrepre- neurship	Demand	Medium
Chamber of Commerce of the Republika Srpska (Centre for Digital Transformation)	Tourism, man- ufacturing and processing, heavy industry, SME, entrepreneurship, agriculture, energy, education	Improving business and economy environment, improving entrepre- neurship	Demand	Medium
Foreign Investors Council	ICT, education, energy	Improving business and economy environment	Demand	Low

Key target groups overview

Based on the analysis of the available strategic documents, the identified strategic and emerging industries and sectors, as well as the identified key stakeholders, the following key target groups have emerged as the ones to be assessed in Bosnia and Herzegovina:

- · HR experts / managers from the identified strategic and emerging industries and sectors;
- Domain experts from the identified strategic and emerging industries and sectors;
- Employees, owners and executives in the SMEs operating within the identified strategic and emerging industries and sectors;
- · In case education is a sector to be assessed the target group will include: Teachers and professors (elementary schools, high-schools and higher education institutions); Youth - elementary schools pupils, high-school pupils and students;
- Public administration employees (special attention may be given to employees dealing with e-government, e-services and healthcare);
- · Founders and employees of start-ups from the identified strategic and emerging industries and sectors (especially the ones not dealing with technology as a priority);
- Women (capable of work according to official methodologies), especially within the identified strategic and emerging industries and sectors;
- Vulnerable groups (minorities and people with disabilities).

Key takeaways and findings

- · Only two strategic documents that can be linked to digital skills.
- Slow and complicated bureaucracy stalling economic development and consequently development of digital skills.

27/

- Economy is still more dependent on traditional industries like automotive, metallurgy and construction.
- ICT sector a crucial one for further economic development, however the most significant problem is lack of adequate human resources to satisfy needs and demands of the market.
- Start-up ecosystems in the early stages of development.
- · Smart specialisation strategies emphasise new industries such as ICT, creative industries and organic food production, and more traditional ones like tourism.

KOSOVO*

General information and overview

Three basic indicators which provide a general overview of the current level of overall digital readiness for a specific economy are: level of internet usage, level of internet access in the households and level of overall digital skills. According to official Eurostat data⁴⁸, the percentage of individuals who have used internet at least once in 12 months in Kosovo* was 91% in 2019, steadily increasing from 88% in 2018 and 86% in 2017. This percentage is the highest among the Western Balkan economies. Eurostat data⁴⁹ also shows that the percentage of households with internet access in Kosovo* was 93% in 2019 which again rates as the highest among the Western Balkan economies. These two mentioned indicators combined suggest that there is a very solid base for additional actions in the area of developing digitalisation in Kosovo*.

On the other hand, according to official Eurostat data⁵⁰, the level of digital skills for individuals in Kosovo* is low compared to other economies in the Western Balkans and the European Union member states. Data within this area is relatively poor and it can be found only for the years 2017 and 2019. Looking at the percentage of individuals with basic or above basic digital skills, Kosovo* ranks the second lowest among the Western Balkan economies - there were 28% of individuals within this category in 2019, which represents an increase from 21% in 2017. Comparatively, the EU average was 57%. The percentage of the ones with basic digital skills is where Kosovo* ranks the lowest among the WB economies with 13% in 2019. The percentage of individuals with above basic digital skills is on average for the Western Balkan economies - 14% of individuals in Kosovo* belonged to this category in 2019. Individuals classified as having low digital skills accounted for 59% in 2019, compared to the EU average of 29%, and this is the highest percentage among the Western Balkans. Percentage of individuals who have above basic software skills was very decent at 26% in 2019, an increase of 10pp compared to 2018. Comparatively, the EU level was at 39%.

Another indicator which is important for the development of digital skills is their embeddedness in the areas of education, training and overall labour market. Balkan Barometer Analytical Report on Public Opinions 2020 finds growing awareness of digitalisation's potential by an increasing number of region's residents. While still relatively modest, the number of respondents pursuing training in information and communications technologies has grown steadily.⁵¹ In Kosovo*, 24% use the internet for education. Most usual topics of training in information technology are computer use, software or applications, and learning about social media or data analysis. The most frequent learning method is online and selfstudy, with less training provided in the workplace. The RCC Balkan Barometer Business Opinion Report 2020 points out that employment and education are areas whose importance will grow over the next period. The report highlights that almost 80% of managers in the region stresses that digital skills are essential for conducting their businesses.⁵² Additionally, it is estimated that the output of the universities is insufficient in terms of quality and quantity. IT companies have to invest substantially in university graduates because their skills profile does not match market requirements. There is a mismatch between curricula and the requirements of companies. Kosovo* has the youngest population in Europe, which gives this economy an excellent potential for development, according to World Bank analysis⁵³.

Broader ecosystems which could be considered as drivers of digitalisation development in any economy are the SME and start-up ecosystems. OECD points out that as with other parts of Europe, small and medium-sized enterprises (SMEs) and entrepreneurs are key drivers of inclusive and sustainable growth, job creation, skills development, and innovation for the Western Balkans.⁵⁴ Developing a dynamic and competitive SME sector has become even more of a priority for Kosovo* in its EU integration process. OECD notes that Kosovo* has made good progress in supporting SMEs in the digital economy. The Economic Reform Programme 2019-2021 reflects the importance of SMEs in the digital economy, and the Ministry of Economic Development is looking to implement a project to broaden access to and use of ICT. A positive pattern has been the wide range of training on digital skills made available to SMEs, including online training, the costs of which are partly covered by the Ministry of Innovation and Entrepreneurship.³⁵ Furthermore, the skills gap between education/training and labour market needs remains a binding constraint for growth and employment.56

The infrastructure is developing day-to-day with a growing number of start-ups, entrepreneurs, and other actors contributing to building this path. The cooperation between relevant CSOs, universities, and government bodies is increasing. It's pertinent to say that the start-up ecosystem needs to follow models from developed economies to grow in the

⁴⁸ EuroStat, Individual Internet Use, 2021, available at https://ec.europa.eu/eurostat/databrowser/view/ISOC_CI_IFP_IU/ default/table (Accessed 5 January 2021).

⁴⁹ EuroStat, Households - level of internet access, 2021, available at https://ec.europa.eu/eurostat/databrowser/view/ ISOC_CI_IN_H/default/table (Accessed 5 January 2021).

⁵⁰ EuroStat, Individuals' level of digital skills, 2021, available at https://ec.europa.eu/eurostat/databrowser/view/ISOC_ SK_DSKL_I_custom_355577/default/table (Accessed 5 January 2021).

⁵¹ RCC Balkan Barometer, Public Opinion, Analytical Report, 2020, available at https://www.rcc.int/pubs/95/report-on-thepreparation-of-post-2020-strategy-in-the-western-balkans (Accessed 5 January 2021).

⁵² RCC Balkan Barometer, Business Opinion, Analytical Report, 2020, available at https://www.rcc.int/pubs/95/report-onthe-preparation-of-post-2020-strategy-in-the-western-balkans (Accessed 5 January 2021). 53 Work Bank, 2019, "Job Opportunities for Youth in Kosovo: Two steps forward one step back?", available at https:// www.worldbank.org/en/news/opinion/2019/03/15/job-opportunities-for-youth-in-kosovo-two-steps-forward-one-steback (Accessed 5 January 2021).

⁵⁴ OECD, 2019, SME Policy Index: Western Balkans and Turkey 2019, available at https://www.oecd-ilibrary.org/docserver/ g2g9fa9a-en.pdf?expires=1604417205&id=id&accname=guest&checksum=141C9B068B61BC03B2E4B3CCED110603 (Accessed 5 January 2021).

⁵⁵ ibid. p. 333

⁵⁶ ibid. p.56.

following years, especially in the R&D sector⁵⁷. With an increasing number of start-ups, entrepreneurs, and different events, the ecosystem scene shows signs of development. A lot of start-ups have managed to raise funds from foreign and local capital. Nevertheless, stronger cooperation among relevant stakeholders and the government would strengthen collaboration within the community in developing new innovative products and services.

Strategic documents overview

The Government approved the National Development Strategy 2016-2021 (NDS) of Kosovo*³⁶ in January 2016. The primary purpose of this document is to establish a clear plan for the European Integration of Kosovo* in all areas. Nevertheless, digital skills are not seen as part of a specific intervention in the Strategy. In terms of education, the measures set out will allow for inclusion of children age 0-6 in pre-school programmes, enhance the quality of teaching at the primary and secondary level and establish stronger connection between the curricula and labour market needs.

Kosovo* Economic Reform Programme 2019-2021⁵⁹ comprises seven structural reform priority areas: education and skills, research, development and innovation, and the digital economy, employment, and labour market. The education and skills priority reform seeks to increase vocational education and training based on labour market requirements by developing new occupational standards and reviewing curricula based on the business sector dialogue. Digital skills are not a specific part of this document but are presumably included under the general definition of "skills". Digital economy has been named a critical sector for Kosovo*'s economic development. ICT holds significant growth; however, ICT promotional policies are relatively modest compared to other regional economies.

Kosovo* IT Strategy 2016-2020⁶⁰ is a core document composed of 9 strategic pillars. This Strategy was conceived at the same time as a strategic guideline and roadmap. Its vision is to "promote digital transformation and supporting Kosovo* in becoming a knowledge-based economy." The focus of Kosovo* IT strategy is on software and IT service. Pillar 5 of this Strategy is dedicated to improving IT education and promoting Kosovo*'s HR excellence. This strategic pillar is directed toward fostering education and human resources by continuously improving IT education in Kosovo* on the primary, secondary, and mainly tertiary levels. The pillar also foresees that "Special emphasis needs to be placed to aligning IT curricula with the specific needs of the private sector and to fostering close cooperation between the universities and the IT industry."

The Electronic Communications Sector Policy 2013-2020 (Digital Agenda)⁶¹, on the other hand, is a vital instrument which identifies and addresses three problematic areas: ICT infrastructure development, development of electronic content and services and promotion of their use, and enhancement of Kosovo* residents' ability to use the ICT. Since 2018, Kosovo* has a National Strategy for Innovation and Entrepreneurship (2019-2023)⁶² in place with the vision for the economy to base its economic competitiveness on the effective use of knowledge, creativity and innovation, be recognised internationally as a digitally oriented centre and regionally for its innovation and scientific research with economic effects, and become a centre of regional development of the digital economy.

Kosovo* began implementing smart specialisation in 2018⁶³. The recommendation is to create an intelligent specialisation strategy to underpin national research and innovation strategies and policies. Besides, Kosovo* has an Information Technology Strategy which focuses on innovation, among other areas. **The institutional framework has become con-ducive to fostering innovation in enterprises.** The establishment of the Ministry for Innovation and Entrepreneurship in 2017 has underpinned the institutional framework for streamlining innovation in policymaking. Although its operational portfolio is still narrow, the ministry now has significant resources for rolling out new instruments to foster innovation and establishing innovation centres across the economy as reported in the OECD SME Policy Index for Western Balkans and Turkey 2019⁶⁴.

The European Commission Annual Report on Kosovo* 2020⁶⁵ finds that Kosovo*'s research, development and innovation system is underdeveloped and underfinanced. Public research spending is virtually non-existent. While the Law on Research and Scientific Activities envisages EUR 14 million in annual funding, the budget allocation in 2019 stood at only EUR 1.6 million. A good example is recent initiative of the Ministry for Innovation and Entrepreneurship to sign agreements with the municipality of Ferizaj/Uroševac and the University of Pristina to establish two centres for innovation and entrepreneurship which would bridge academia and the private sector.

Strategic / emerging industries overview

Based on the analysis of the available strategic documents, as well as the available body of data and information from different statistical databases and studies, the following strategic and emerging industries and sectors have been identified in Kosovo*:

- Information technology
- Creative industries
- · Agriculture and livestock
- Energy and mining
- Vineyards
- Textile

62 Kosovo*, National Strategy for Innovation and Entrepreneurship, 2019-2023, available at https://konsultimet.rks-gov. net/Storage/Consultations/15-02-29-24122018/1.%20Strategjia%20Kombetare%20per%20Inovacion%20dhe%20Ndermarresi_Shqip.pdf (Accessed 5 January 2021).

63 European Union, Smart Specialisation Platform, available at https://s3platform.jrc.ec.europa.eu/en/web/guest/ (Accessed 5 January 2021).

64 OECD, 2019, SME Policy Index: Western Balkans and Turkey 2019, available at https://www.oecd-ilibrary.org/docserver/ g2g9fa9a-en.pdf?expires=1604417205&id=id&accname=guest&checksum=141C9B068B61BC03B2E4B3CCED110603 (Accessed 5 January 2021).

65 European Commission, Kosovo* Annual Report 202, available at https://ec.europa.eu/neighbourhood-enlargement/ sites/near/files/kosovo_report_2020.pdf (Accessed 5 January 2021).

⁵⁷ Startup Ecosystem in Kosovo*, 2019, available at https://startupeurope.network/ecosystems/xk (Accessed 5 January 2021).

⁵⁸ Kosovo*, Office of the Prime Minister, 2016, National Development Strategy 2016-2021, available at https://kryeministri-ks.net/repository/docs/National_Development_Strategy_2016-2021_ENG.pdf (Accessed 5 January 2021).

⁵⁹ Economic Reform Programme, Kosovo*, 2019-2021, available at https://ec.europa.eu/neighbourhood-enlargement/sites/near/files/erp_2019-2021.pdf (Accessed 5 January 2021).

⁶⁰ Kosovo*, Information Technology Strategy, available at https://mzhe-ks.net/repository/docs/IT_Strategy.pdf (Accessed 5 January 2021).

⁶¹ Kosovo*, Office of the Prime Minister, 2013, Electronic Communication Sector Policy 2013-2020, available http://www.kryeministri-ks.net/repository/docs/Electronic_Communication_Sector_Policy_2013-2020.pdf (Accessed 5 January 2021).

- Construction
- Tourism
- Banking
- Communication

Using the framework developed for this study for readjusting identified industries into unified industry categories of industries and sectors across the Western Balkan region, as well as supplementing the desk review findings with inputs received through interviews with relevant stakeholders in the economy, the following prioritisation table has been developed for Kosovo*:

Strategic / emerging industry or sector	Total score	Priority	
Creative Industries	18 points - 90%	1	
Tourism, accommodation and related services	17 points - 85%	2	
Agriculture, food and beverage (organic food produc- tion, standard food production, fishery, wine production, agriculture)	16 points - 80%	3	
Banking and finance*	15 points - 75%	2	
Telecommunications*	14 points - 70%	5	
Energy	14 points - 70%	6	
Heavy industry	14 points - 70%	7	
Construction	13 points - 65%	8	
Manufacturing and processing	12 points - 60%	9	
Transport – auto, railway, aviation	12 points - 60%	10	
Healthcare	10 points - 50%	11	
Electrical equipment	10 points - 50%	12	
INDUSTRIES-ENABLERS	Comment		
ICT – software development and outsourcing	Enabler and accelerator f industries	for digitalisation of other	
E-commerce	Enabler and accelerator for digitalisation of other industries		
SME, Start-ups, Entrepreneurship, Innovation	Enabler and accelerator for digitalisation of other industries		
OUTLIER SECTORS/Target Group	Comment		
Public administration, e-Government	Strategic sector for accelerating digitalisation on a nation-wide scale		
Education	Strategic sector for accelerating digitalisation on a nation-wide scale		

*Due to its high level of digital maturity it is seen more as an industry supporting digitalisation development

Key stakeholders overview

Based on the analysis of the available strategic documents, as well as the identified strategic and emerging industries and sectors, the following key stakeholders have been identified in Kosovo*:

Institution/organi- sation			Supply/de- mand side	Potential influence
Ministry of Econ- omy and Environ- ment	ALL	Government and policy makers/ strategy development	Both	High
Ministry of Educa- tion and Science and Technology	Education and skills and ICT	Government and policy makers/ strategy development	Both	High
Ministry of Fi- nance	Banking and fi- nance and related	Government and policy makers/ strategy development	Both	High
ASHI	ICT and telecom- munications	Government and policy makers/ strategy development	Demand	High
Centre for Innova- tion and Technolo- gy Transfer	ICT and telecom- munications	Resource centre, skills develop- ment, funding, networking	Both	High
Centre for Higher Education, Research and Technology Coop- eration	All	Policy implementer/research and academia/links to business	Both	Medium
Innovation Centre Kosovo*	ICT and telecom- munications	Resource centre, skills develop- ment, funding, networking	Supply	High
STIKK	ICT and telecom- munications	Resource centre, skills develop- ment, funding, networking/umbrel- la organisation	Supply	High
Start-ups/Accel- erators: Bonevet, Gjirafa Inc, Hello, Decissio, Solab- orate, Hum App, Formon	ICT and telecom- munications	Resource centre, skills develop- ment, funding, networking	Demand	High
Kosovo* Invest- ment and Enter- prise Support Agency	ALL	Policy implementer	Both	Medium
Universities: University of Prishtina; Riinvest; Universum	ALL	Resource centre, skills develop- ment, funding, networking	Supply	High
ShkollaDixhital- e&StarLabs.dev	ICT and telecom- munications	Resource centre, skills develop- ment, ICT outsource	Both	Medium
Chamber of Com- merce	ALL	Business umbrella organisation	Demand	High
Internet Project Kosovo* Founda- tion IPKO	ICT and telecom- munications	Resource centre, skills develop- ment, funding, networking	Demand	High
Youth Online and Upward (YOU) Program	ICT and telecom- munications	Resource centre, skills develop- ment, funding, networking	Demand	High
Kosovo* Digital Economy (KODE)	ICT and telecom- munications	Resource centre, skills develop- ment, funding, networking	Demand	High

Institution/organi- sation	Strategic/emerg- ing industry link	Role of stakeholder	Supply/de- mand side	Potential influence
Women in Online Work (Wow)	ICT and telecom- munications	Resource centre, skills develop- ment, funding, networking	Demand	High
Growth in Rural Areas of Kosovo* Technical Assis- tance Programme.	Agriculture and related	Resource centre, skills develop- ment, funding, networking	Demand	High

Key target groups overview

Based on the analysis of the available strategic documents, the identified strategic and emerging industries and sectors, as well as the identified key stakeholders, the following key target groups have emerged as the ones to be assessed in Kosovo*:

- HR experts / managers from the identified strategic and emerging industries and sectors.
- · Domain experts from the identified strategic and emerging industries and sectors.
- Employees, owners and executives in the SMEs operating within the identified strategic and emerging industries and sectors.
- In case education is a sector to be assessed the target group will include: Teachers and professors (elementary schools, high-schools and higher education institutions) Youth

 elementary schools' pupils, high-school pupils and students
- Public administration employees (special attention may be given to employees dealing with e-government, e-services and healthcare).
- Founders and employees of start-ups from the identified strategic and emerging industries and sectors (especially the ones not dealing with technology as a priority).
- Women (capable of work according to official methodologies), especially within the identified strategic and emerging industries and sectors.
- · Consumers.

Key takeaways and findings

- · Current policy framework does not have a specific focus on digital skills.
- · There is a lack of national coordination on digital skills.
- There is a window of opportunity for digital skills agenda considering that the IT strategy as well as Kosovo* Digital Agenda will be reviewed in 2021 and a new Digital Agenda will be drafted.
- · Increased policy focus on skills, employment, innovation and entrepreneurship.
- · Limited funding available, mostly donor supported projects.
- Increasing and vibrant start-ups ecosystem.
- Young workforce and very well-equipped with IT skills and technology savvy.

MONTENEGRO

General information and overview

Three basic indicators which provide a general overview of the current level of overall digital readiness for a specific economy are: level of internet usage, level of internet access in the households and level of overall digital skills. According to official Eurostat data⁶⁶, the percentage of individuals who have used internet at least once in 12 months in Montenegro was 76% in 2019, marginally increasing from 74% in 2018 and 73% in 2017. This percentage represents a medium value among the Western Balkan economies. The percentages are almost the same when it comes to Eurostat data⁶⁷ of households with internet access -74% of households in Montenegro had internet access in 2019, increasing from 72% in 2018 and 71% in 2017. Again, these values put Montenegro in the medium tier of Western Balkan economies.

However, looking at the overall digital skills data the outlook is slightly different. According to official Eurostat data⁶⁸, the level of digital skills for individuals in Montenegro is high compared to other economies in the Western Balkans, and close to the levels found in the European Union member states. However, data within this area is relatively poor and it can be found only for the year 2017, making the results isolated and somewhat difficult to compare. Looking at the percentage of individuals with basic or above basic digital skills, Montenegro ranks the highest among the Western Balkan economies – there were 50% of individuals within this category in 2017. Comparatively, the EU average was 57%. The percentage of the ones with basic digital skills was 35%, while the percentage of individuals with above basic digital skills is on average for the Western Balkan economies - 14% of individuals in Montenegro belonged to this category in 2017. Individuals classified as having low digital skills accounted for 22% in 2017, compared to the EU average of 29%, and this is the lowest percentage among the Western Balkans. Percentage of individuals who have above basic software skills is the highest in the Western Balkan and stood at 34% in 2019 (the only data available for this year in Montenegro). Comparatively, the EU level was at 39%.

Another indicator which is important to the development of digital skills is their embeddedness in the areas of education, training and overall labour market. Balkan Barometer Analytical Report on Public Opinion 2020 finds growing awareness of digitalisation's potential by region's residents. While still relatively modest, the number of respondents pursuing training in information and communications technologies has grown steadily.⁶⁹ In Montenegro, 36% use the internet for education. Most usual topics of practice in information technology are e-commerce, social media, programming and data analysis. The most frequent learning method is free online training and training provided in the workplace. The RCC Balkan Barometer Business Opinion Report 2020 points out that employment and education are areas whose importance will grow over the next period. The report highlights that for 44% of companies from Montenegro digital skills are very important, while 41% of

_IU/default/table H/default/table KL_I__custom_355577/default/table 2020 (https://www.rcc.int/download/docs/2020-06-Bal-60596f0cd.pdf)

⁶⁶ https://ec.europa.eu/eurostat/databrowser/view/ISOC_CI_IFP_IU/default/table

⁶⁷ https://ec.europa.eu/eurostat/databrowser/view/ISOC_CI_IN_H/default/table

⁶⁸ https://ec.europa.eu/eurostat/databrowser/view/ISOC_SK_DSKL_I__custom_355577/default/table

⁶⁹ RCC Balkan Barometer, Public Opinion, Analytical Report, 2020 (https://www.rcc.int/download/docs/2020-06-Balkan-Barometer-Public-Opinion_final.pdf/bf27f9fc10de8a02df9db2b60596f0cd.pdf)

companies state that digital skills are somewhat important. The sum of these percentages is the second highest among the Western Balkan economies.⁷⁰ Additionally, since 2012, the working-age population (15-64 years) remained almost stagnant, whereas the activity rate rose by 9 percentage points (10 percentage points for men and 7.7 percentage points for women). Between 2012 and 2019, employment grew by almost a guarter: 46,200 new jobs were created. Over this period, employment gains were reported mainly in high-skill sectors, such as finance, ICT, and other sophisticated services⁷¹.

Broader ecosystems which could be considered as drivers of digitalisation development in any economy are the SME and start-up ecosystems. The need to constantly stimulate and strengthen the SME sector is one of the key pillars of rapid economic development of Montenegro. According to OECD SME Policy Index: Western Balkans and Turkey 2019⁷², in 2017, there were 30,238 SMEs in Montenegro, making up 99.8% of the total business sector. Breakdown of Montenegrin enterprises is as follows: 94.4% micro enterprises, 4.5% small enterprises, 0.9% medium-sized enterprises and just 0.2% large enterprises. In total, 106,014 people were employed by SMEs in Montenegro in 2017, representing 80.1% of total business sector employment. SMEs contribution to the business sector's value added increased from 64.5% in 2013 to 70.5% in 2016, much higher than the EU average where SMEs only accounted for 56.8%. The most striking development between 2013 and 2016 in the SME sector in Montenegro was in SMEs share of exports, which increased by 19.6 percentage points to reach 75.3% of all exports in 2016.

However, according to the Ministry of Economy analysis from 2019¹³, Montenegrin start-up ecosystem is at an early stage of development and without a completed infrastructure that would make Montenegro an attractive start-up destination in the short-term. Also, there is a need for specialisation and training of young and highly skilled staff, as well as the creation of a better and more stimulating legal and investment environment for the development of start-up companies. The incentives provided by the Government of Montenegro to the SME sector are not designed for the specific needs of start-ups and do not include incentive measures such as organising necessary IT specialisations, setting up accelerators, co-working spaces, competitions for start-ups, mentoring, etc.

Strategic documents overview

New Government in Montenegro was formed in early December 2020. Government has 12 ministries based on seven pillars: green economy, digital transformation, regional cooperation and connectivity, improving competitiveness, social protection, equal social opportunities and good governance, with EU integration as cross-cutting pillar. The Government Programme⁷⁴ proclaimed that it will support manufacturing and processing industry, food production, IT sector, tourism and other aspects of economic development which are sustainable and inclusive, based on innovation and knowledge. Digital transformation is established as a second out of the seven pillars of the new government programme.

- 71 https://wiiw.ac.at/western-Balkan-labor-market-trends-2020-dlp-5300.pdf
- 72 https://www.oecd.org/publications/sme-policy-index-western-Balkan-and-turkey-2019-q2q9fa9a-en.htm
- 73 https://www.itu.int/en/ITU-D/Regional-Presence/Europe/Documents/Events/2019/Telecom19/3.%20Ratka%20Strugar.pdf
- 74 https://zakoni.skupstina.me/zakoni/web/dokumenta/zakoni-i-drugi-akti/22/2386-13978-00-33-20-1-1.pdfhttps://za-
- koni.skupstina.me/zakoni/web/dokumenta/zakoni-i-drugi-akti/22/2386-13978-00-33-20-1-1.pdf

Consequently, the approach which is adopted calls for smart growth by investing into education, innovations and development of new products by using ICT and new digital society tools. Digitisation is particularly proclaimed in the context of transparency and efficiency of the public sector by establishing a new Ministry of Public Administration, Digital Society and Media which should have a role in all these sectors. The programme also provides that the Ministry of Economic Development has a goal to establish Montenegro as an attractive and safe investment location in order to promote industry, SMEs, tourism and IT sector concluding that strategic commitment of Montenegro rests on knowledge society focusing on information technologies, digital transformation and smart approach. Therefore, it seems that competence over digital transformation and digital skills will be divided between these two ministries and Ministry of Education, Science, Culture and Sports.

The Strategy for Development of Vocational Education in Montenegro 2020-2024 with the Action Plan 2020-2022⁷⁵ (VET Strategy) recognises the importance of digital skills in various contexts. According to the VET Strategy digital skills should be widely integrated in VET programmes. Facing mismatch between the skills and knowledge and the challenge of the need for improving labour force skills resulting from the changes in the market labour demands in the school year 2017/2018 a new concept of dual education was introduced.

Montenegro 2020 Progress Report⁷⁶ noted that implementation of the national gualifications framework (referenced to the European gualifications framework in 2014) and moving to a learning outcomes approach prove demanding, as evidenced also by the persisting skills mismatch with labour market needs. Proper implementation of the Strategy is expected to be an important element moving forward, given its focus on providing quality and inclusive education geared towards the labour market, and the need for green and digital skills.

The Information Society Development Strategy 202077 was enacted in 2016. It focuses, among others, on e-business, e-education and e-health with special focus on e-inclusion, e-government and R&D. Although the Information Society Development Strategy was valid until 2020 no specific information could be gathered during this analysis on the process of preparation of the new Strategy. That might be the case because the Ministry of Public Administration in the first half of 2020 commenced the process of preparing Digital Transformation Strategy 2021-2025 by inviting interested parties to submit proposals and suggestions. As of May 2020, time by which the Report was open for consultation⁷⁸, no additional information on the progress of preparation of this strategy has been published.

Montenegro Economic Reform Programme 2020-2022 (MERP) presents economic policy for the medium term as a basis for economic dialogue with the European Commission in the EU integration process. Sustainable and inclusive economic growth is proclaimed as the strategic development objective while Montenegro's priority reform measures in the MERP which can be linked to digital skills are: energy and transport market reform, research, development and innovation (RDI) and digital economy, education and skills, and

⁷⁰ RCC Balkan Barometer, Business Opinion, Analytical Report, 2020 (https://www.rcc.int/download/docs/BB2020_Business.pdf/c9831b5b9c198991f8da4efcf20bf13a.pdf)

⁷⁵ Strategy for the Development of Vocational Education in Montenegro 2020-2024 with the Action Plan 2020-2022 (https://mps.gov.me/ResourceManager/FileDownload.aspx?rid=395479&rTvpe=2&file=Strategija%2520razvoja%2520strucnog%2520obrazovanja%2520u%2520Crnoj%2520Gori%2520.docx)

⁷⁶ https://ec.europa.eu/neighbourhood-enlargement/sites/near/files/montenegro_report_2020.pdf

⁷⁷ Strategy for the Information Society Development 2020 (https://mju.gov.me/ResourceManager/FileDownload.aspx-

[?]rid=364356&rType=2&file=Strategy%2520for%2520the%2520information%2520society%2520development%2520202.pdf)

⁷⁸ Report on consultation (http://eusluge.euprava.me/eParticipacija/GetFile.aspx?ld=628)

employment and labour market. The following reform measures are specified in MERP for the areas of industry, agriculture, tourism and financial services: support to technological modernisation of manufacturing industry; support to investments in food production sector with the aim of boosting competitiveness; and diversification of tourism product.

Montenegro Development Directions 2018-202179 (MDD) reflect the Government policy to create an environment for implementation of projects, especially in the tourism and energy sectors, according to a model that does not imply Government's participation in providing the funds as well as government's commitment to expand and improve transport infrastructure. Strengthening of policies, namely implementation of measures within the development direction of inclusive growth, due to their nature, is mainly supported or financed by the budget funds. In order to implement the strategic development goals, four priority sectors of development have been formally established: tourism, energy, agriculture and rural development and manufacturing.

The Industrial Policy of Montenegro 2019-2023[®] (IP 2023) provides evidence of gradual changing of the structure of Montenegro economy, from the over industrialised and rigid to open, service oriented economy with the development model based on FDI and strengthening of service sector (which has the highest employment rate growth). IP 2023 identifies insufficient level of digitalisation in business operations at the enterprise level as one of the key problems linked to its goal "Stimulating innovation, technology transfer, and development of entrepreneurship". As one of the areas of intervention it proposes stimulating digital transformation of business.

Implementation of the programme of support to SME entails implementation of priority activities set out in the Strategy for Development of Micro, Small and Medium-sized Enterprises 2018-2022^{®1} (MSME Strategy), MDD^{®2} and policy recommendations given in the EU Small Business Act – SBA.MSME Strategy proclaims development of entrepreneurial knowledge, skills and competencies as its third goal with the following specific objectives: entrepreneurial competencies in education system, capacity building of business services providers and promotion of life-long learning amongst entrepreneurs. MSME Strategy also establishes operational goal (no. 6) on digital transformation which includes measures on promotion of digital and support to digital transformation and e-commerce.

Montenegro Smart Specialisation Strategy (S3)[™] is enacted for the period 2019-2024 and is based on three key strategic directions: Healthy, Sustainable and Digitalised Montenegro. The Strategy identifies tourism, construction, and transport as the key growth sectors while the main driver of the economic growth in the coming period will be strong capital investment activities as well as investments in the area of tourism, energy (for example, construction of a solar power plant in Briska Gora), telecommunications, etc. However, given that transport, construction and financial services do not have an export component, they

83 https://mna.gov.me/en/ministry/Smart_Specialisation/

are generally less gualified to be economic priorities. A statistical overview and analysis of national economy data shows that specialised sectors with strong economic potential are: agriculture and food, energy, ICT, manufacturing industry, medicine and quality of life, construction and tourism. However, given that the construction sector accounts for the highest growth recorded (8.8%) compared to all industrial sectors, it justifiably finds its place among the priority business sectors. ICT is the main sector in terms of outgoing I&R&D parameters for Montenegro followed by the environment, health and wellbeing, as well as better societies. The final priority domains determined by the S3 are:

- 1. Sustainable agriculture and food value chain,
- 2. Energy and sustainable environment,
- 3. Sustainable and health tourism as vertical priorities, and
- Information and Communication Technologies as horizontal priority.

Strategic / emerging industries overview

Based on the analysis of the available strategic documents, as well as the available body of data and information from different statistical databases and studies, the following strategic and emerging industries and sectors have been identified in Montenegro:

- Tourism
- Services
- ICT industry
- Healthcare
- Food production
- Energy sector (especially renewable energy)
- Metals, wood and stone industry
- Construction
- Public administration / E-government / E-services
- SME sector

Using the framework developed for this study for readjusting identified industries into unified industry categories of industries and sectors across the Western Balkan region, as well as supplementing the desk review findings with inputs received through interviews with relevant stakeholders in the economy, the following prioritisation table has been developed for Montenegro:

Strategic / emerging industry or sector

Tourism, accommodation and related services Creative industries

Agriculture, food and beverage (organic food production, standard food production, fishery, wine production, agriculture)

Total score	Priority
18 points - 90%	1
16 points - 80%	1
15 points - 75%	3

⁷⁹ Montenegro Development Directions 2018-2021 (https://www.mif.gov.me/ResourceManager/FileDownload.aspx-?rld=312995&rType=2)

⁸⁰ Industrial policy of Montenegro 2019-2023 (https://mek.gov.me/ResourceManager/FileDownload.aspx?rid=385869&r-Type=2&file=Industrial%2520Policy%25202019-2023.pdf)

⁸¹ Strategy for the Development of Micro, Small and Medium-sized Enterprises 2018-2022 (https://www.gov.me/Resource-Manager/FileDownload.aspx?rld=325628&rType=2)

⁸² Montenegro Development Directions 2018-2021 (https://www.mif.gov.me/ResourceManager/FileDownload.aspx-?rld=312995&rType=2)

DIGITAL SKILLS NEEDS AND GAPS IN THE WESTERN BALKANS - SCOPE AND OBJECTIVES FOR A FULLY-FLEDGED ASSESSMENT

Strategic / emerging industry or sector	Total score	Priority		
Healthcare	15 points - 75%	3		
Electrical equipment	14 points - 70%	5		
Manufacturing and processing	14 points - 70%	5		
Energy	14 points - 70%	5		
Transport - auto, railway, aviation	12 points - 60%	8		
Construction	12 points - 60%	8		
Telecommunications*	12 points - 60%	8		
Banking and finance*	11 points - 55%	11		
Heavy industry	9 points - 45%	12		
INDUSTRIES-ENABLERS	Comment			
ICT – software development and outsourcing	Enabler and accelerator f industries	for digitalisation of other		
E-commerce	Enabler and accelerator f industries	for digitalisation of other		
SME, Start-ups, Entrepreneurship, Innovation	Enabler and accelerator f industries	Enabler and accelerator for digitalisation of other industries		
OUTLIER SECTORS/Target Group	Comment			
Public administration, e-Government	Strategic sector for accelerating digitalisation on a nation-wide scale			
Education	Strategic sector for accelerating digitalisation on a nation-wide scale			

*Due to its high level of digital maturity it is seen more as an industry supporting digitalisation development

Key stakeholders overview

Based on the analysis of the available strategic documents, as well as the identified strategic and emerging industries and sectors, the following key stakeholders have been identified in Montenegro:

Institution/organi- sation	Strategic/emerg- ing industry link	Role of stakeholder	Supply/de- mand side	Potential influence
Government of Montenegro	All	Body of executive authority in Montenegro	Both	High
Ministry of Public Administration, Digital Society and Media	All (ICT, Public Administration, e-government, Cre- ative Industries)	Preparation and development of strategic and planning documents in the field of Public Administra- tion, Digital Transformation and Media	Supply	High
Ministry of Edu- cation, Science, Culture and Sports	Education and ICT	Preparation and development of strategic and planning documents in the field education and science	Supply	High
Ministry of Eco- nomic Develop- ment	Tourism, E-Com- merce, Creative Industries, Elec- trical equipment, Manufacturing, SMEs	Preparation and development of strategic and planning documents in the field of economy	Supply	High

Institution/organi- sation	Strategic/emerg- ing industry link	Role of stakeholder	Supply/de- mand side	Potential influence
Ministry of Agri- culture, Forestry and Water Man- agement	Agriculture, Green Energy	Preparation and development of strategic and planning documents in the field of agriculture	Supply	Medium
Ministry of Health	Healthcare	Preparation and development of strategic and planning documents in the field of health	Supply	Medium
Ministry of Ecolo- gy, Planning and Urbanism Ministry of Capital Invest- ments	Green Energy	Preparation and development of strategic and planning documents in the field of ecology and energy	Supply	Low
Business associ- ations (Chamber of Economy of Montenegro, Montenegro Busi- ness Alliance, American Cham- ber of Commerce Montenegro, Montenegrin Foreign Investors Council, Associa- tion of Montene- gro Managers, Montenegrin Employers Feder- ation, Engineering Cham- ber of Montene- gro, Montenegrin Medical Chamber, Pharmaceutical Chamber of Montenegro, Dental Chamber of Montenegro, Chamber of Phys- iotherapists	ALL – SME	Improving the business and economy environment, improving entrepreneurship	Demand	Low

DIGITAL SKILLS NEEDS AND GAPS IN THE WESTERN BALKANS - SCOPE AND **OBJECTIVES FOR A FULLY-FLEDGED ASSESSMENT**

Institution/organi- sation	Strategic/emerg- ing industry link	Role of stakeholder	Supply/de- mand side	Potential influence
Start-up commu- ity (Technopolis The Innovation and Entrepreneur- hip Centre, Attel Digital Facto- y, MEBAN (Mon- enegro Business Angels Network), Digitalizuj.me, Foundation Young nnovators MN, nnovation Centre Porto Montenegro, Business Incuba- or Cetinje)	All - ICT, SME, Creative Industry	Improving business environment and capacities of SMEs, ICT and Creative Industry	Both	High
Academia, formal and non-formal education institu- tions	All	Providing education in the fields of ICT, digitalisation, business, economy, technology to different target groups	Supply	Medium Medium Medium fisheries, Clu of olive produ ers, Montene prosciutto clu Raspberry pro- ers cluster
Sector represen- tatives - Tourism: National Tourism Organisation of Montenegro, Local Tourism Organisa- tions of Monte- negro, Health Tourism Cluster, hotels and resorts,	Tourism, Health- care	Improving business environment and capacities of tourism and health tourism	Demand	and Medium
travel agencies, public and private health institutions, spa and wellness centres and pharmaceutical				
pharmaceutical companies, Public Company for Coastal Zone Man- agement, Public Company National Parks, Public Com- pany Ski Resorts of Montenegro				

- · HR experts / managers from the identified strategic and emerging industries and sectors;
- Domain experts from the identified strategic and emerging industries and sectors;
- Employees, owners and executives in the SMEs operating within the identified strategic and emerging industries and sectors;

ler	Supply/de- mand side	Potential influence
ess environment agriculture sector	Demand	Medium
ss environment environment	Demand	Medium
al heritage which d and used in s	Demand	Low

e strategic documents, the identified strategic and vell as the identified key stakeholders, the following key target groups have emerged as the ones to be assessed in Montenegro:

- In case education is a sector to be assessed the target group will include Teachers and professors (high-schools and higher education institutions);
- Public administration employees (special attention may be given to employees dealing with e-government, e-services and healthcare);
- · Secondary: founders and employees of start-ups from the identified strategic and emerging industries and sectors (especially the ones not dealing with technology as a priority).

Key takeaways and findings

- Strategic priorities of the new Government in Montenegro include digital transformation and regional cooperation and connectivity.
- There is no indication of the preparation of the Digital Skills Strategy.
- Montenegro enacted numerous strategies and programmes in the field of Economic Development, Education, Employment, Information Society, etc., which are relevant for digital skills but mainly with limited prioritisation of sectors.
- Smart Specialisation Strategy is relevant because it provides a good and relevant example of prioritisation of sectors.
- SMEs dominate the economy's business sector. The start-ups ecosystem is still young and under development.
- High dependence on tourism, evidenced during the pandemic period.

REPUBLIC OF NORTH MACEDONIA

General information and overview

Three basic indicators which provide a general overview of the current level of overall digital readiness for a specific economy are: level of internet usage, level of internet access in the households and level of overall digital skills. According to official Eurostat data⁸⁴, the percentage of individuals who have used internet at least once in 12 months in the Republic of North Macedonia was 82% in 2019, marginally increasing from 81% in 2018 and 76% in 2017. This percentage is the second highest among the Western Balkan economies. Eurostat data⁸⁵ also shows that the percentage of households with internet access was 82% in 2019, increasing from 79% in 2018 and 74% in 2017 which again rates amongst the highest in the Western Balkan economies.

Despite very solid indicators related to internet penetration and usage, according to official Eurostat data¹⁶, the level of digital skills for individuals is average compared to other economies in the Western Balkans and the European Union member states. Data within this area is rich and it can be found for years 2015, 2016, 2017 and 2019. Looking at the percentage of individuals with basic or above basic digital skills, the Republic of North Macedonia is

- 84 https://ec.europa.eu/eurostat/databrowser/view/ISOC CI IFP IU/default/table
- 85 https://ec.europa.eu/eurostat/databrowser/view/ISOC_CI_IN_H/default/table
- 86 https://ec.europa.eu/eurostat/databrowser/view/ISOC_SK_DSKL_I_custom_355577/default/table

ranked in the middle – there were 32% of individuals within this category in 2019, a stable level throughout the five-year period observed. Comparatively, the EU average was 57%. The percentage of the ones with basic digital skills is where the Republic of North Macedonia is on average with the WB economies standing at 16% in 2019. The percentage of individuals with above basic digital skills is also on average for the Western Balkan economies – 15% of individuals in the Republic of North Macedonia belonged to this category in 2019. Individuals classified as having low digital skills accounted for 50% in 2019, compared to the EU average of 29%, and this is the second highest percentage among the Western Balkans and a steep increase compared to previous years. Percentage of individuals who have above basic software skills is the second lowest among the Western Balkan economies at 20% in 2019. Comparatively, the EU level was at 39%.

Another indicator which is important for the development of digital skills is their embeddedness in the areas of education, training and overall labour market. Balkan Barometer Analytical Report on Public Opinions 2020 finds growing awareness of digitalisation's potential by region's residents. While still relatively modest, the number of respondents pursuing training in information and communications technologies has grown steadily. In the Republic of North Macedonia, 35% use the internet for education. Most usual topics of practice in information technology are social media, data analysis and other fields of use such as computers, software or applications. The most frequent learning method is training provided in the workplace and free online training. The RCC Balkan Barometer Business Opinion Report 2020 points out that employment and education are areas whose importance will grow over the next period. The report highlights that digital skills are very important for 24% of companies from the Republic of North Macedonia, while 39% of companies state that digital skills are somewhat important. The sum of these percentages is the second lowest among the Western Balkan economies.88

Broader ecosystems which could be considered as drivers of digitalisation development in any economy are the SME and start-up ecosystems. In the Republic of North Macedonia[®], SMEs play an important role in the non- financial business economy. In 2017, they generated roughly three out of four jobs (74.2%) and nearly two-thirds (63.4%) of total value added. One of the fastest growing SME sectors in the Republic of North Macedonia in 2012-2017 was information and communication. SMEs in this sector generated striking value-added growth of 64.4%, and even higher employment growth of 65.9%. Another fast-growing SME sector was professional activities, which generated increases of 40.1% in value added and 41.8% in employment in the same period.

The start-up and innovation ecosystem in the Republic of North Macedonia is in its initial stage of development and it is increasing. Government's commitment to the innovative economy is reflected in the latest strategic document: Government Work Programme 2020-2024,⁹⁰ where the innovation sector is recognised as bringing value, transforming economy, and developing human resources at higher wages. So far, the driving force of the sector were associations, such as Start-up Macedonia that helps networking between

- 89 https://ec.europa.eu/neighbourhood-enlargement/sites/near/files/sba-fs-2019_north-macedonia.pdf
- 90 https://vlada.mk/sites/default/files/dokumenti/programme_for_work_of_the_government_for_2020-2024.pdf

⁸⁷ RCC Balkan Barometer, Public Opinion, Analytical Report, 2020 (https://www.rcc.int/download/docs/2020-06-Balkan-Barometer-Public-Opinion_final.pdf/bf27f9fc10de8a02df9db2b60596f0cd.pdf)

⁸⁸ RCC Balkan Barometer, Business Opinion, Analytical Report, 2020 (https://www.rcc.int/download/docs/BB2020_Business.pdf/c9831b5b9c198991f8da4efcf20bf13a.pdf)

start-ups, shares information about available funds and works on creating a relevant start up community, as well as other initiatives, such as FEIT and INNOFEIT that foster education and link higher education with the industry - ICT, innovation and start-up sector. The faculties having a role in fostering innovation are Technology and Metallurgic Faculty Skopje, Electro-Engineering Faculty Skopje, Information Technologies Faculty Skopje, and Machine Engineering Faculty Skopje.

Strategic documents overview

In the Republic of North Macedonia Report 2020⁹¹ issued on 6th October 2020, the European Commission clearly highlights the reforms of the public administration as one of the key focus areas in the accession negotiations for the economy. The recommendations stress **the importance of operationalisation of the open government data portal** and the publication of data on government spending, all with the objective to ensure greater transparency and foster fight against corruption. As full membership in EU and NATO remains high priority of the Government of the Republic of North Macedonia, **the implementation of Open Government could be seen as the focal point of Government strategies**. This suggests the importance of the priority to fully implement e-Government ensuring open data and transparency.

The reforms in this area are high on the Government's agenda with the objective to build the information society, ensuring efficient and connected institutions and providing public services to citizens and businesses, to contribute to development of IT and ICT sector, and improve education and professional training for development of relevant knowledge, skills and competences. In its long-term strategy the Government has committed to form a central institution for coordinating and implementing the process of digitisation in society and IT support for public administration institutions. The reforms strategy and the plan are outlined in two documents: Public Administration Reform Strategy 2018-2022⁹² and Public Administration Reform Action Plan 2018-2022⁹³.

The Ministry of Information Society and Administration is leading the agenda for developing and promoting the information society in the Republic of North Macedonia. Its strategy and action plans focus on the public administration reform and its digitalisation, which includes the initiatives towards: (1) creating and maintaining a register of information and communication systems and information equipment within the public administration bodies; (2) creating the integrated information and communication network, databases, interconnection and exchange of information, security aspects and infrastructure development of public institutions, legal entities and other persons entrusted by law to exercise public authority; and (3) keeping a Register of civil and public servants. These are to be supported with actions plans for training and development of civil servants as well as developing and coordinating policies related to human resource management. In addition, the Ministry is also looking to foster the introduction of international standards for information and telecommunication technologies.

The Government of the Republic of North Macedonia is also committed to the reforms in the education system and investment in innovation and information technology. This is

- 91 https://ec.europa.eu/neighbourhood-enlargement/sites/near/files/north_macedonia_report_2020.pdf
- 92 https://mioa.gov.mk/sites/default/files/pbl_files/documents/strategies/par_strategy_2018-2022_final_en.pdf
- 93 https://mioa.gov.mk/sites/default/files/pbl_files/documents/strategies/ap_for_pars_2018-2022_april2018_eng.pdf

reflected in the Strategic Plan of the Ministry of Education and Science 2020-2022⁹⁴ and in Education Strategy 2018-2025 along with the Action Plan⁹⁵.

The Ministry of Education and Science adopted the National Vocational Education and Training (VET) Strategy 2013-2020⁹⁶ and as part of its action plan fosters the importance of ICT in teaching and learning for development of digital skills of VET students in three regional VET centres (Kumanovo, Tetovo, and Ohrid). The initiatives are supported by European Training Foundation (ETF). During 2020, the ETF has been monitoring the establishment of Regional VET centres and the re-organisation of the VET schools network, developing mapping of work-based learning developments. The ETF will also provide support to the Ministry of Labour and Social Protection and the National Employment Agency in refining the employment strategic framework and enhancing skills intelligence gathering to better link VET and labour market demand.

Also, as part of the efforts, the E-school project has been implemented to enable all teachers in primary and secondary schools to introduce innovative usage of ICT and digital instructional tools in the teaching process. Back in 2019, Digital Youth Work - Past, Present, Future training was organised to raise awareness of digital competences of youth specialists and equip them with the necessary knowledge to create distance learning models. In addition, the conversion of educational materials and textbooks into e-forms is also one of the objectives in focus, which encourages domestic authors and production of materials.

One of the measures envisaged under the **Revised Operational Plan for Active Programmes and Measures for Employment and Services in the Labour Market for 2020**⁹⁷ is to support self-employment, which is one of the ways to curve the unemployment rate through grants for youth entrepreneurship. In addition, the Government has developed the National Strategy for SMEs 2018-2023 to encourage SME sector.

In the circumstances of the COVID pandemic, the Government of the Republic of North Macedonia has issued a proposal of the Operational Programme for 2020-2024⁵⁶, which further stresses the commitment to innovation and digitalisation as a requirement for sustainable growth. The Ministry of Education and Science has managed the implementation of a unified distance learning platform enabling long-distance learning to be in place for the beginning of the school year 2020/21. As part of the third package of economic measure for COVID Relief, the Ministry of Education, in cooperation with the Ministry of Information Society and Administration, provided 2.500 vouchers for digital skills training for young people under 30 years of age. Also, during the COVID pandemic, the shift has been observed in the market dynamics bringing about the emergence of e-commerce and delivery services as accompanying branch. E-commerce has absorbed the variety of other sectors, mainly retail and SMEs, and small producers of foods and goods. Given relatively low level of the overall digital skills in the economy, this area seems to be the one requiring more attention in the future. Currently, there are no strategic documents or action plans envisaging support for this area.

202020-2022.pdf azovanie-ENG-WEB-1.pdf df %202020.pdf or_work_of_the_government_for_2020-2024.pdf

⁹⁴ https://mon.gov.mk/stored/document/Strateski%20plan%20%202020-2022.pdf

⁹⁵ http://mrk.mk/wp-content/uploads/2018/10/Strategija-za-obrazovanie-ENG-WEB-1.pdf

⁹⁶ http://csoo.edu.mk/images/vet%20strategy_en%20-%20final.pdf

⁹⁷ https://av.gov.mk/content/0Π/REVIDIRAN%200P%2009%202020.pdf

⁹⁸ https://vlada.mk/sites/default/files/dokumenti/programme_for_work_of_the_government_for_2020-2024.pdf

Strategic / emerging industries overview

Based on the analysis of the available strategic documents, the following strategic and emerging industries and sectors have been identified in the Republic of North Macedonia:

- Public administration / E-government / E-services
- Education
- Elementary ICT education
- + High-school education compatible with the needs of the labour market
- Student education compatible with the needs of the labour market
- Vocational trainings and career change education
- Education technology
- ICT industry
- Product focused ICT
- Software development
- Cyber security / Data protection
- SMEs
- Entrepreneurship/start-up sector
- Banking and financial services
- Delivery services
- Mobile operators
- E-commerce
- ♦ FMCG
- SMEs
- · Healthcare and health technology

Using the framework developed for this study for readjusting identified industries into unified industry categories of industries and sectors across the Western Balkan region, as well as supplementing the desk review findings with inputs received through interviews with relevant stakeholders in the economy, the following prioritisation table has been developed for the Republic of North Macedonia:

Strategic / emerging industry or sector	Total score	Priority
Agriculture, food and beverage (organic food produc- tion, standard food production, fishery, wine production, agriculture)	16 points - 80%	1
Manufacturing and processing	13 points - 65%	2

Strategic / emerging industry or sector
Healthcare
Tourism, accommodation and related services
Banking and finance*
Telecommunications*
Energy
Transport - auto, railway, aviation
Creative industries
Heavy industry
Construction
Electrical equipment
INDUSTRIES-ENABLERS
ICT – software development and outsourcing
E-commerce
SME, Start-ups, Entrepreneurship, Innovation
OUTLIER SECTORS/Target Group
Public administration, e-Government

Education

*Due to its high level of digital maturity it is seen more as an industry supporting digitalisation development

Key stakeholders overview

Based on the analysis of the available strategic documents, as well as the identified strategic and emerging industries and sectors, the following key stakeholders have been identified in the Republic of North Macedonia:

Institution/organi- sation	Strategic/emerg- ing industry link	Role of stakeholder	Supply/de- mand side	Potential influence
Ministry of Infor- mation Society and Administra- tion	Public Administra- tion, Education	Sets agenda objectives and leads implementation of information society, as well as enables public servants to use technology and digital tools	Both	High
Macedonian Chamber of Information and Communication Technologies MASIT	ICT, IT, Education	Supports the community of ICT companies and allows dialogue through networking	Supply	High
E-Commerce Association	ICT, SMEs, Manufacturing and Processing, Agriculture (food), Delivery	Supports the community and al- lows dialogue through networking	Supply	High

Regional Cooperation Council

Total score	Priority			
13 points - 65%	3			
11 points - 55%	4			
11 points - 55%	5			
11 points - 55%	б			
9 points - 45%	7			
8 points - 40%	8			
7 points - 35%	9			
7 points - 35%	10			
7 points - 35%	11			
6 points - 30%	12			
Comment				
Enabler and accelerator for digitalisation of other industries				
Enabler and accelerator for digitalisation of other industries				
Enabler and accelerator for digitalisation of other industries				
Comment				

Strategic sector for accelerating digitalisation on a nation-wide scale

Strategic sector for accelerating digitalisation on a nation-wide scale

Institution/organi-	Strategic/emerg-	Role of stakeholder	Supply/de-	Potential
sation	ing industry link		mand side	influence
Agency for Personal Data Protection	Public Administra- tion, ICT	Implements, controls and develops regulations for data protection	Supply	Low
ICT Digital Forum	Public Administra- tion, ICT	Promotes introduction and implementation of cyber security standards	Supply	Low
Ministry of Educa- tion and Science	Education	Sets agenda and leads imple- mentation of digitalisation of the educational system, including providing equipment and training for teachers	Both	High
Centre for Voca- tional Education and Training	Education, Agricul- ture, Manufactur- ing, Tourism	Provider of vocational training at high school level	Supply	Low
Centre for Adult Education	Education, Agricul- ture, Manufactur- ing, Tourism	Provides training for adults and for career change	Supply	Medium
Agency for Quality Assurance in High- er Education	Education	Administrative tasks to ensure standards in higher education and development of information society	Supply	Medium
Bureau for Development of Education	Education	Developing educational pro- grammes for the entire education system	Supply	Medium
Non-formal educa- tion institutions	Education, ICT, creative industries, SMEs, Start Ups and Innovation	Providing non-formal education in the fields of ICT, digitalisation, business, innovation and technolo- gy to different target groups	Supply	High
Start-up Mace- donia	Education, ICT, creative industries, SMEs, Start Ups and Innovation	Provides support the start-up community and innovation through networking and education	Supply	High
Social Innovation Hub	Education, ICT, creative industries, SMEs, Start Ups and Innovation	Provides a variety of programmes and trainings, fosters social entre- preneurship and cooperation	Supply	Low
Centre for Tech- nology Transfer and Innovations – FEIT and INNOFEIT (opened by the Faculty of Electri- cal Engineering and Information Technologies)	Education, ICT, innovation	Provides relevant education and connects academia, the students and the industry	Supply	High

Institution/organi- sation	Strategic/emerg- ing industry link	Role of stakeholder	Supply/de- mand side	Potential influence
Academic commu- nity responsible of developing IT and ICT knowledge in higher educa- tion (Technology and Metallurgic Faculty Skopje, Electro-Engineer- ing Faculty Skopje, Information Tech- nologies Faculty Skopje, Machine Engineering Facul- ty Skopje)	Education, ICT, Start Ups and Innovation	Develops relevant ICT skills and knowledge in higher education required for future development of the industry and enables network of relevant stakeholders	Supply	High
Foreign Investor Council	ICT, large com- panies, public administration	Provides support to business community through networking and dialogue	Supply	Medium
American Cham- ber of Commerce	ICT, large com- panies, public administration	Provides support to business community through networking and dialogue	Supply	Medium

Key target groups overview

Based on the analysis of the available strategic documents, the identified strategic and emerging industries and sectors, as well as the identified key stakeholders, the following key target groups have emerged as the ones to be assessed in the Republic of North Macedonia:

- Public administration employees (special attention may be given to employees dealing with e-government, e-services and healthcare);
- HR experts / managers from the identified strategic and emerging industries and sectors;
- In case education is a sector to be assessed the target group will include: Teachers and professors (elementary schools, high-schools and higher education institutions); Youth

 elementary schools pupils, high-school pupils and students;
- Domain experts from the identified strategic and emerging industries and sectors;
- Employees, owners and executives in the SMEs operating within the identified strategic and emerging industries and sectors;
- Founders and employees of start-ups from the identified strategic and emerging industries and sectors (especially the ones not dealing with technology as a priority);
- Women (capable of work according to official methodologies), especially within the identified strategic and emerging industries and sectors;
- Vulnerable groups (minorities and people with disabilities).

Key takeaways and findings

- · The implementation of e-government is the focus of public administration. There are clear strategies and action plans in place and implementation is underway.
- Digitalisation of education was in focus, and with COVID crisis it was forced to be fully implemented.
- COVID crisis has caused the emergence of E-commerce, which has spread across industries, absorbing mostly SMEs, manufacturers of food, clothing and other consumer goods.
- Cyber security is recognised as a priority and there is a strategy and action plan in place, but there is no sufficient awareness about it in the implementation phase.
- There are many initiatives linking higher education, ICT, innovation and start-up, increasing start-ups ecosystem. However, there is no official strategy by the Government to support it on larger scale.

SERBIA

General information and overview

Three basic indicators which provide a general overview of the current level of overall digital readiness for a specific economy are: level of internet usage, level of internet access in the households and level of overall digital skills. According to official Eurostat data³⁹, the percentage of individuals who have used internet at least once in 12 months in Serbia was 79% in 2019, increasing from 75% in 2018 and 71% in 2017. This percentage represents a medium value among the Western Balkan economies. Eurostat data¹⁰⁰ also shows that the percentage of households with internet access in Serbia was 80% in 2019, solidly increasing from 73% in 2018 and 68% in 2017 which again rates as a medium value among the Western Balkan economies.

Additionally, according to official Eurostat data¹⁰, level of digital skills for individuals in Serbia is high compared to other economies in the Western Balkans, and close to the levels found in the European Union member states. Data within this area is relatively poor and it can be found only for the years 2017 and 2019. Looking at the percentage of individuals with basic or above basic digital skills, Serbia ranked the highest among the Western Balkan economies in 2019 - there were 46% of individuals within this category. Comparatively, the EU average was 57%. The percentage of the ones with basic digital skills was 26%, while the percentage of individuals with above basic digital skills is the highest for the Western Balkan economies - 20% of individuals in Serbia belonged to this category in 2019. Individuals classified as having low digital skills accounted for 31% in 2019, compared to the EU average of 29%, and this is the lowest percentage among the Western Balkan in the mentioned year. Percentage of individuals who have above basic software skills is the second highest in the Western Balkan and stood at 29% in 2019. Comparatively, the EU level was at 39%.

Another indicator which is important to the development of digital skills is their embeddedness in the areas of education, training and overall labour market. Balkan Barometer Analytical Report on Public Opinions 2020 finds growing awareness of digitalisation's potential by region's residents. While still relatively modest, the number of respondents pursuing training in information and communications technologies has grown steadily.102 In Serbia, 41% use the internet for education, and this is the highest percentage among the Western Balkan economies. Most usual topics of practice in information technology are specific software applications for work, data analysis, social media and other fields related to the use of computers, software and applications. The most frequent learning method is training provided in the workplace and free online training. The RCC Balkan Barometer Business Opinion Report 2020 points out that employment and education are areas whose importance will grow over the next period. The report highlights that for 20% of companies from Serbia digital skills are very important (second lowest among Western Balkan economies), while 58% of companies state that digital skills are somewhat important (the highest among the economies).

Broader ecosystems which could be considered as drivers of digitalisation development in any economy are the SME and start-up ecosystems. SMEs dominate the Serbian business economy, accounting for 99% of all enterprises, according to the OECD data¹⁰⁴. Namely, in 2018, SMEs employed more than 65% of the labour force and accounted for 57.4% of total gross value added and for 37% of total exports. Sector-specific data indicates that most SMEs belonged to the trade sector (26.0%), followed by the manufacturing sector (15.4%), professional, scientific and innovative activities (12.8%), and transportation and storage (10.0%).

According to Digital Serbia Initiative research "Start-up Scanner"¹⁰⁵, Serbian start-up ecosystem is in its first development stage, known as the activation phase. According to Start-upGenome's research Serbia has between 200 and 400 start-ups and the ecosystem's value is almost €300 million. Most Serbian start-ups are operating in the following fields: Enterprise solutions, AI, Big Data and Analysis, Gaming, Smart City and Blockchain and Crypto. Start-up Genome has recognised Blockchain and Gaming as the highest potential subsectors. The Serbian start-up ecosystem is still small in size, resources, and start-up experience, but is one of the fastest growing compared to other ecosystems in the same stage. The primary customers of Serbian start-ups are most commonly businesses (57%) and consumers (41%). Serbian start-ups target the global market more often, only 22% are targeting domestically or regionally (Serbia 11% - former Yugoslavia 11%), whereas total of 69% are focused on western markets (US (37%), Europe (26%), UK (5%) and Canada (1%)) and 6% of start-ups define their market as global.

⁹⁹ https://ec.europa.eu/eurostat/databrowser/view/ISOC_CI_IFP_IU/default/table

¹⁰⁰ https://ec.europa.eu/eurostat/databrowser/view/ISOC_CI_IN_H/default/table

¹⁰¹ https://ec.europa.eu/eurostat/databrowser/view/ISOC_SK_DSKL_I_custom_355577/default/table

¹⁰² RCC Balkan Barometer, Public Opinion, Analytical Report, 2020 (https://www.rcc.int/download/docs/2020-06-Balkan-Barometer-Public-Opinion_final.pdf/bf27f9fc10de8a02df9db2b60596f0cd.pdf)

¹⁰³ RCC Balkan Barometer, Business Opinion, Analytical Report, 2020 (https://www.rcc.int/download/docs/BB2020_Business.pdf/c9831b5b9c198991f8da4efcf20bf13a.pdf)

¹⁰⁴ https://www.oecd-ilibrary.org/sites/54da3754-en/index.html?itemId=/content/component/54da3754-en

¹⁰⁵ https://www.dsi.rs/en/startup-scanner-2019/

Strategic documents overview

There are many strategic documents that to a greater or lesser extent relate to digital skills. Two Ministries have competence over the implementation of strategic documents adopted by the Government of Serbia: the Ministry of Trade, Tourism and Telecommunications (MTTT) and the Ministry of Education, Science and Technological Development (MPNT).

Strategy for the development of digital skills in Serbia for the period from 2020 to 2024¹⁰⁶ is a strategic programme which regulates in full the development of digital skills of the population in order to use the potential of modern information and communication technologies to improve the quality of life of all citizens, increase employment, work efficiency and economic growth of society. Timeframe is 4 years and MTTT prepared a Proposal of Action Plan for implementation of the Strategy for period 2021-2022. Public debate was conducted in April 2021. It is expected that the Action Plan will be adopted in Q2 2021.¹⁰⁷ Objectives of the Serbian Strategy are the following:

- 1. Improving digital competencies in the education system
- 2. Improving basic and advanced digital skills for all citizens
- 3. Developing digital skills in relation to the needs of the labour market
- 4. Lifelong learning of **ICT professionals**

The Strategy mission is to improve the system that enhances citizens' digital skills by developing computational thinking, providing the skills necessary for daily life and developing a successful career in the digital economy, as well as providing the conditions for further advancement of knowledge and skills of ICT professionals. Research indicates that there will be more and more jobs globally in the coming years for people with advanced digital skills, with a tendency to accelerate.

Besides education, citizens, labour and ICT experts as main target groups, the Strategy also recognises women, children and youth, people with disabilities, consumers, entrepreneurs and public administration as additional target groups. In the process of preparation, the Strategy did not conduct sector analysis or prioritised sectors which would need support by improving digital skills. However, preparation of the Strategy included several relevant studies: the first with the aim to recognise digital competencies required for different sectors (areas of work) and job categories (conducted via guestionnaire), the second analysing demand for digital skills on labour market (conducted via job posting data analysis) and the third Comparative Analysis of International Experiences and Good Practices in Child Online Safety Policies and Empowerment of Children as They Explore the Digital World prepared by UNICEF, Serbia.

The main conclusions of the first study were: (1) the competencies required at the advanced or expert level in all areas of work include the use of internet technologies for communication, information search and use of digital content in a legal and ethical manner; (2) no digital competency is irrelevant and superfluous, no matter of the work area or job category. The guestion only refers to the proper level needed, with the relatively guick tendency of raising the requirement ranks in the years to come.

The second study, conducted via analysis of 100.000 job postings in the period from 2013 to 2019, concluded that there is a raise in requests for digital skills on all levels. According to the study, some of the sectors which have higher demand for digital skills are IT, finance, trade, pharmacy, administration, engineering and health. The Study concluded that the required level of digital skills is highest for professionals, then clerical (administrative) jobs while the lowest level of digital skills is needed for operational jobs (the same conclusion was drawn by the first study).

Other strategies under the jurisdiction of MTTT are focused primarily on the development of information technology (Strategy for Development of Information Technology Industry 2017-2020¹⁰⁸), information society (Strategy for Development of Information Society up to 2020¹⁰⁹) and information security (Strategy for Development of Information Security 2017-2020¹¹⁰) and relate to the period up to 2020. These strategies do have certain goals and measures regarding education and strengthening of human resources targeting citizens, industry and public administration. Although these strategies are not in force any more, the MTTT prepared a Proposal of Strategy for Development of Information Society and Cyber Security 2021-2026 with Action Plan for its implementation for the period from 2021 to 2023.... The Strategy for Development of New Generation Networks 2023¹¹² states that there is a huge shortage of digital skills in Serbia on all levels and proclaims development of digital skills as a specific goal. The fields identified are the same as those in Digital Skills Development Strategy: education, citizens, labour and ICT experts. Finally, the Programme for Empowerment of Women in Information and Communication Technologies for the period from 2019 to 2020¹¹³ adopted by the MTTT envisages programme measures and activities whose implementation should contribute to reducing the gender gap in the digital sector and improving the participation of women in ICT sector.

The strategic documents under the jurisdiction of the MTTT primarily relate the education of children and adults. The analysis of the mentioned strategic documents identified the following priorities and goals: (i) ensuring high guality of education in primary and secondary schools (ii) defining IT equipment in schools, (iii) introducing compulsory IT subjects in primary and secondary schools, and work in specialised IT departments, (iv) developing different models to support professional development of teachers to implement new educational programmes and training all teachers to use **ICT in teaching** or its preparation (v) creating conditions for development of education and training programmes that would meet requirements regarding knowledge and skills identified for the target groups of adults, which also includes programmes that acquire information and communication skills.

¹⁰⁶ https://mtt.gov.rs/en/download/Strategy%20of%20Digital%20Skills%20Development%20in%20the%20Republic%20 of%20Serbia%20for%20the%20period%202020-2024.pdf

¹⁰⁷ https://mtt.gov.rs/saopstenja-najave/javna-rasprava-o-predlogu-akcionog-plana/

¹⁰⁸ https://mtt.gov.rs/en/download/Strategy%20on%20Development%20of%20Information%20Technology%20Industry%20for%20the%20period%20from%202017%20go%202020.pdf

¹⁰⁹ Strategy for the Development of the Information Society up to 2020 (http://www.srbija.gov.rs/extfile/sr/135791/strategija_razvoja_informacionog_drustva0288_cyr.zip)

¹¹⁰ https://mtt.gov.rs/en/download/3/Strategy.pdf

¹¹¹ https://mtt.gov.rs/saopstenja-najave/javna-rasprava-4/

¹¹² https://mtt.gov.rs/download/3/2A_Strategija%20razvoja%20mreza%20-%202023.pdf

¹¹³ https://www.pravno-informacioni-sistem.rs/SIGlasnikPortal/eli/rep/sgrs/vlada/drugiakt/2019/18/1/reg

The overall goal of the Strategy for Scientific and Technological Development of Serbia for the period from 2016 to 2020 - Research for Innovation¹¹⁴, under the competence of the MPNT, is to improve the efficiency and effectiveness of scientific and research systems. In addition to the overall goal, the Strategy focuses on six specific objectives out of which the particularly relevant is "Ensuring the excellence and availability of human resources for science and industry and social activities". A new Science and Education Strategy is currently being prepared and it will merge science and education into one strategic document. In 2015, the Autonomous Province of Vojvodina adopted the Smart Specialisation Programme in Research and Innovation for the period from 2015 to 2020¹¹⁵. The identified priorities of the Regional Programme are: agricultural production and food industry, information and communication technologies, metal industry and tourism. At the end of 2019, the Strategy for Development of Artificial Intelligence¹¹⁶ in Serbia for the period from 2020 to 2025 was adopted. The Strategy has five specific objectives: education, science and innovation, economy based on AI, public sector services and ethical and secure AI. These specific objectives should contribute to the overall objective of the Strategy: the use of artificial intelligence in the function of economic growth, employment and better quality of life. The specific objective no. 3 focuses on SMEs, health, agriculture, transport and smart cities.

The overall goal of the new Industrial Policy Strategy 2021-2030¹¹⁷ is to raise competitiveness of Serbia's Serbia with a focus on industry-led development, which involves advanced production and high value-added services, based on the achievements of the Industrial Revolution 4.0. There are five specific objectives out of which the first two are relevant for digital skills: raising the technological level of the industry and its transformation towards digitalisation and automation, and increased contribution of scientific and research solutions in the process of development and digitalisation of the domestic industry.

The **creative industries** do not have an umbrella Strategy that regulates their development and strategic framework, but the Government has recognised the creative industries as one of the prioritised growing sectors of the economy and established the Creative Industries Council in 2018. Upon the initiative of the Prime Minister of Serbia and upon the proposal of the Creative Industries Council, a National Platform Serbia Creates¹¹⁸ was established in 2019. According to Serbia Creates, the creative industries in the Serbian economy are contributing between 3.4 and 7.1% to GDP (depending on whether creative industries are defined in a narrow or a broader sense), growing faster than the rest of the economy (sectoral GVA increased by 16.4% between 2014 and 2016) and has over 30,000 registered businesses, mostly SMEs, which employ over 100,000 people - 70% of whom are 25-44 years old and majority with university degree.

Strategy for Supporting the Development of Small and Medium-sized Enterprises, Entrepreneurship and Competitiveness for the period from 2015 to 2020¹¹⁹ focuses on conditions for SMEs operations, and the infrastructure to support start-up companies developed through the establishment of incubators, start-up centres and science technology parks, as well as through the establishment of financial support programmes through grants.

The Smart Specialisation Strategy¹²⁰ is an important instrument for improving the innovation and research ecosystem in Serbia, as well as for the development of innovation and knowledge-based economy. The priority areas identified through the preparation of this document, which represent competitive advantages for Serbia and as such require further investments, include information and communication technologies, food for the future, creative industries, machines and production processes of the future, etc. The Strategy recognises IT industry as the fastest growing industry in Serbia, with a potential to develop own sophisticated software solutions and services thanks to the growing number of technology start-ups, entrepreneurial spirit and growing interest of young people in IT science. When it comes to **agriculture**, the changing habits of modern consumers dictate the demand for high quality and diverse products. Machinery and manufacturing, as well as creative industries are recognised as priority sectors. Key measures of the Strategy include cross-sectoral cooperation, modernisation of education system, increase in innovation capacities of local businesses, and cooperation between research and business sectors. The Smart Specialisation Strategy identified the following 6 priority areas:

Vertical priority areas:

- 1. Information and Communication Technologies
- 2. Food for Future
- 3. Creative Industries
- 4. Future Machines and Manufacturing Systems

Horizontal (supporting) areas:

- 5. Energy Efficient and Eco-smart Solutions
- 6. Key Enabling Technologies (KET) and Emerging Technologies

Strategic / emerging industries overview

Based on the analysis of the available strategic documents, as well as the available body of data and information from different statistical databases and studies, the following strategic and emerging industries and sectors have been identified in Serbia:

- ICT industry
- Key Enabling Technologies
- Creative industries
- Agriculture and food production
- Machinery, mechanical appliances and electrical equipment
- Auto, railway and aviation industry

57/

¹¹⁴ https://kg.ac.rs/Docs/Strategija-engleski-jezik.pdf

¹¹⁵ http://www.budzet.vojvodina.gov.rs/wp-content/uploads/2016/01/RIS3final02.04.15..pdf

¹¹⁶ https://www.srbija.gov.rs/tekst/en/149169/strategy-for-the-development-of-artificial-intelligence-in-the-republic-of-serbia-for-the-period-2020-2025.php

¹¹⁷ https://privreda.gov.rs/wp-content/uploads/2020/05/Industrijska-Strategija-Vlade-Srbije-F01.pdf

¹¹⁸ https://www.serbiacreates.rs

¹¹⁹ http://www.privreda.gov.rs/wp-content/uploads/2017/01/Strategija-I-Plan_eng_poslednje.pdf

¹²⁰ https://pametnaspecijalizacija.mpn.gov.rs/wp-content/uploads/2020/09/Smart-Specialization-Strategy-of-the-RS-forthe-period-2020-to-2027.pdf

DIGITAL SKILLS NEEDS AND GAPS IN THE WESTERN BALKANS - SCOPE AND **OBJECTIVES FOR A FULLY-FLEDGED ASSESSMENT**

- · Chemical, Plastic, Rubber, Textiles, Metals, Wood and Stone industry
- Manufacturing
- Construction
- Green sector (especially renewable energy and energy efficiency)
- Public administration / E-government / E-services
- SME sector
- Entrepreneurship/start-up sector
- Healthcare
- Services Professional Services

Using the framework developed for this study for readjusting identified industries into unified industry categories of industries and sectors across the Western Balkan region, as well as supplementing the desk review findings with inputs received through interviews with relevant stakeholders in the economy, the following prioritisation table has been developed for Serbia:

Strategic / emerging industry or sector	Total score	Priority	
Creative industries	20 points - 100%	1	
Electrical equipment	16 points - 80%	2	
Manufacturing and processing	16 points - 80%	2	
Tourism, accommodation and related services	16 points - 80%	2	
Agriculture, food and beverage (organic food produc- tion, standard food production, fishery, wine production, agriculture)	15 points - 75%	5	
Healthcare	14 points - 70%	6	
Energy	13 points - 65%	7	
Telecommunications*	13 points - 65%	7	
Transport - auto, railway, aviation	12 points - 60%	9	
Construction	11 points - 55%	10	
Heavy industry	11 points - 55%	10	
Banking and finance*	11 points - 55%	10	
INDUSTRIES-ENABLERS	Comment		
ICT – software development and outsourcing	Enabler and accelerator for digitalisation of other industries		
E-commerce	Enabler and accelerator for digitalisation of other industries		
SME, Start-ups, Entrepreneurship, Innovation	Enabler and accelerator for digitalisation of other industries		
OUTLIER SECTORS/Target Group	Comment		
Public administration, e-Government	Strategic sector for accelerating digitalisation on a nation-wide scale		
Education	Strategic sector for accelerating digitalisation on a nation-wide scale		

*Due to its high level of digital maturity it is seen more as an industry supporting digitalisation development

Key stakeholders overview

Based on the analysis of the available strategic documents, as well as the identified strategic and emerging industries and sectors, the following key stakeholders have been identified in Serbia:

Institution/organi- sation	Strategic/emerg- ing industry link	Role of stakeholder	Supply/de- mand side	Potential influence
Government of Serbia - Offie of the Prime Minister	All (ICT, Creative Industries)	Body of executive authority in Montenegro	Both	High
Ministry of Trade, Tourism and Tele- communications	ICT and Digital Skills, Trade, eCommerce and Tourism	Preparation and development of strategic and planning documents in the field of ICT and digital skills, trade and tourism	Supply	High
Ministry of Culture and Media	Media and Cre- ative Industries	Preparation and development of strategic and planning documents in the field of media and creative industries	Supply	Medium
Ministry of Educa- tion, Science and Technology	Education and Science	Preparation and development of strategic and planning documents in the field education and science	Supply	High
Ministry of Econ- omy	Industry, SMEs	Preparation and development of strategic and planning documents in the field of economy	Supply	High
Ministry of Agri- culture	Agriculture	Preparation and development of strategic and planning documents in the field of agriculture	Supply	Medium
Ministry of Health	Healthcare	Preparation and development of strategic and planning documents in the field of health	Supply	Medium
Ministry of Public Administration	Public Administra- tion, e-government	Preparation and development of strategic and planning documents in the field of Public Administration and e-government	Supply	High
Government Office for IT and eGov- ernment	Public Administra- tion, e-government	Implementation in the field of e-government	Supply	High
National Academy of Public Adminis- tration	Public Administra- tion, Education	Education in a field of public ad- ministration	Supply	High
National Employ- ment Service,				
Agency for Qualifi- cations and Sector Skills Councils, Education Quality Evaluation Insti- tute	Employment, Education	Education and improvement of skills of labour in order to match demand of the employers	Supply	High

DIGITAL SKILLS NEEDS AND GAPS IN THE WESTERN BALKANS - SCOPE AND **OBJECTIVES FOR A FULLY-FLEDGED ASSESSMENT**

Institution/organi- sation	Strategic/emerg- ing industry link	Role of stakeholder	Supply/de- mand side	Potential influence
Business associ- ations (Serbian Chamber of Com- merce, American Chamber of Commerce Serbia, Foreign Investors Council, NALED, E-commerce Asso- ciation of Serbia)	ALL - SME	Improving the business and economy environment, improving entrepreneurship	Demand	Low
Start-up and creative industry community (IT incubators and ac- celerators: SEEICT - StartIt Impact Hub, Marsh Open Space, ICT Hub, Business Incuba- tor Novi Sad, Busi- ness Incubator of Technical Fac- ulties Belgrade, Fabrika in Sombor, Pomak coworking Zaječar, Infostud HUB Subotica, DigitalnaSrbija, Nova Iskra, Mokrin House)	All - ICT, SME, Creative Industry	Improving business environment and capacities of SMEs, ICT and creative industries	Both	High
Academia, formal and non- formal education institu- tions.	All	Providing education in the fields of ICT, digitalisation, business, economy, technology to different target groups	Supply	Medium

Institution/organi- sation	Strategic/emerg- ing industry link	Role of stakeholder	Supply/de- mand side	Potential influence
Clusters: (Automo- tive Cluster of Ser- bia, Belgrade, ICT Network, Belgrade, Cluster of Fashion and Clothing Industry of Serbia, Belgrade, Panno- nian Bee Cluster, Novi Sad, Cluster of the Tourist Microregion of the City of Sremska Mitrovica, Srems- ka Mitrovica, Srems- ka Mitrovica, Cluster of Health, Wellness and Spa Tourism of Serbia, Belgrade, Niš Clus- ter of Advanced Technologies, Niš, Business Association ICT Cluster of Central Serbia, Kraguje- vac, Vojvodina ICT Cluster, Novi Sad, Vojvodina Or- ganic Agriculture Cluster, Novi Sad, Vojvodina Metal Cluster, Temerin)	All	Improving business environment and capacities of various sectors	Demand	Medium
International actors (UNDP, GIZ, British Council, Unicef, USAID, EU Delegation Serbia)	All	Improving business environment, education and digital skills	Supply	HIGH
Cultural institu- tions: libraries, museums, archives, institutes for protection of cultural heritage	Tourism, Creative Industries	Holders of cultural heritage which could be digitised and used in different contexts.	Demand	Low

Key target groups overview

Based on the analysis of the available strategic documents, the identified strategic and emerging industries and sectors, as well as the identified key stakeholders, the following key target groups have emerged as the ones to be assessed in Serbia:

• HR experts / managers from the identified strategic and emerging industries and sectors;

- · Domain experts from the identified strategic and emerging industries and sectors;
- Employees, owners and executives in the SMEs operating within the identified strategic and emerging industries and sectors;
- In case education is a sector to be assessed the target group will include: Teachers and professors (elementary schools, high-schools and higher education institutions); Youth

 elementary schools pupils, high-school pupils and students;
- Public administration employees (special attention may be given to employees dealing with e-government, e-services and healthcare);
- Founders and employees of start-ups from the identified strategic and emerging industries and sectors (especially the ones not dealing with technology as a priority);
- Women (capable of work according to official methodologies), especially within the identified strategic and emerging industries and sectors;
- · Vulnerable groups (people with disabilities);
- · Consumers.

Key takeaways and findings

- Digital Skills Strategy focuses on education, citizens, labour and ICT experts in accordance with European Digital Competence Framework which assesses digital competencies in different domains (work, education, entrepreneurship, citizenship). Additional target groups are women, children and youth, people with disabilities, consumers, entrepreneurs and public administration. As a comprehensive strategic document, the Strategy includes sector of commerce, including ICT sector and issues related to the labour market. Bearing in mind that digital skills development is crucial for further development of various sectors – agriculture, energy sector, healthcare, etc. – it is expected that the relevant strategic documents in the mentioned fields also include goals, measures and activities related to digital skills development.
- Serbia enacted numerous strategies and programmes in the fields of IT, Creative Industries, Information Society, New Generation Networks, Education, Artificial Intelligence, etc., which are relevant for digital skills but mainly without prioritisation of sectors.
- Smart Specialisation Strategy is relevant because it provides a good and relevant example of sector prioritisation.
- · SMEs dominate the Serbian economy's business sector.
- · Increasing and vibrant start-ups ecosystem.
- Depopulation problem.

4. FINAL CONCLUSION

Based on the data collected through desk research, information and insights produced by using the methodology for assessment as defined in Part I, Section 2 "Methodology used for the analysis" as well as the feedback received from each Western Balkan economy, the following sectors/industries were identified as potentials to conduct a fully-fledged assessment of digital skills gaps and needs:

1. Public administration;

and the following industries:

- 1. Tourism, accommodation and related services;
- 2. Agriculture, food and beverage;
- 3. Creative industries.



PART II:

METHODOLOGICAL FRAMEWORK FOR A FULLY-FLEDGED ASSESSMENT OF DIGITAL SKILLS NEEDS AND GAPS IN THE WESTERN BALKANS

I. INTRODUCTION

Digitalisation of economies provoked by technological development leads to transformation of every sector - public, business or civil - changing workplaces and requirements toward employees' profiles on the labour market. As it is said, new technology "has strong potential to disrupt productive sectors and markets" (CSTD, 2018, 2).

Digital skills are becoming a prerequisite for performing most of the contemporary jobs. Nevertheless, some jobs are becoming more digitalised than others and some industries are recognised as being strategically more important to digitalise, others are emerging and require new technologies to support their performance. It creates potential gaps in some sectors and locations concerning employees' competencies and requirements for their up-and re-skilling.

The Digital Agenda for Europe 2020 (European Commission, 2020) sees digital competence as one of the key competencies for knowledge-based society. This competence is an inevitable part of every list of future workforce skill forecasts.

Economies of the Western Balkans are not excluded from this process. However, they have their own specific characteristics concerning industries more or less affected by technological changes, depending on the market, economy and strategy of each economy. These characteristics were outlined in more details in Part I of this document for each economy.

When considering the perspective of digital skills development, Balkan Barometer 2020¹²¹ gives interesting data of growing awareness of digital skills training needs. Statistics say that Montenegro has the highest number of respondents engaging in IT training, while respondents in Albania are most willing to invest in their further IT education. Not so satisfying fact is that the most training is for computer, software and application usage (mostly in the Republic of North Macedonia), followed by social media training, data analysis and database management. Montenegro has the highest rate of more specialised training choices (online marketing data analysis, social media and programming languages), while in Serbia skills on job related applications are acquired through training.

II. CONCEPT OF THE FRAMEWORK -THEORETICAL BACKGROUND

1. Digital Skills definition

There are many different yet related and comparable conceptions found in literature that refer to the ones capability to use different digital tools for wide purposes, as well as for their job performance. Ala-Mutka (2011) provides very comprehensive overview of terms used to describe digital skills and competencies of a user.

Digital literacy is the "ability to access, manage, understand, integrate, communicate, evaluate and create information safely and appropriately through digital technologies for

employment, decent jobs and entrepreneurship. It includes competencies that are variously referred to as computer literacy, ICT literacy, information literacy and media literacy" (Law et al., 2018). E-skills as the concept prevalently used by industry refer to effective use of software tools supporting business functions within industry (Ala-Mutka, 2011).

Less specific definition referring to digital competence is provided in Ferrari's (2012) and Torres-Coronas & Vidal-Blasco (2011) conceptions, where he former covers wide aspect of living in digital society and the latter focuses on the ability to use information technologies. Ferrari says that it is the "confident, critical and creative use of ICT to achieve goals related to work, employability, learning, leisure, inclusion and/or participation in society" (2012, 3). Others, for the purpose of relevant definition, see digital competencies as the "ability to understand and express by making analytical, productive and creative use of the information technologies and social software to transform information into knowledge" (Torres-Coronas & Vidal-Blasco 2011, 62).

European Parliament and the Council¹²² defined it in 2006: "digital competence involves the confident and critical use of Information Society Technology (IST) for work, leisure and communication". It is underpinned by basic skills in ICT: the use of computers to retrieve, assess, store, produce, present and exchange information, and to communicate and participate in collaborative networks via internet.

When it comes to the skills and knowledge, Ala-Mutka (2011) divided them into instrumental (operational and medium related) and advanced ones (media application, strategic and for personal purposes) with attitudes that might be intercultural, critical, creative. autonomous and responsible, which can be recognised as part of different well-known conceptions.

In the context of work, Oberlander (2020) and colleagues propose the concept of digital competencies defining them as: "set of basic knowledge, skills, abilities, and other characteristics that enable people at work to efficiently and successfully accomplish their job tasks regarding digital media at work" (2020, 5). Adopting this perspective, the measuring of digital competence represents various capabilities of a person to solve problems in an authentic context using digital technologies (Laanpere, 2019, 11). First step is to decide about conceptual framework to be extensive, inclusive and flexible enough to enable adaptation for different target groups and contexts. Some guidelines are given in the Digital Skills Toolkit¹²³ that provides help to particular economies in order to define their own strategies of digital skills upgrading. By digital skills they assume the "combination of behaviours, expertise, know-how, work habits, character traits, dispositions and critical understandings"¹²⁴, developed on three levels (basic, intermediate and advanced).

In other sources, a distinction is made between knowledge, skills and competencies. Knowledge is defined as "a set of facts, principles, theories and practical knowledge within the field of work or learning". Skills refer to "the ability to apply this knowledge", while competence is considered to be "the demonstrable ability to use all knowledge and skills for personal well-being". Therefore, digital skills should be viewed more as practical and measurable outcomes of media, information and digital literacy. Digital literacy models include knowledge, skills and competencies. In the literature taken into consideration, digital skills are defined more as a practical, measurable application of certain knowledge and skills in the use of digital, while digital competencies are considered as the ability to apply this knowledge and skills in different life contexts, from personal to professional. In this sense, digital literacy is a set of awareness, practical skills and competencies necessary for users to access, understand, evaluate, share with others and create digital content, in a planned and applicable manner, in order to meet personal and professional goals.¹²⁵

2. Digital skills' conceptual frameworks

Ferrari (2012) says that digital competence framework is: "an instrument for the development or assessment of digital competence according to a set of criteria, which establishes descriptors of intertwined competencies aimed at enhancing the digital literacy of a specific target group".

There are different methodological approaches for assessing digital competencies and skills of citizens generally and employees in particular. See Sparks and colleagues (2016).

There are conceptions that, basically, distinguish general aspects of using digital tools for work and aspects that are relevant and specific for concrete domain of work. It is possible to make difference between (1) generic ICT skills (and attitude toward adopting technological advances), (2) technical and professional (industry-specific), and (3) complementary ICT soft skills (digital entrepreneurship, for example) (ILO, OECD, 2018).

Some methodological frameworks integrate many aspects into one. For example, International Labour Organisation and International Telecommunication Union (ITU) differentiate (1) basic digital skills related to simply usage of technologies, (2) advanced digital skills covering programming knowledge, (3) soft skills applied through digital tools, i.e. communication, leading, and (4) digital entrepreneurship (online market research, financial platforms) (According to CSTD, 2018).

One comprehensive model of digital skills' classification recognises the importance to make a difference between digital skills needed for ICT professionals and for other categories of employees and categorise it into two levels (Di Maggio et al., 2004). Digital skills for all other occupations are at the level of adoption (digital literacy and usage of technological devices and services) (1) and generic use (2), while ICT professionals need to be able to use them creatively and to adapt existing technologies, (3) and create a new one (4).

Interesting model based on content analysis of different studies is given in Oberlander's (2020) study where he tried to create a dynamic framework based on clustering different frameworks and approaches found in large number of researches. He extracted 25 clusters of competences that might be useful for creating a framework.

One relatively influential framework for assessing digital competencies in different domains (work, education, entrepreneurship, citizenship) named the European Digital Competence Framework is conceived by Joint Research Centre (JRC). The idea was to develop one conceptual model based on empirical studies that can provide the structure to study digital competence in real situations and across different contexts.

¹²² https://europa.eu/epc/publications_en

¹²³ Digital Skills Toolkit - ITU. www.itu.int > 2018-Publications > BDT-2018 > E...

¹²⁴ Broadband Commission for Sustainable Development (2017). Working Group on Education. Digital skills for life and work, 4. https://broadbandcommission.org/working-groups/education/

¹²⁵ Development of digital skills and competencies: A brief overview of the state of 13 digital literacy models, Katalina Jordake, Ilse Marjan, Dorin Balden, Studies in Media, Innovation and Technology, University of Vrije, Belgium, p. 65, available at the link: https://www.nb.rs/view_file.php?file_id=5610

The current version of DigComp framework (DigComp2.1) (Carretero, et al., 2017) includes 21 competencies organised in 5 areas of competences: (1) information and data literacy, (2) communication and collaboration, (3) digital content creation, (4) safety, and (5) problem solving. These competencies are assessed at eight levels of proficiency: 2 foundation levels, 2 intermediate levels, 2 advanced and 2 highly specialised levels, combining the criteria of task complexity (simple, well-defined, non-routine tasks, complex), demonstrated autonomy (with guidance, independent, being able to guide others) and cognitive domain (remembering, understanding, applying, evaluating, creating).

The advantages of this model are that it is well developed, widely accepted and offers general case and illustrations of usage (knowledge, skills and attitudes applicable to each competence) enabling researchers to develop their own models and adapt them for different purposes, as INTEF (National Institute of Education Technologies and Teacher Training), for example, did (Kalentrić, et al., 2017) for teachers.

Besides the development of suitable framework and defining digital skills operationally, there is a problem of differentiating levels of proficiency and appropriate scale. For example, in the ESafetyKit project (http://www.esafetykit.net) there are not only different levels that matter but there are also three different criteria according to which differentiation is attained. The first criterion considers the maturity, the second one is about the width or depth of the application-related content (*an increaseed number of applications that a learner is able to use, and an ability to use more commands/functions within application*) and the third one seems to be the most relevant for this study, the increase of cognitive complexity of the activity (KNOW-USE-CREATE dimensions).

3. Measuring digital skills

When measuring constructs, at least four aspects should be taken into consideration: **the validity of the instrument, its reliability, objectivity and selectiveness**. First, validity should be guaranteed grounding the instrument on actual behaviour (extracted from the experience of employees in relevant domains) and putting it in the wider theoretical and methodological framework. Reliability, at least internal, is based on the internal consistency of the scale and adequate factorial structure representing different indicators. The intention in this study was to provide objectivity through detailed guide for administering the instrument, as well as selectivity, by offering different levels of expertise to choose.

According to Carretero (Carretero, et al., 2017), there are various techniques to measure digital skills: (1) knowledge-based assessment, (2) performance-based assessment, and (3) self-assessment approach. The most valid is to observe someone's performance on concrete task or in laboratory settings (van Deursen et al., 2017), for some purposes procedural and declarative knowledge is important. Self-assessment of one's own skills is economic and useful.

The proposed questionnaires represent the combination of performance and selfassessment approach.

Based on his comprehensive analysis of different models of assessing digital skills, Sparks (2016) gives recommendations for creating an effective digital literacy assessment battery: (1) Define digital competencies as evolving, (2) use real world scenario, (3) measure

cognitive skills rather than technology ones, (4) use minimal and highly familiar technology elements (varying in familiarity), (5) develop automated scoring, and (6) think about giving interpretations (score reports). According to Ala-Mutka (2011), there should be at least two levels of analysis: conceptual level where main areas of digital competencies are operationalised followed by concrete tasks to be carried out by current tools in real work practices.

III. APPROACH USED TO PREPARE THE METHODOLOGICAL FRAMEWORK AND QUESTIONNAIRES

Framework for digital competencies development

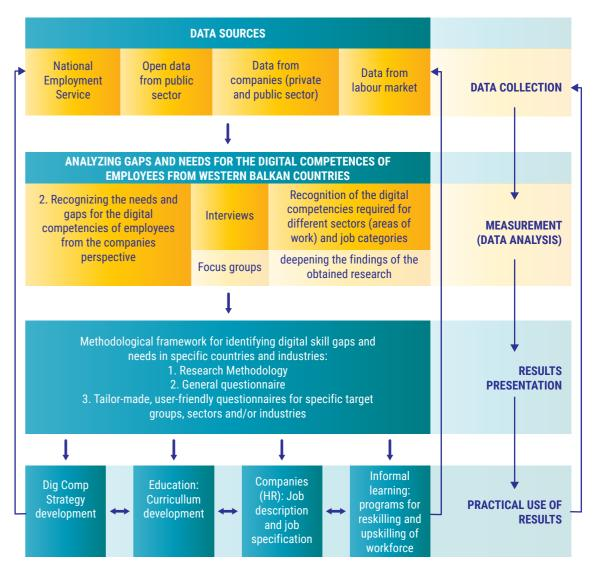


Figure 1: Framework for digital competencies development

III.1. Methods and techniques used

In order to gain insights into strategic and emerging industries in the region and concrete digital skills that these industries cover, data from desk review (identifying the strategic and specific priorities of each economy) and interviews with public policy decision makers were complemented further with the information gathered through focus group with targeted experts from different sectors and economies. Additionally, interviews with professionals from different positions in specific domain of interest were also conducted, with the goal to create tailor-made questionnaires for different industries.

The process of collecting additional information and data to define the methodological framework for identification of digital skills gap and needs so as to adjust digital competency framework for special purposes consisted of three steps:

1. Preparing focus groups meetings

The information from desk research and interviews with stakeholders from the public institutions helped creating the guide for conducting focus group meetings among different targeted economies. Key features considered contain:

- Projected sample approximately 6 (min 5, max 8) HR and domain experts from different sectors (i.e. representatives of organisations in different phases of digital transformation, etc., that are in the continuous contact with workforce in the labour market. Respondents included in the focus groups were requested to have understanding of the digital skills concept, to be acknowledged with the needs for specific digital skills for completing business tasks, to be involved in the process of selection and the assessment of digital skills, to be at managerial position (i.e. line manager, general manager, entrepreneur, HR manager, recruitment specialist, selection and training expert).
- The activity goal to identify the potential indicators and sample of questions for assessing general digital skills gap (in reference to digital skills needs).
- Content of the discussion to be oriented around: (1) areas of digital skills expertise needed, (2) indicators of different digital skills in different areas of application, (3) how to map digital skills gaps.
- · The expected outcome to define structure and content relevant for general questionnaire for assessing the digital skill gap among labour force in specific region.

Key takeaways for the discussions in the focus group:

- Information and data literacy is a competency area that everyone refers to.
- · As very important competency area, everyone identifies the competencies needed for communication and collaboration, at the level of use (intermediate level), and digital content creation (depending on an industry).
- The digital competence is not a question of age or position in hierarchy; it depends on someone's individual engagement.
- Regarding digitalisation, and digital competencies, all participants agreed that there is no difference at the level of economies in the region, not even industry. They believe that the biggest difference stems from the educational profile.

- Digital competencies in the domain of security and safety emerged as recent and important issue, followed by the competencies considering problem solving in digital environment. It is concluded that more investments should be made into development of these two competency areas.
- They are reluctant to recognise the gap in the development of digital competencies within their industry. They all insisted that they are now digitised. It is symptomatic that digital competence that refers precisely to the ability to recognise the gap in the development of digital competencies is the one to be emphasised. All participants confirmed that there is no significant difference in the way work is done in economies in the region, and even in the world (e.g. for a job as a producer, the same competencies are required regardless of the economy in which the job is done).

For more details please see Annex 1 - Focus Group Guide and Annex 2 - Summarised overview of the topics discussed in focus group discussions.

2. Conducting semi-structured interviews

The semi-structured interviews with employees from targeted industries provided the background for preparation of the questionnaires for digital skills development (level of expertise) for specific identified emerging economies in targeted regions.

The goal for the interviews was to identify the specificities for digital competency and skills demand for targeted emerging economy in order to create structure and content of tailor-made questionnaires (mainly for level of expertise) for specific identified emerging economies in targeted regions.

Key takeaways from the interviews:

- Although a company can be highly digitised in the sense that the processes are digitised and that there is technical and technological support, it does not necessarily mean that people working in such companies must have a high level of digital skills
- IT sector has to be seen in a different perspective (has its own uniqueness), as some previous authors also found when developing their frameworks
- The main difference is not in the areas of competences, although some are more relevant for one domain while others are less emphasised in one, and more in other domains, but in the concrete digital tools
- Some digital tools are cross-sectional and used for sometimes different and sometimes same purposes and it seems that lot of tools are used independently of the industry (not industry specific)
- Nevertheless, there are some domain specific tools
- The main difference considering positions and sometimes domains (industries) are in the expected level of expertise
- Digital literacy (searching, sharing, retrieving), tools for communication and collaboration are relevant digital skills for all domains
- Content creation is more important in some domains than others and need to be combined with other expertise and talents

- Safety issues (privacy and data security) becoming more and more important in all domains
- Problem solving is considered to be the most demanding competence and many respondents are still relying on IT support when faced with troubles in functioning
- Nevertheless, they are usually aware of the gaps in skills and have an idea how to improve it
- The motivation for development varies depending on the domains (from start-up and freelancers with more initiative to employees in public sector to whom the acquiring new skills are often imposed)
- The motivation for creative usage of tools is sometimes inspired by the imperfection of the tools they use which are open sourced or trial versions.
- Analysing the differences and similarities between activities and digital tools used by representatives of various industries, it is possible to create a unique digital skills assessment questionnaire that covers more industries. For example, tourism and services have comparable scenarios and purposes of use as e-commerce. Entrepreneurs in production and freelancers in creative industries use different tools (sometimes the same) but the required skills do not vary much, as well as the usage scenarios.

Please see additional details in Annex 4 – Interviews structure and respondents, Annex 5 - Digital tools "discovered" to be used in different industries, Annex 6 - Interview results for digital skills and level of expertise, Annex 7 - Interview results for other sectors and/ or industries (ICT, Energy, Healthcare, and Education).

3. Create instruments and provide methodological guidelines

Two interrelated yet independent instruments were created to assess digital skills needs and potential gap in general (assessment from HR and/or domain experts) and for specific emerging economies (employees' assessment). The final outcome of this step relates to the preparation of the methodological framework and guidelines for administering, evaluating and interpreting results.

IV. PROPOSED CONTENT OF THE QUESTIONNAIRES

IV. 1. Digital competence indicators and related questions

Digital competence indicators are based on Digital Competence Framework defined in the Digital Skills Development Manual (European Commission on Digital Competences). General questionnaire and tailor-made questionnaires are designed upon those indicators of digital skills development. General part of the questionnaires contains the proposed concrete questions as presented in Table 1. These questions are developed by the team of consultants based on the digital competence indicators and represent the practical usage of the digital skills.

Table 1: Digital competence indicators and related questions

DIGITAL COMP	ETENCY INDICATORS	
Competence areas	Competences	
1. Information and data literacy	1.1. Browsing, search- ing and filtering data, information and digital content	Q1: Is to find
	1.2. Evaluating data, information and digital content	Q2: Is matior
	1.3. Managing data, information and digital content	Q3: Ca and co pages)
2. Communication and collaboration	2.1. Interacting through digital technologies	Q4: Is for cor intrane
	2.2. Sharing through digital technologies	Q5. Is age fo Drive
	2.3. Engaging in citi- zenship through digital technologies	Q6: Is lowing nicatio
	2.4. Collaborating through digital technol- ogies	Q7 ls t orative Teams
	2.5. Netiquette	Q8: Do comm employ on diff
	2.6. Managing digital identity	Q9: Is (choos aging o
3. Digital content creation	3.1. Developing digital content	Q10: Is conten .png, .)
	3.2. Integrating and re-elaborating digital content	Q11: Is differe ments macro
	3.3. Copyright and licenses	Q12: Is legal a and lic
	3.4. Programming	Q13: D ming la C #)

PROPOSED QUESTIONS

the employee able to use internet search engines d relevant information.

the employee able to evaluate reliability of inforn found on Internet.

an the employee save and store data, information ontent (exp, text, imagines, music, video, internet s) and retrieve them.

the employee able to use internet technologies ommunication (email, skype, WhatsApp, Viber, iet...).

the employee able to use companies' digital storor sharing information (Dropbox, OneDrive, Google ..)

the employee able to use digital services for folg and participating in digital environment (commuon using forums and social networks...)

the employee able to use digital tools for collabe teamwork (Dropbox, Google Drive, Microsoft s, Trello, Slack...)

oes the employee follow code of conduct and nunication in virtual environment (and does the oyee understand the difference between the rules ferent platforms).

the employee able to manage online identity sing appropriate content in communication, manone or more digital accounts)

s the employee able to create and edit digital nt (text, pictures...) in different formats (.doc, .jpeg, .xlsx, .pdf....)

s the employee using formatting functions within ent tools (e.g. generating letters, merging docus of different formats, using advanced formulas, os, using forms such as WordPress).

s the employee able to use digital content in a and ethical manner, taking into account copyrights censes.

Does the employee use databases and programlanguages (SQL, Ruby, Python, Visual Basic, Java, \

DIGITAL COMP	ETENCY INDICATORS	PROPOSED QUESTIONS
Competence areas	Competences	
4. Safety	4.1. Protecting devices	Q14 Does the employee use different ways to protect digital devices and digital content (antivirus pro- grammes, malware detectors, use passwords to access devices).
	4.2. Protecting personal data and privacy	Q15: Is the employee able to protect personal data and privacy in a digital environment (understands when it is necessary to share personal information with third parties).
	4.3. Protecting health and well-being	Q16: Is the employee able to protect the health and well-being of oneself and others from possible dangers when using digital technologies (e.g. ergonomics, addic- tion risk, cyber violence).
	4.4. Protecting the envi- ronment	Q17 Is the employee able to recognise the impact of using digital technologies on the environment (energy saving, use of electronic documents, cost-effective settings on devices).
5. Problem solving	5.1. Solving technical problems	Q18: Is the employee able to evaluate which technology tools can be used to solve business problems (for ex- ample, preparing a business presentation in ppt or Prezi, working with excel tables).
	5.2. Identifying needs and technological response	Q19: Is the employee able to solve the technical problem encountered during the use of digital technologies and maintain them daily (for example, installing a new ver- sion of the software, changing the password, updating the programme, checking the internet connection)
	5.3. Creatively using digital technologies	Q20: Does the employee use digital technology for knowledge innovation in this domain (online tutorials, online courses, webinars, chatting with colleagues about problems, parts of the experience).
	5.4. Identifying digital competence gaps	Q21: Does the employee know how to identify their own gaps in digital competences and how to improve them.

Similarly, questions are proposed for every emerging industry as per conclusion above tailor-made.

One key question with 4 possible answers is created for each competence and the respective level of competence is assigned. Levels indicate the extent to which this competence is required to be developed for performing a job in a category in the selected field of work/ sector:

- Level 0: One does not recognise a competency or there is no need for it.
- · Level 1: Basic level: One knows that a competency exists and is able to perform with someone's help.
- · Level 2: Intermediate: Is able to use the competency individually to solve simple and already familiar problems.
- Level 3: Advanced level: Knows to use the competency to solve business problems at an advanced level and is able to explain to others or develop a new solution for complex problems.

Please see below the example with a question, related answers and levels assigned for each of them.

Table 2: Example - Competence 1.1. (Browsing, searching and filtering data, information and digital content) and the respective competence level assigned

DIGITAL CO INDICA		QUESTION	ANSWERS	LEVEL ASSIGNED
1. Informa- tion and data	1.1. Brows- ing, search-	Q1: When finding relevant content	A1: It is not necessary to know what digital tool to use	Level 0
literacy	ing and filtering data,	in the digital medium (internet)	A2: It is enough to know how to use search engine by typing in key words	Level 1 - basic
	information and digital content	for performing my job	A3: One should know how to use filters to specify search according to current needs	Level 2 – inter- mediate
			A4: It is expected that one is able to narrow search for specific content	Level 3 - ad- vanced

IV.2. Description of the battery for the questionnaires – the quidelines

WHOM the framework is intended to?

Western Balkan economies to support conducting a fully-fledged assessment of digital skills gaps and needs.

WHO will conduct and administer questionnaires?

This framework is prepared for a specialised team of experts/company able to conduct the assessment in each Western Balkan economy and/or for any interested company throughout the region interested to conduct self-assessment as per their interests.

WHO will be tested?

Domain experts, HR managers, supervisors, and any other employee as deemed needed from each WB economy perspective.

WHY is this application created?

To be user friendly and provide support to (i) assess digital skill gaps, (ii) identify learning and upskilling needs in targeted domains, (iii) help creating professional development plans, guide goals, targeted groups and areas of competence for digital skill trainings, and (v) evaluate progress in developing digital skills.

HOW it looks like?

See Figure 2 for additional details

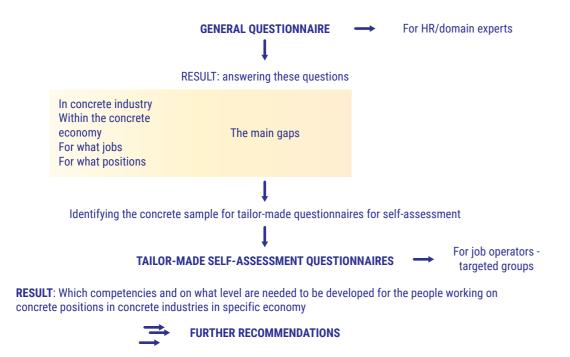


Figure 2: Schematic description of the process

The proposed approach consists of two dependent questionnaires, intended to be administered subsequently:

- General guestionnaire: RECOGNISING THE DIGITAL COMPETENCIES GAPS IN WB6 ECONOMIES and
- Tailor-made guestionnaires for targeted industries: RECOGNISING THE COMPETEN-CIES REQUIRED FOR PERFORMING A JOB

General questionnaire is intended to collect data about digital skill gap in targeted industry, assessed by supervisors and/or HR managers. It contains 3 sections:

- 1. <u>First section</u> covers general questions about the industry, location, organisation.
- 2. <u>Second section</u> considers the job categorisation.
- 3. Third section: Competencies gaps cover the content of digital competencies based on DigComp framework (21 indicators of digital competencies).

The third section consists of 21 descriptions of digital skills covering five areas of competencies (according to DigComp framework): digital literacy, communication and collaboration, digital content creation, security and safety and problem solving.

Respondents are expected to assess if concrete skill is important for performing the job of employees at different positions (in targeted industry), and if it is important how they evaluate the digital readiness of their employees (do they fulfil demand or they display lack of assessed skill). - Three levels of assessment (0 - not necessary for performing job, 1necessary but there is no gap, 2 – necessary with existing gap).

Scoring is based on sum of the answers for each skill and competence area, as well as for the whole questionnaire:

- · Minimum score for the whole questionnaire is 0-zero, when there is an assessment that none of the digital skills are required for performing a job
- Maximum score is 21x2=42, when every skill is important, and the gap is identified (lack of it).

Estimated time needed to fill in the questionnaire is about 10 minutes.

Scoring is intended to be used for mapping the potential digital skills gaps and creating the sample for the tailor-made questionnaire. It is possible to gain individual scores for each skill and for each area of digital competency.

Tailor-made questionnaire is intended to collect data from the employees performing concrete job and their estimation of the appropriate level of digital skills in order to perform that job. It contains 2 sections:

- 1. First section covers general questions.
- 2. <u>Second section</u> considers the competencies required for performing particular job.

Second section covers real scenarios of using digital skills for performing everyday work activities and tasks. It is modelled also according to DigComp framework, with 21 task situations while offering four different behaviours (solutions) in task accomplishment describing four levels of digital skill expertise.

Respondents are expected to assess the required level of digital skill expertise for the job they perform (from their own experience) based on the descriptions given in the test. There are 4 levels of assessment: level 0, level 1, level 2 and level 3 as advanced level, which means that advance level of competence is required for performing a job.

Scoring is based on the sum of scores for each item, with:

- minimum score of 21x0=0 points and
- maximum score of 21x3=63.

The higher the score is the higher level of competency is needed. In addition, it is possible to calculate the score for single skill and single competency area.

Estimated time needed to fill in the guestionnaire is 20 minutes.

Based on the guidelines, draft questionnaires are prepared and given in the separate document. They are subject to changes and adjustments according to the inputs from WB economies and other members of the Working Group on digital skills.

IV.3. How to score the general questionnaire: recognising the digital competencies gaps in WB6

By completing the following questions, mark competency gaps for concrete positions (levels) in your organisation (mark those competencies that are required for performing a job. but your employees do not possess them).

Read the examples of digital skills needed for performing different jobs and mark those skills that are irrelevant, necessary but prevalently present, and necessary but with substantial lack among your employees for different positions in your organisation. The following scoring is proposed:

- If the defined skill is not important for performing the job well at a certain position (for jobs in your organisation), mark 0.
- If the defined skill is important for performing the job at a certain position (for jobs in your organisation) and your employees (employees in your organisation) are skilful in that domain, mark 1.
- If the defined skill is important for performing the job at a certain position (for jobs in your organisation) and you assess that your employees (employees in your organisation) lack these skills, mark 2.

Hence:

- 0 not necessary for performing job;
- 1- necessary but there is no gap;
- 2 necessary with existing gaps.

Employee (is/is able to):		eratio clei	onal rical	J	Junic	or	Senior			Managerial		
1.1. Use internet search engines to find relevant information.	0	1	2	0	1	2	0	1	2	0	1	2
1.2. Evaluate reliability of information found on internet.	0	1	2	0	1	2	0	1	2	0	1	2
1.3. Save and store data, information and content (exp, text, imagines, music, video, internet pages) and retrieve them.	0	1	2	0	1	2	0	1	2	0	1	2
SCORE FOR DL – digital literacy												
2.1. Use internet technologies for commu- nication (email, skype, WhatsApp, Viber, intranet).	0	1	2	0	1	2	0	1	2	0	1	2
2.2. Use companies' digital storage for shar- ing information (Dropbox, OneDrive, Google Drive)	0	1	2	0	1	2	0	1	2	0	1	2
2.3. Use digital services for following and participating in digital environment (communication using forums and social networks)	0	1	2	0	1	2	0	1	2	0	1	2
2.4. Use digital tool for collaborative teamwork (Dropbox, Google Drive, Microsoft Teams, Trello, Slack).	0	1	2	0	1	2	0	1	2	0	1	2
2.5. Follow code of conduct and communi- cation in virtual environment (understands the difference between the rules on different platforms).	0	1	2	0	1	2	0	1	2	0	1	2
2.6. Manage online identity (choosing appropriate content in communication, managing one or more digital accounts)	0	1	2	0	1	2	0	1	2	0	1	2

Employee (is/is able to):			onal rical	Junior		Senior			Ma	nage	erial	
SCORE FOR C&C – communication and cooperation												
3.1. Create and edit digital content (text, pictures) in different formats (.doc, .jpeg, .png, .xlsx, .pdf)	0	1	2	0	1	2	0	1	2	0	1	2
3.2. Use formatting functions within differ- ent tools (e.g. generating letters, merging documents of different formats, using ad- vanced formulas, macros, using forms such as WordPress).	0	1	2	0	1	2	0	1	2	0	1	2
3.3. Use digital content in a legal and ethical manner, taking into account copyrights and licenses.	0	1	2	0	1	2	0	1	2	0	1	2
3.4. Use databases and programming languages (SQL, Ruby, Python, Visual Basic, Java, C #).	0	1	2	0	1	2	0	1	2	0	1	2
SCORE FOR DCC – digital content creation												
4.1. Use different ways to protect digital devices and digital content (antivirus pro- grammes, malware detectors, use pass- words to access devices)	0	1	2	0	1	2	0	1	2	0	1	2
4.2. Protect personal data and privacy in a digital environment (understand when it is necessary to share personal information with third parties)	0	1	2	0	1	2	0	1	2	0	1	2
4.3. Protect the health and well-being of oneself and others from possible dangers when using digital technologies (e.g. Ergo- nomics, addiction risk, cyber violence)	0	1	2	0	1	2	0	1	2	0	1	2
4.4. Recognise the impact of using digital technologies on the environment (ener- gy saving, use of electronic documents, cost-effective settings on devices)	0	1	2	0	1	2	0	1	2	0	1	2
SCORE FOR SS – safety and security												
5.1. Able to evaluate which technology tools can be used to solve business problems (for example, preparing a business presentation in ppt or Prezi, working with excel tables	0	1	2	0	1	2	0	1	2	0	1	2
5.2. Able to solve the technical problem encountered during the use of digital technologies and maintain them daily (for example, installing a new version of the software, changing the password, updat- ing the programme, checking the internet connection)	0	1	2	0	1	2	0	1	2	0	1	2
5.3. Use digital technology for knowledge innovation in this domain (online tutorials, online courses, webinars, chatting with colleagues about problems)	0	1	2	0	1	2	0	1	2	0	1	2

Regional Cooperation Council

Employee (is/is able to):			onal rical		Junio	or	Ę	Senio	or	Ма	nage	erial
5.4. Knows how to identify its own gaps in digital competences and how to improve them.	0	1	2	0	1	2	0	1	2	0	1	2
SCORE FOR PS - problem solving												
SCORES (OVERALL)												

IV.4. How to score the tailored-made questionnaire

PUBLIC ADMINISTRATION EXAMPLE

From your experience, circle the answer representing the level of digital competencies that are important (necessary) for performing your job. (In each answer, a person (behaviour) when using digital technologies for professional practice (for professional purposes) is described). Think from the perspective of your everyday activities and tasks and digital skills that are necessary for a person to be able to perform your job.	
Information and data literacy	Category
1. Use internet search engines to find relevant information	Competence
In order to find some relevant information and content in the digital medium (internet) important for my job, a person:	Question
Does not need to know what tool to use	Level 0
Can use search engine by typing in key words	Level 1 - basic
Should know how to use filters to specify search according to their needs	Level 2 - intermediate
Should know how to narrow search for specific content (use specific web sites, forums)	Level 3 - advanced
2. Evaluate reliability of information found on internet	Competence
To evaluate reliability of information found on internet a person should:	Question
Be aware that some contents are not reliable but he/she does not need to be sure how to verify its credibility	Level 0
Be able to make a basic assessment before using it for performing tasks by analysing some facts, like author, or origin.	Level 1 - basic
Be able to assess the credibility of the data comparing it with different sources that he/she knows are trustworthy (that are proved to be)	Level 2 - intermediate
Have well-defined and efficient strategy combining technological and offline resources to assess the validity of information	Level 3 - advanced
3. Save and store data, information and content (exp, text, imagines, music, video, internet pages) and retrieve them	Competence
To store data, information and content a person should:	Question
Be aware that files can be saved and stored on the computer but does not need to know how	Level 0
Know how to use different tools for storing information and different relevant content.	Level 1 - basic
Be able to create backup and tag files, but calls IT support for help to retrieve content and information on computer	Level 2 - intermediate
Know how to retrieve content and information on computer or on the web on their own.	Level 3 - advanced

Communication and collaboration	Category
1. Use internet technologies for communication (email, skype, WhatsApp, Viber, intranet)	Competence
In order to communicate with colleagues and clients (citizens) a person:	Question
(could) Rather do it face-to-face or ask someone to do it for him/her	Level 0
Uses one well known tool for digital communication (email)	Level 1 - basic
Uses different communicative tools depending on whom he/she communi- cates with (colleagues or clients).	Level 2 - intermediate
Is able to create many different accounts and social groups for different communications depending on purpose.	Level 3 - advanced
2. Use companies' digital storage for sharing information (Dropbox, One- Drive, Google Drive)	Competence
To share some information with colleagues and clients (citizens) a per- son should:	Question
Ask someone to help him/her (Calls IT support).	Level 0
Know how to share information using one digital tool he/she feels com- fortable with (send them via mail or viber).	Level 1 - basic
Be able to share content and resources through online communities, networks and collaborative platforms.	Level 2 - intermediate
Be able to regularly publish information that he/she develops collabora- tively on social networks where he/she exchanges ideas and experiences on daily bases (with colleagues all around the world)	Level 3 - advanced
3. Use digital services for following and participating in digital environ- ment (communication using forums and social networks)	Competence
When comes to professional online societies, platforms and meetings a person should:	Question
Be aware that it is possible to be a part and engage in professional groups through online participation but he/she does not need to know how.	Level 0
Be involved in online professional communities, sometimes.	Level 1 - basic
Be active in more than one professional group created online.	Level 2 - intermediate
Be able to create online groups and organise professional meetings.	Level 3 - advanced
4. Use digital tool for collaborative teamwork (Dropbox, Google Drive, Microsoft Teams, Trello, Slack)	Competence
For working collaboratively with colleagues in digital environment a person:	Question
Does not need to be sure how to do it.	Level 0
Should be able to join online collaborative working space if someone else organise it	Level 1 - basic
Should be able to organise online collaborative activity using well known application.	Level 2 - intermediate
Should be able to organise online collaborative activities on any platform and adjust it for project/work specific needs	Level 3 - advanced
5. Follow code of conduct and communication in virtual environment (understands the difference between the rules on different platforms)	Competence
To communicate via digital platforms with colleagues and clients (citi- zens) a person (performing my job) should:	Question
Behave like he/she behaves offline.	Level 0
Know basic rules of access and behaviour in social networks and commu- nication channels in digital media.	Level 1 - basic

Know how to re-read every message and post and reflect on the conve- nience of sending it before doing it.	Level 2 - intermediate
Adapt the way of communication to the context, audience and purposes.	Level 3 - advanced
6. Manage online identity (choosing appropriate content in communica- tion, managing one or more digital accounts)	Competence
When it comes to the so-called online/professional identity a person should:	Question
Be aware that we develop some virtual identity in virtual space and leave some traces behind.	Level 0
Take care about the image and digital identity he/she creates and track digital fingerprint.	Level 1 - basic
Actively create his/hers virtual identity and leaves passwords and other personal data only on secure places.	Level 2 - intermediate
Manage different digital identities depending on the context and purpose and monitor the data he/she produces, protecting digital reputation.	Level 3 - advanced
Digital content creation	Category
1. Create and edit digital content (text, pictures) in different formats (.doc, .jpeg, .png, .xlsx, .pdf)	Competence
To write reports a person:	Question
Does not need to be sure how to make them digital.	Level 0
Should be able to write a report in MS Word or in different formats using computer programmes with the help of IT support.	Level 1 - basic
Should be able to create digital reports and presentations in different formats.	Level 2 - intermediate
Should be able to create digital reports and presentations in different formats, combining different tools.	Level 3 - advanced
2. Use formatting functions within different tools (e.g. generating letters, merging documents of different formats, using advanced formulas, macros, using forms such as WordPress)	Competence
In order to improve digital content a person:	Question
Does not need to use internet and digital tools for that purposes.	Level 0
Should sometimes consult internet or colleagues to help him/her create or use some digital material.	Level 1 - basic
Should know how to combine and modify the material from Internet using different tools.	Level 2 - intermediate
Should know how to use advance software or applications functions to create content from different sources.	Level 3 - advanced
3. Use digital content in a legal and ethical manner, taking into account copyrights and licenses	Competence
When a person uses materials from internet he/she should:	Question
Be aware that some content distributed on the internet might be copy- righted but usually he/she does not pay attention to that – think that all material on internet are open-sourced.	Level 0
Respect copyright both to access and download files.	Level 1 - basic
Respect license and cite origin properly, whenever he/she uses some digital content of another author.	Level 2 - intermediate
Know how different types of licenses are applied to information and resources that he/she creates.	Level 3 - advanced

4. Use databases and programming languages (SQL, Ruby, F Basic, Java, C #)
When it comes to programming languages and using datab forming my job (specific sites, databases) a person:
Does not need to know to how to do it.
Should know how to operate them at basic level.
Should be able to modify some simple software functions a tions in a basic configuration level
Should be able to make several modifications on several ap to adjust some open source software to suit their needs, or source code.
Safety
 Use different ways to protect digital devices and digital c rus programmes, malware detectors, use passwords to acce
When using platforms and software relevant for my work a
Does not need to know what possible risks might occur and about potential risks.
Should be aware about potential risks but he/she does not a nstall protection software (antivirus, antispam) without hel
Should be able to install protection software (antivirus, anti- devices he/she uses.
Should check, test and update his/hers digital devices to ide pilities or operating failures and seek appropriate solutions.
Protect personal data and privacy in a digital environmen when it is necessary to share personal information with thir
When sharing information online a person:
Does not need to think about clients' protection and privacy
Should be aware that in online environments he/she can sha types of information about himself and his clients.
Should generally understand privacy related issues and have derstanding of how the data is collected and used on differe
Should know how to protect privacy of all stakeholders and the default privacy settings for online services to improve p tion.
 Protect the health and well-being of oneself and others fr dangers when using digital technologies (e.g. Ergonomics, a cyber violence)
When thinking about possible dangers of using digital tech performing your job a person should:
Know that there are some but does not need to be sure wha
Understand the health risks associated with the use of tech ergonomic aspects to addiction to technologies)
Know how to use technology so it does not harm his/hers h well-being as well as his/hers clients (citizens).
Be able to create detection strategies and intervention proto of potential addiction or cyberbulling.

4. Recognise the impact of using digital technologies on the (energy saving, use of electronic documents, cost-effective s devices)

Python, Visual	Competence
bases for per-	Question
	Level 0
	Level 1 - basic
and applica-	Level 2 - intermediate
pplications and even write a	Level 3 - advanced
	Category
content (antivi- cess devices)	Competence
a person:	Question
d does not think	Level 0
know how to lp.	Level 1 - basic
ispam) on	Level 2 - intermediate
lentify vulnera-	Level 3 - advanced
nt (understand rd parties)	Competence
	Question
y.	Level 0
are only certain	Level 1 - basic
ve a basic un- rent platforms.	Level 2 - intermediate
l often change privacy protec-	Level 3 - advanced
rom possible addiction risk,	Competence
hnologies for	Question
at they are.	Level 0
nologies (from	Level 1 - basic
nealth and	Level 2 - intermediate
ocols in case	Level 3 - advanced
e environment e settings on	Competence

When it comes to the impact of using digital technologies on the environ- ment a person:	Question
Does not need to be sure how to reduce energy consumption in the use of digital devices and lessen the environmental harm from producing it.	Level 0
Should have limited knowledge about some energy saving measures and sometimes apply them when using devices.	Level 1 - basic
Should save energy by acquiring enough environmentally friendly equip- ment and services.	Level 2 - intermediate
Should convey, share and promote the necessity of sustainable use of technology among colleagues and clients (citizens).	Level 3 - advanced
Problem solving	Category
1. Able to evaluate which technology tools can be used to solve business problems (for example, preparing a business presentation in ppt or Prezi, working with excel tables	Competence
When facing different professional tasks that needs to be solved online a person:	Question
Does not need to be sure what tools and platforms are available and to know what to choose.	Level 0
Should be able to choose a tool that is recommended by colleagues or that he/she knows well (although sometimes is aware that it is not the best solution).	Level 1 - basic
Should critically assess and make informed decisions when choosing a tool, device, application for concrete task even when is not familiar with specific tool.	Level 2 - intermediate
Should have knowledge of wide range of possible tools and be able to decide which tool fits the best with the goals.	Level 3 - advanced
2. Able to solve the technical problem encountered during the use of digital technologies and maintain them daily (for example, installing a new version of the software, changing the password, updating the programme, checking the internet connection)	Competence
When facing technical problem during the use of digital technologies for performing my job it is necessary for a person be able to:	Question
Call someone to help and try to clearly explain the problem.	Level 0
Recognise the technical problem and explain it clearly to technical support or solve it by using tutorial if it is not a complex one.	Level 1 - basic
Solve complex technical problem independently just relying on tools found on the internet.	Level 2 - intermediate
Help others to solve technical problems.	Level 3 - advanced
3. Use digital technology for knowledge innovation in this domain (online tutorials, online courses, webinars, chatting with colleagues about prob- lems, parts of the experience)	Competence
When it comes to the innovative and creative use of digital tools and- knowledge innovation important for performing my job it is necessary for a person:	Question
A person does not need to know how to learn online.	Level 0
To be able to use only tools that are mandatory and provided by institu- tion.	Level 1 - basic
To be able to use wide range of innovative digital devices and learning platforms to expend my knowledge.	Level 2 - intermediate

To be able to be actively involved in groups and communitie creating content and sharing knowledge with others.
4. Identifying digital gaps in digital competence
When I think about the level of digital competencies that an for performing my job a person should:
Be aware of limitations but does not need to know about co and training needs.
Be able to use internet to identify training adequate to the neares of digital competencies that he/she lacks.
Know exactly what area of competence he/she needs to imp
Have his/her own system of continuously improving the use tools.
SCORING

V. PLANNING SAMPLE – MULTI-PHASED **PROCESS OF DEFINING FINAL SAMPLE**

Creating sample

First phase – defining industries in chosen economy

As introduced above, the industries in focus for all Western Balkan economies are defined.

General questionnaire is created to be completed by managers or HR managers in different industries. Targeted industries should be described according to the economies and towns.

The targeted industry for the economy is based on the report of its importance (strategically important emerging industry, and industry that is crucial for economic development of the targeted economy).

Information needed: (1) economy, (2) regions (county) - towns, (3) mapping institutions/ companies/organisations within each region (county) - town, (4) identifying existing positions (levels -operational/clerical, managerial, junior, middle, and senior).

Identified units of analysis create hierarchy and each level represents one cluster in population.

Steps:

- 1. Choose industry for the specific economy (already defined by this report)
- 2. Divide economy into counties (regions, areas)
- 3. Map institutions/companies/organisations within each county (regions, areas)
- 4. Get informed about the percentage of the total participation of identified institutions/companies in the whole population of institutions/companies
- 5. Plan sample number of institutions/companies/organisations from each county according to the number (percentage) of their contribution to the whole sample of institutions/companies/ organisations

es dedicated to	Level 3 - advanced
	Competence
are important	Question
oncrete area	Level 0
needs in the	Level 1 - basic
prove and how.	Level 2 - intermediate
e of digital	Level 3 - advanced

- 6. Randomly chose institutions/companies/organisations (in prescribed number see step 5) from each county (regions, areas) or
- 7. Identify existing positions in extracted institutions/companies/organisation based on the organisational structure (if applicable)
- 8. Identify the potential respondents within chosen institution/company/organisation Manager, Supervisor, HR Manager
- 9. Communicate the institutions/companies/organisation arrange questionnaire dissemination

RECOMMENDED PROFILES OF RESPONDENTS:

Managers, Supervisors, HR managers, experts who are acquainted with demands for digital skills in targeted domain of work.

RECOMMENDED NUMBER OF RESPONDENTS:

Defining number of respondents depends on the number of counties (regions, areas) and relevant institutions/companies/organisations in each of them.

According to the information of the number of the relevant institutions/companies/organisations in each county (region, area), the number of the targeted institutions/companies/ organisations in the sample should depend on its share in the whole population (of all institutions/companies/organisations in all counties)¹²⁶.

The numbers of concrete respondents that are recruited from the chosen institutions/companies/organisations are based on the number of different job positions present within the institution/company/organisation (organisational structure and job descriptions might be helpful). It is important to choose person that can cover the most positions (if it is applicable all positions) in organisation. The number of them depends on the variety of positions in the organisation. At least one should be included but it is recommended to include as many as it is necessary in order to gain information about all existing positions¹²⁷.

The concrete number of respondents also depends on the desired level of precision and accuracy (for example we may want 95% confidence level). We have to take into a consideration the expected response rate. If we are optimistic we could expect about 25% of contacted respondents to answer accurately to questionnaire. It is complicated with the situation that we have to have the number of respondents from different clusters so their number should approximately reflect their share in the whole population.

Also, the sample is clustered which means that, once we decide on the quantity of the whole sample for the industry and the economy (based on the information of the total number of units - institutions/companies/organisations), we have to decide on the number of units for each cluster according to the proportion of its participation in the whole sample. The general formula for deciding on the total number of respondents in the sample is:

 $n_0 = \frac{Z^2 p q}{r^2}$

Where: n0 - sample size, Z score - confidence level, p - expected prevalence, q - expected non-prevalence, e - desired precision (estimated error).

The formula for defining the number of respondents from each cluster in the whole sample is:

ns=nxNs/n

Where: ns number in the stratum sample; Ns - number in the population stratum; n - number of respondents in sample; number of people in population.

Based on the identified gaps, the sample for tailor-made self-assessment is created. Identify clusters (regions) and positions where the highest gap between required and assessed digital skills are found and then make them the targeted institutions for the second step in the survey.

The criteria for entering into a sample are based on the quantity and content of the gap. In the general questionnaire respondent has the opportunity to give three answers to the competency: 0 - not necessary for performing job, 1- necessary but there is no gap, 2 necessary with existing gap. Whenever discrepancy is found, these positions in these institutions within this region (county, area) should be taken into a consideration for including in the sample for the second phase of testing.

After scoring and getting data from the completed questionnaires for the specific industry - public administration in the economy, the results should describe the situation in the whole economy for the targeted industry. The ranking of the data should be done in order to access the extent of the gap and to prioritise. First criteria is the county (region, area), second is the position and the third is competency (might not be necessary in this phase).

For example, the table for prioritising categories of respondents, candidates for second testing sample might look like this:

Table: Example of ranking counties (regions, areas) and positions for determining priorities for selecting respondents for the second testing sample

Criteria: County (area,		Rank (based on			
region)	Clerical	Junior	Senior	Managerial	overall score)
1st(sum of institu- tions)	Score	Score	Score	Score	
2nd	Score	Score	Score	Score	
	Score	Score	Score	Score	
	Score	Score	Score	Score	
RANK (for positions)					

¹²⁶ For example, if there are five counties and there are total of 100 institutions of which 10 are in first county, 20 in the second, 10 in third, 20 in fourth, and 40 institutions/companies/organisations in the fifth then the sample would be: 1 random company from the first county, 2 from the second, 1 from the third, 2 from the fourth and 4 from the fifth. So, 10 institutions are covered in the proportion that correspondents to the proportion of the institutions in the whole population (in that county).

¹²⁷ For example, if there is no person in one institution/company/organisation acquainted with all the jobs and positions, and their demand for digital competencies is not known to one person, it is necessary to include more of them.

THE PROFILE OF RESPONDENTS IN SAMPLE: Employees working in the positions, in jobs that are targeted as the positions and jobs where there is the highest level of gap between required and current digital skilfulness.

THE NUMBER OF RESPONDENTS IN SAMPLE: After targeting the regions and institutions/ companies organisations, the sample will be created based on the number of employees at the critical positions.

BIBLIOGAPHY

- 1. Ala-Mutka, K. (2011). Mapping Digital Competence: Towards a Conceptual Understanding. EU.
- 2. Arango-Morales, A. J., Delgado-Cruz, A., & Tamayo-Salcedo, A. L. (2020). Digital Competence of Tourism Students: Explanatory Power of Professional Training. European Journal of Investigation in Health, Psychology and Education, 10(1), 310-326.
- 3. Bacigalupo, M., Kampylis, P., Punie Y., Van den Brande, G. (2016). EntreComp: The Entrepreneurship Competence Framework. JRC Science for Policy Report. Joint Research Centre. EU.
- 4. Blayone, T. J., Mykhailenko, O., Kavtaradze, M., Kokhan, M., & Barber, W. (2018). Profiling the digital readiness of higher education students for transformative online learning in the post-soviet nations of Georgia and Ukraine. International Journal of Educational Technology in Higher Education, 15(1), 37.
- 5. Bogdanov, O. (2020). Digitalnapismenostkaofaktorbezbednostinalnternetu komparativnaanalizaSrbije I zemaljaEvropskeUnije. MA., Univerzitet u Beogradu.
- 6. Brice, S., Almond, H. (2020). Health Professional Digital Capabilities Frameworks: A Scoping Review. Health Professional Digital Capabilities Frameworks: A Scoping Review. J MultidiscipHealthc. 2020;13:1375-1390
- 7. Broadband Commission for Sustainable Development (2017). Working Group on Education. Digital skills for life and work. Retrieved from: https://broadbandcommission.org/working-groups/ education/
- 8. Brouthers, K. D., Geisser, K. D., & Rothlauf, F. (2016). Explaining the internationalisation of ibusiness firms. Journal of International Business Studies, 47(5), 513-534.
- 9. Caena, F., & Redecker, C. (2019). Aligning teacher competence frameworks to 21st century challenges: The case for the European Digital Competence Framework for Educators (Digcompedu). European Journal of Education, 54(3), 356-369.
- 10. Cahen, F., &Borini, F. M. (2020). International digital competence. Journal of International Management, 26(1), 100691
- 11. Carretero, S., Vourikari, R., & Punie, Y. (2017). DigComp 2.1.: The digital competence framework for citizens with eight proficiency levels and examples of use. Joint Research Centre, EU.
- 12. Commission on Science and Technology for Development. CSTD (2018). Building digital competencies to benefit from existing and emerging technologies, with a special focus on gender and youth dimensions. Report of the Secretary General. Economic and Social Council. 14-18 May, Geneva, UN.
- 13. Deloitte (2019). A journey towards smart health. The impact of digitalisation on patience experience. Retrieved from: https://www2.deloitte.com/content/dam/Deloitte/lu/Documents/life-sciences-health-care/lu_journey-smart-health-digitalisation.pdf, December, 2020.
- 14. Digital Belgum. Brochure. Retrieved from: https://joinup.ec.europa.eu/collection/nifo-national-interoperability-framework-observatory/digital-government-factsheets-2018, December, 2020.

- 15. Digital Intelligence Briefing: 2018. Digital Trends. Econsultancy. Adobe. Retrieved from: https:// wwwimages2.adobe.com/content/dam/acom/au/landing/DT18/Econsultancy-2018-Digital-Trends.pdf, December, 2020.
- 16. DiMaggio, P., Hargittai, E., Celeste, C., & Shafer, S. (2004). From unequal access to differentiated use: A literature review and agenda for research on digital ineguality. Social ineguality, 1, 355-400.
- 17. Dredge, D., Phi, G., Mahadevan, R., Meehan, E., Popescu, E.S. (2018). Digitalisation in tourism. In-depth analysis of challenges and opportunities. Aalborg University
- 18. Elia, G., Margherita, A., & Passiante, G. (2020). Digital entrepreneurship ecosystem: How digital technologies and collective intelligence are reshaping the entrepreneurial process. Technological Forecasting and Social Change, 150, 119791.
- 19. European Commission (2020). The Digital Agenda for Europe 2020. Retrieved from: https://www. europarl.europa.eu/factsheets/en/sheet/64/digital-agenda-for-europe, November, 2020.
- 20. European Commission, (2019). Use of Internet, Broadband market developments in the EU, Digital Economy and Society Index Report 2019
- 21. European Commission, (2019). DESI 2019, Digital Economy and Society Index, Methodological note. Retrieved from: https://ec.europa.eu/digital-single-market/en/desi, November, 2020.
- 22. Ferrari, A. (2012). Digital Competence in Practice: An Analysis of Frameworks. European Commission.
- 23. Health Education England. (2018). A Health and Care Digital Capabilities Framework. Retrieved https://www.hee.nhs.uk/sites/default/files/documents/Digital%20Literacy%20Capabili from: ty%20Framework%202018.pdf, November 2020.
- 24. ILO&OECD (2018). Global Skills Trends, Training Needs and Lifelong Learning Strategies for the Future of Work. 2nd Meeting of the Employment Working Group, Geneva, Switzerland, 11-12 June 2018.
- 25. INTEF (2017). Common Digital Competence Framework for Teachers September 2017. Retrieved from: https://aprende.intef.es/sites/default/files/2018-05/2017_1024-Common-Digital-Competence-Framework-For-Teachers.pdf
- 26. ITU (2017). Facts and figures 2017, retrieved from: http://www.itu.int/en/ITUD/Statistics/Documents/facts/ICTFactsFigures2017.pdf, November, .2020
- 27. ITU (2018). Digital Skills Toolkit. Decent Jobs for Youth. Digital Skills Toolkit. Retrieved from: www.itu.int > 2018-Publications > BDT-2018.pdf
- 28. Kelentrić, M., Helland, K., & Arstorp, A. T. (2017). Professional digital competence framework for teachers. The Norwegian Centre for ICT in Education, 1-74.
- 29. Kregel, I., & Ogonek, N. (2018). Digital lean competencies: requirements for public administration. Seventh International Conference on LeanSix Sigma, May 2018.
- 30. Kurmanov, N., Aliyeva, Z., Kabdullina, G., & Mutaliyeva, L. (2020). Digital entrepreneurship competencies among students: Methodological aspects of the maturity level and development programme making. Journal of Entrepreneurship Education, 23(2).
- 31. Laanpere, M. (2019). Recommendations on Assessment Tools for Monitoring Digital Literacy within UNESCO's Digital Literacy Global Framework. UNESCO-UIS.

- 32. Law, N., Woo, D., de la Torre, J. and Wong, G. (2018) A Global Framework of Reference on Digital Literacy Skills for Indicator 4.4.2. Information Paper No. 51. UNESCO Institute for Statistics.
- 33. Margues, P., Sarramona, J. (2015). Core competencies in the digital field. Generalitat de Catalunya
- 34. Moro Visconti, R., & Morea, D. (2020). Healthcare Digitalisation and Pay-For-Performance Incentives in Smart Hospital Project Financing. International Journal of Environmental Research and Public Health, 17(7), 2318.
- 35. Murray, T. (2017). Skills Support for the Workforce. Skills Gap Report. Report Detailing Employers Skills Requirements up to 2022. Sector: Creative and Digital Industries. East Riding College.
- 36. NapalFraile, M., Peñalva-Vélez, A., & MendiórozLacambra, A. M. (2018). Development of digital competence in secondary education teachers' training. Education Sciences, 8(3), 104.
- 37. Ngoasong, M., Z. (2018). Digital entrepreneurship in a resource-scarce context: A focus on entrepreneurial digital competences. Journal of Small Business and Enterprise Development, 25(3), 483-500.
- 38. NIFO National Interoperability Framework Observatory. Digital Government Factsheets 2018. Retrieved from: https://joinup.ec.europa.eu/collection/nifo-national-interoperability-framework-observatory/digital-government-factsheets-2018
- 39. Oberländer, M., Beinicke, A., & Bipp, T. (2020). Digital competencies: A review of the literature and applications in the workplace. Computers & Education, 146, 103752.
- 40. OECD (2019). Unleashing the Transformation Potential for Growth in the Western Balkans. Western Balkan Summit, Poznan.
- 41. OECD (2019). Strengthening digital government. OECD Going Digital Policy Note, OECD. Retrieved from: www.oecd.org/going-digital/strengthening-digital-government.pdf
- 42. OECD/EU. (2019). What potential does digital entrepreneurship have for being inclusive? In: The Missing Entrepreneurs 2019: Policies for Inclusive Entrepreneurship, OECD Publishing.
- 43. Pantiru, M.C. (2019). Competencies necessary for eGovernment. National Agency for Civil Servants, Romania.
- 44. PinjoTalevska, M. (2020). Balkan barometer 2020. Public Opinion. Analytical report. Regional Cooperation Council.
- 45. Public Administration of 21st Century. Retrieved from: https://ec.europa.eu/futurium/en/egovernment4eu, December, 2020.
- 46. Radonjić, Lj. (2020). Od mita do istine: da li su Ukrajina, Rumunija I Srbija najveći snabdevači radne snage iz Evrope na globalnim digitalnim platformama. Centar za istraživanja javnih politika.
- 47. Ranieri, M., & Bruni, I. (2018). Promoting digital and media competences of pre-and in-service teachers. Research findings of a project from six European Countries. Journal of e-Learning and Knowledge Society, 14(2).
- 48. Redecker, C., & Punie, Y. (2017). European Framework for the digital competence of educatiors. EU.
- 49. Regional Cooperation Council. (2018). Regional Approach for improving Digital Skills in WB6 Economies. CID Balkans Development.

- 50. Sakovich, N. (2020). Digital Health: The New Concept to Improve Medical Care. Retrieved from: https://www.sam-solutions.com/blog/digital-transformation-in-healthcare-why-is-it-important/, December, 2020.
- 51. Satalkina, L., Steiner, G. (2020). Digital Entrepreneurship and its Role in Innovation Systems: A Systematic Literature Review as a Basis for Future Research Avenues for Sustainable Transitions. Sustainability 12, 2764-2801
- 52. Sparks, J.R., Katz, I.R., Belle, P.M. (2016). Assessing Digital Information Literacy in Higher Education: A Review of Existing Frameworks and Assessments with Recommendations for Next-Generation Assessment.
- 53. To, M. L., & Ngai, E. W. (2006). Predicting the organisational adoption of B2C e-commerce: an empirical study. Industrial Management & Data Systems.
- 54. Torres-Coronas, T., & Vidal-Blasco, M. A. (2011). Adapting a face-to-face competence framework for digital competence assessment. International Journal of Information and Communication Technology Education (IJICTE), 7(1), 60-69.
- 55. Van Deursen, A. J., Helsper, E., Eynon, R., & Van Dijk, J. A. (2017). The compoundness and sequentiality of digital inequality. International Journal of Communication, 11, 452-473.
- 56. van Laar, E., van Deursen, A. J., van Dijk, J. A., & de Haan, J. (2020). Measuring the levels of 21st-century digital skills among professionals working within the creative industries: A performance-based approach. Poetics, 101434.
- 57. van Laar, E., van Deursen, A. J., van Dijk, J. A., & de Haan, J. (2019). Determinants of 21st-century digital skills: A large-scale survey among working professionals. Computers in human behavior, 100.93-104.
- 58. van Laar, E., van Deursen, A. J., van Dijk, J. A., & de Haan, J. (2018). 21st-century digital skills instrument aimed at working professionals: Conceptual development and empirical validation. Telematics and Informatics, 35(8), 2184-2200.
- 59. Wongkhamdi, T., Cooharojananone, N., &Khlaisang, J. (2020). E-Commerce Competence Assessment Mobile Application Development for SMEs in Thailand.
- 60. World Tourism Organisation (2019), The Future of Work and Skills Development in Tourism Policy Paper, UNWTO, Madrid.

ANNEX 1 - FOCUS GROUP GUIDE

FOCUS GROUP GUIDE:

I. Considering the topic of digital skills awareness and experiences with identifying digital skills respondents claim

- 1. Rank the level of digitalisation in their industry and economy, company
- 2. About digital skills becoming more important in last few years they expected...
- 3. Digital skills that are hard to acquire

II. Digital skills shortage considerations

- 1. How do you perceive the level of digital skilfulness among current employees in your company? Industry? Does that level match the requirements?
- 2. What is the situation with labour market? Is it easy to replace employees for different positions? What positions are hard to replace? What digital skills are hard to find among potential and current employees? What digital skills they have or lack?
- 3. How do you bridge the gap? What strategies you use or recommend for the situation?

III. Identifying the content of specific skills among different areas of competence COMPETENCIES AREAS:

- 1. Information and data literacy
- 2. Communication and collaboration
- 3. Digital content creation
- 4. Safety
- 5. Problem solving
- 1. What areas of digital competencies are crucial for employees in your industry? Company?
- 2. What are the specific skills crucial for performing work? Provide an concrete example for specific competencies for each domain important for performing a job in your industry/company

IV. Identifying the priorities and mapping the digital skills gap

1. Could you rank (order) different areas of digital competencies based on their importance for performing job in your company/industry?



2. In which of the categories is the largest gap in your industry: what skills/competencies are necessary for employees to develop in order to perform their jobs?

ANNEX 2 - SUMMARISED OVERVIEW OF THE TOPICS DISCUSSED IN FOCUS GROUP

The suggested industry context of the respondents is given in the following table, specifying the preferred industry for each economy. The industries are given in rows and economies are given in the columns specifying the number of potential respondents from particular industries in each economy. The highlighted cells indicate the preference from a given economy to include these industries in the respondents list.

Table: Guidelines for recruiting respondents for focus group from different industries in different economies

Emerging industry / Economy	AL	BA	KS*	MK	ME	RS
ICT - software development and outsourcing	1	1	1	1	1	1
SME, start-ups, entrepreneurship, innovation		1	1	1	1	1
Creative industries	1	1	1			1
Agriculture, food and beverage	1	1	1		1	1
Public administration, E-government		1		1	1	1
Healthcare		1		1	1	1
Energy	1	1	1			
Tourism, accommodation and related services	1	1			1	
E-commerce	1	1	1	1	1	1
Telecommunications	1			1		
Banking and finance	1		1			
Education (E-education), HR and professional trainings		1		1		
Transport (auto, railway, aviation) and Con- struction			1		1	1
Electrical equipment						1
Manufacturing, processing and heavy industry						1

Summarised overview of the topics discussed in focus group

Topics	Economy	Bosna and Hercegovina	Ser	bia	Montenegro	
τορισ	Industry	Creative industry/media	IT	Health	Entrepreneurship	
Digital skills awareness and experi- ences with identifying digital skills		"The film industry is already mainly digitalised, even 10 years ago. People have adapted."	"Even before the pandemic, every- thing was digital, but because of the pandemic, we all switched to digital overnight. We realised how much time we wasted before this level of digitisation on transportation, for example." "One of the services we offer is to help clients digitise so that we are complete- ly into this topic."	"We use advan- tages of digital- isation but we need to monitor constantly what is permitted and what is not."	"Covid-19 has only changed people's attitude towards digi- talisation. Now people are much more rational and everything is going much faster."	
Digital skills short- age		He/she does not recognise the gap.	"Bureaucrats" hampered (slowed down) the digitalisation process. Due to the COVID-19, they also became more ready.	The biggest gap exists with older doctors, but also with the medical staff in general. They mostly adapt and duplicate their efforts. Techni- cal support is available at all times.	"People want to learn what is a trend and if they can benefit from it. For example, in a short time, people developed the skills of creating vid- eo clips, digital content, because the situation forced them to do so. " "People who are used to learning develop digital competencies much faster. Young people often do not have the habit of learning."	
Identifying the content of specif- ic skills among dif- ferent areas of compe- tence		Problem solving. Safety. Communication and collabora- tion. "All areas are very important, for example, collaboration and the digital con- tent creation."	Communication and collabora- tion. Safety. Creating digital content.	"Everyone is ex- pected to know how to use this specific software or applications at work. For admin- istrative staff, a higher level is implied."	Everyone uses a soft- ware solution "Discord" for communication. "Although, someone has better communication skills but teams comple- ment each other."	

Topics	Economy	Bosna and Hercegovina	Sei	bia	Montenegro
	Industry	Creative industry/media	ІТ	Health	Entrepreneurship
Identifying the prior- ities and mapping the digital skill gap	Crucial	Problem solving. Safety. "Solving prob- lems is a very im- portant thing for producers. Being clever. Security has become very important because there were gaps at the industry level. This was not the case five years ago. "	"Definitely com- munication and collaboration is very important. Then the prior- ity is to create digital content. We will not be a mere adminis- trative. Problem solving is very important." "Safety is very important to us because of sensitive data."	Safety and com- munication and collaboration. " we constantly monitor what is permitted (by the law) and what is not. For exam- ple, it is easier to integrate patient databas- es because we work in multiple locations. I would like Zoom to stay because everything works much faster. "	Communication and collaboration. Creating digital content.
	Gap	Safety, given that there were flaws there.	Safety. "The only thing left is signing contracts in traditional way (without digi- tal signature) because regu- lations do not allow differently." Problem solving "It happens in our economy that young people who are digitally competent want to do everything double, both dig- itally and bring paper, which is very unusual."	Most noticeable is with doctors. In order to digitise prescrip- tion procedures, for example, intervention is needed in the areas of data lit- eracy, safety and digital content creation.	The biggest problem is when there is no readi- ness to learn.

ANNEX 3 - QUESTIONS FOR SEMI-STRUCTURED INTERVIEWS

Ouestions for the interviews:

- 1. How do you see the level of digitalisation in your industry concerning your economy (comparing to the other economies in region and EU member states?
- 2. What digital tools do you and your colleagues use on everyday basis? What digital tools do you and your colleagues use that are considered to be important for doing your job?
- 3. From your perspective, are many business activities digitalised? What activities recently became digital?
- 4. What are the activities that you see are digitalised in your industry? Can you give me some typical scenario of digital skill usage in your work? How does it look like concretely? Can you describe it?
 - a. What tasks are digitalised in your work?
 - b. How can you be sure that it has no copyright or is not corrupted?
 - c. How do you communicate with your colleagues, clients, customers/patients? How do you find them/how they find you?
 - d. How do you collaborate with them? Share tasks, make arrangements, discuss?
 - e. Do you have a nick name or special ID (mark) profile, pseudonym or something that makes you recognisable in digital environment?
 - f. What tools do you use/how do you create the content of your work/perform your task/provide your service to clients? Do you combine more methods?
 - g. Do you participate in some professional online groups? Via what social platform? Do you generate topics and materials and discuss topics or just listen to what others say?
 - h. How do you go along with data protection and securing the content and the computer programme you use? What do you do for that purpose?
 - i. How do you handle real and potential glitches when using systems? What do you do when something goes wrong? Do you have some support? What kind of support? Can you handle some problems by yourself? Do you use internet to solve these kinds of problems?
 - Do you adjust digital tools you use according to your purposes? How? Do you combine different tools for different purposes? Do you use some tools for some new, unexpected, not previously defined purposes? How do you describe creative or innovative usage of the tools?

- k. Do you use internet to improve your knowledge in some domains? Where do you find materials and tutorials? Do you know some Webinars, online courses concerning the topics you are interested in?
- I. How can you be sure that it has no copyright or is not corrupted?
- 5. Can you make any differentiation between various positions regarding the level of digital skills needs?
- 6. What should you know to be able to finish your business tasks? Is some of that knowledge considered to be digitalised? What are the crucial, basic digital skills in your profession?
- 7. Are the competencies of people working in your domain at the proper level? Do their competencies match the requirements?
- 8. What are the main problems? How do you see them? Is there any shortage in skilfulness of people working in your area of expertise concerning their digital skills? Are there any differences between positions, operational or managerial, concerning digital skills? In what way? In the level or in quality of skill?

ANNEX 4 – INTERVIEWS STRUCTURE AND RESPONDENTS

Desk research also served to target possible individuals for interviews to help defining the scope and content of digital skills assessment as well as tailor-made questionnaires for targeted sectors. The suggested structure of interviewees is given in the table below. They should have experience in the domain of work using related digital tools on daily basis and be capable of sharing these experiences.

Table: Suggested structure of respondents for interviews based on the economy, industry, position and form of employment

No.	Sector/form of employment	industry	Economy	Position	(MK, AL, KS)	(RS, ME,BA)
1	Public	Government	MK, RS, ME	Operational/ clerical	1 (MK)	1 (RS/ME)
2				Managerial	1(MK)	1(RS/ME)
3		Education	МК, ВА	Senior-experts (teachers)	1(MK)	1 (BA)
4	Private/public	Healthcare	MK, RS	Experts - senior	1 (MK)	1 (RS)
5	Private	IT	All	Junior	1	1
6				Senior	1	1
7				Managerial	1	1
8		Tourism and services	ME, AL	Operational/ clerical	1 (AL)	1 (ME)
9		e-commerce	BA, MK	Operational/ clerical	1 (MK)	1 (BA)
10		Energetics	RS, KS, MK, BA	Operational/ clerical	1 (KS/MK)	1 (RS/BS)
11	Freelance/entre- preneur/start up	Creative indus- try	BA, RS, KS, MK	(fashion, mar- keting,) digital marketing	1 (KS)	1 (BA/RS)
12		Organic food	AL, BA	Agriculture.	1 (AL)	1 (BA)
Tota					12	12

24 employees have been interviewed (for details see table below) in different targeted industries and working domains. The interviews helped to understand the list of specific tools and scenarios used (whether the processes are digitalised, ought to be digitalised or are planned to be digitalised). The answers were used as guidelines for the preparation of questionnaires, in addition to the knowledge and information gathered from desk research and expert competence of the team.

Initials	Position	Industry	Economy
V.S.	Manager	Public administration - eGovernment	Republic of North Macedonia
A.S.	Senior	Digital marketing	Serbia
Ð.K.	Entrepreneurship	Architecture	Serbia
T.P.	Manager	Gov. administration	Serbia
Z.L.	Senior	IT	Serbia
S.P.	Freelancer	Digital social marketing	Serbia
D.Č.	Senior	IT	Republic of North Macedonia
M.R.	Doctor	Healthcare	Serbia
Z.M.	Doctor	Healthcare	Republic of North Macedonia
S.P.V.	Nurse	Healthcare	Serbia
N.R.	Manager	Energetics	Serbia
M.K.	Manager in tourism	Tourism and service	Albania
N.P.	Expert	Service *economic develop	Albania
N.M.	Middle position	tourism	Serbia
T.J.	Administrative officer	Government	Serbia
T.J.	Owner	Vegan food production (SME), organic food	Serbia
P.B.	Owner	Transport and retail	Serbia
P.P.	Administrative worker	Government administration	Serbia
M.G.	Expert	Personal service provider	Serbia
S.S.	Senior	Services	Serbia
I.M.	Expert	Education	Serbia
B.R.	Teacher	Education	Serbia
Z.P.	Owner	Personal service provider	Montenegro
S.A.	Manager	Energy (legal issues)	Kosovo*

ANNEX 5 - INTERVIEW RESULTS: DIGITAL TOOLS "DISCOVERED" TO BE USED IN DIFFERENT INDUSTRIES

Interview results: Digital tools "discovered" to be used in different industries

Industry	Purpose	Tool
	Accounting software	
	CRM software (customer relationship management software)	
	Data base and query software	
	Publishing software	Acrobat Reader (Adobe)
	Electronic mail software	Microsoft Outlook, Gmail
	Filing software	
	Enterprise integration software	ERP
	Project management software	
Government - public administration	Web page creation and editing	Linkedin, Facebook, Instagram
	Calendar and scheduling	Microsoft Outlook, Google calendar, Mobile phone calendar
	Decision support systems	
	Video conferencing, online meetings	Zoom, Microsoft Teams
	Data analysis in spreadsheet	Microsoft excel
	Writing text - word processing	Microsoft word
	Creating presentations	Microsoft Power point
	Social groups, communication	Viber, WhatsApp
	Translating	Google Translate
	Videoconferencing, online meetings	Zoom, Microsoft Teams, Google Meet
	Online learning platforms (teaching end course administration)	Learning management systems: Moodle
Education	Online teaching	Zoom, Microsoft Teams, Google Meet, Google classroom, Moodle,
	Whiteboards	One Note, Canvas chrome app, Jamboard, Whiteboard app, Aww app, Flipgrid, Explain everything, Educreations app
	Power point and other multimedia presenters (presentation software)	Microsoft Power point, Prezi

Industry	Purpose	Tool
	Writing text - word processing	Microsoft word
	Computer-based training software	Bridge, Core Archive, Tovuti https://www.softwareadvice.com/lms/ computer-based-training-comparison/
	Electronic mail software	Microsoft Outlook, Gmail
	Browsing for information	Google Chrome
	Analytical of scientific software	Google Scholar, Google Analytics
	Social groups, communication	Viber, WhatsApp
	Student management software	DMIS
	Distance learning and teaching	BigBlueButton
	Internal communication	Google Package
	Connecting with governmental insti- tutions	SMIAL
llashhaara	Electronic mail software	Microsoft Outlook, Gmail
Healthcare	Medical information systems (soft- ware)	HELIANT
	Browsing for information	Google Chrome, Specialised medical blogs or sites
	Writing text - word processing	Microsoft word
	Videoconferencing, online meetings	Zoom, Google Meet
	Creating presentations	Microsoft Power point
	Social groups, communication	Viber, WhatsApp
	Business intelligence and data analy- sis software	
	Data base search	Medical databases, legislations, medica- ments. medical image database system
	Specific medical equipment	electronic blood pressure units, accesso- ries, electronic blood pressure units, EKG, EEG, medical warehouse data base,
	Videoconferencing, online meetings	Zoom, Microsoft Teams, Google Meet
	Using electronic mail	Microsoft Outlook, Gmail
	Calendar and scheduling	Microsoft Outlook, Google calendar, Mobile phone calendar
	Video conferencing, online meetings	Zoom, Microsoft Teams
	Data analysis in spreadsheet	Microsoft excel
	Writing reports	Office 365 (Word)
	Creating presentations	Microsoft Power point
IT	Browsing for information	Google Chrome
	Using digital platforms for communi- cation and collaboration	Teams, Zoom, Slack, Emails, viber, Whatsapp
	Digital tool for collaboration (code versioning controlling systems)	Jira, Confluence
	Social groups, communication	Viber, WhatsApp
	Decision support systems	
	Object or component oriented devel- opment software –	

Industry	Purpose	Tool
	Use Enterprise Resource Planning (ERP) software	
п	Using business intelligence and data analysis software,	
	Customer relationship management (CRM) software	
	Accounting software, financial analy- sis software	
	Business intelligence data analysis software	
	Data base management system, data base and query software	
	Calendar and scheduling software	MS outlook
	Document management software	word, excel
	Enterprise integration application software	ERP
	Graphic or photo imaging software	
Tourism and services, E-commerce	Point of sale software, sales and mar- keting software, point of sale payment terminals	POS
	Web page creation and editing software, web platform developing software	API solution, BusTiket4.me
	Electronic mail software	
	Internet browser software	
	Office suite software	
	Public address systems	
	Vehicle navigation systems	
	Printers	
	Ticket dispensing machines	
	Web platform development software	
	Content plagiarism tools	
	Presentation software	
	Digital cameras	
	Content idea generators	
	Free image databases	
	Sales and marketing software	
Creative industries	Web page creation and editing soft- ware	
	Communication and collaboration	Jira, Slack, Zoom
	Publishing on networks	LinkedIn, Facebook, Instagram, Tik Tok, Twitter
	Content management system, Video creation and editing software	Word press, Photoshop, Camzia
	Document management software	Image editors, SS software solutions
	Sharing	Buffer, Hootsuite, Job rack,

Industry	Purpose	Tool
	Writing and planning	Google drive (doc, sheets), Google calen- dar personal digital assistants (PDA)
	Tracking website traffic and visitors` behave	Google analytics, Headline analysers
	Tracking the competition	Ahrefs (SemRush),
	e-mail marketing tool	MailChimp, Aweber
	A heat maps tool, track users` interac- tion with website	Crazzyegg
Creative industries	Checking how website performs in order to improve visibility	Screaming Fog, Blade, Big paket
	Sketching and modelling	AutoCAD, Revit,
	3D modelling, animation, visuali- sation, graphic or photo imaging software	3DS Max, SketchUp, MayaBlender, Houdini, Cinema 4D, ZBrush
	Rendering (motors for rendering)	Corona render, Vray
	For collaboration and distant working	Team viewer
	For video presentation and download- ing music and transforming it in mp3, conversion software	4K slideshow maker



ANNEX 6 - INTERVIEW RESULTS: DIGITAL SKILLS AND LEVEL OF EXPERTISE

Grid intersecting activities and tasks with digital skills and level of expertise needed found for particular industries and positions (based on interviews (desk research, focus group and job analysis)

NOTE – Abbreviations for Digital skill column:

- DL Digital Literacy
- DCC Digital Content Creation
- C&C Communication & Collaboration
- SS Safety and Security
- PS Problem Solving

sector/ empl.form	Industry	Position	Activities	Tasks
		Operation- al/	Communicating with col- leagues/citizens	Appointing, organising and participat- ing in meetings
				Clerical
			Correspondence	Sharing online material
				Writing e-mails
			Creating documents	Creating online material
	PUBLIC Adminis- Tration			Scanning documents
				Creating invitation for meetings
				Format documents
Public			Filing and archiving, creating and maintaining data base	Storage information - Compile, copy, sort and file records
				Retrieve relevant information from the databases
				Sorting e-mail
				Create timetable and organise activi- ties digitally
				Proofread data
			Managing and using citizens data	Correcting information in database
				Sharing information from database
				Saving citizens' data

sector/ empl.form	Industry	Position	Activities	Tasks
		Manage- rial	Analysing documents	Finding and reading legislations, strategies, policies, reports
				Evaluating documents
			Creating documentation	Create strategies, policies, reports
				Make presentations
			Sharing documentation	Presenting materials
				Sending materials
				Debating and negotiating
				Delegating activities
				Participating in meetings
			Communicating with differ- ent stakeholders	Coordinate activities with external stakeholders
	PUBLIC			Participation in different invents
	ADMINIS- TRATION			Present information to public
				Correspondence
				Scheduling and organising meetings
			Organise activities	Developing plan
				Sharing plan and delegating tasks
			Professional development	Following and updating professiona knowledge
Public				Support the professional develop- ment of others
			Make decisions	Use relevant information for making decisions
				Consult, discuss and negotiate
				Use digital tools for supporting decision
		Series		Follow trends in domain
				Find relevant online courses, semi- nars
				Attend online courses, seminars
	EDUCA- TION		Professional improvement (development)	Communication and collaboration with colleagues
				Professional meetings and boards online, networking
		Senior experts/		Sharing experiences with colleagues
		teachers		Conduct research in a domain
			Prepare courses	Search, download and retrieve digita materials (Know where to find them (sites), how to use key words for search, ho to check its authenticity; take care of licenses, copyrights and privacy, create digital warehouse for materi- als, categorise materials)

sector/ empl.form	Industry	Position	Activities	Tasks		
				Prepare objectives and outlines of courses		
				Creating digital learning material		
		Prenare courses	Adjust digital materials			
			Prepare courses	(Adding special effects on learning material, modify digital material		
				according to needs, modify and transform digital material into differ- ent formats).		
				,		
			Manage online learning	Adapt teaching strategies Adjust platform interface for current		
			environment	needs, selecting platforms, PLS – personalised learning systems usage		
				Organizes meetings classes, organ-		
				ises tests		
				Conduct online teaching process		
			Organise, manage and sup-	Sharing teaching material Enable and support students' co-		
	EDUCA-	Senior	port learning process	operation and collaboration (virtual		
olic	TION	experts/ teachers		teams) Instruct students how to use digital		
				platforms Support self-regulated learning		
				Prepare online tests and quizzes		
				Administer online tests and quizzes		
			Follow student`s learning process and achievement	Share online material with students,		
				sharing tests and quizzes		
				Generate, select, critically analyse		
				and interpret digital evidence of learner activities, performance and progress		
					Administer students` data- base and points	Managing list of students and their grades, digitalised assessment
				strategies		
			Communication with stu-	Online consultation Inication with stu- Reporting learner`s performance		
			dents, parents	Provide timely feedback to students		
			acinto, parento	E-mail and platform texting		
		1	1			

sector/ empl.form	Industry	Position	Activities	Tasks		sector/ empl.form			
				Electricity usage reading on the location using specialised equipment					
		Operation-		or mobile phones					
		al/ Clerical	Daily tasks	Sending documentation from the location (pictures and reports automatically generated directly from					HR activities
				software) Communication with supervisor, daily					
Private/	Enorgy			Planning employees monthly acti-			п	П	π
public	Energy			vates Organising roots for electricity read-				Manage- rial	
		Managa	Daily operations of do-	ings, allocating people					
		Manage- rial/team	Daily operations of de- partment and managerial	Writing reports					
		lead	activities	Answering clients complains Reading information from specialised					
				software for electricity readings					Knowledge innovation
				Communication with employees and					
				supervisors Communication and collaboration with team members (internal commu-					
				nication)	-				
				Communication with clients					
				Analysing workflows		Private	Private	Private	Private
				Establishing priorities					
			Daily operations of de-	Developing standards and setting deadlines					
			partment and managerial activities	Writing reports					
				Assign and review the work					
Private	п	Manage-		Meet with department heads, manag- ers, supervisors, vendors, and others, to solicit cooperation and resolve					
		rial		problems			Tour-	Tour-	Tour- Communication with cus-
				Develop and interpret organisational goals, policies, and procedures			ism and services	ism and Operation-	ism and Operation- tomers and partners
				Consult with users, management, vendors, and technicians to assess computing needs and system require-			(trade)		
				ments.					
			Project management	Review project plans to plan and coordinate project activity					
				Planning project activities					
				Coordinating and allocating people and other resources					
				Tracking project progress					

sector/ empl.form	Industry	Position	Activities	Tasks	
				Receive payments	
				Record receipts for services	
				Creating electronic invoice	
			Commercial services:	Collect deposits, payments and fees	
			E-commerce	Paying bills electronically (using e banking)	
				Calculate costs, goods, services.	
				Sell offer, product, travel packages,	
				Manage budgets	
				Creating e-boarding cards	
				Online reservations	
			Creating documents	Plan and arrange itinerary	
				Booking activities	
	Tour- ism and services (trade)			Infographic and data visualisation	
Drivete		Operation- al/clerical		Collecting passengers, customers documentation	
Private				Checking passengers, customers	
		al, cicileal		documentation	
			Managing documentation	Managing, baggage, cargo	
				Record and maintain information	
				about customers, products	
				Business data analysis, data mining and modelling	
				Using GPS systems to follow/monitor	
				vehicles	
				Online monitoring sales chain	
				Managing warehouse and stocks of	
			Monitoring activities	merchandise	
				Checking availability of service, locations	
			_	Evaluate services	
				Merchandise performance analysis	
				Prepare business offer	
				Provide or create brochures and marketing material	
				Administering web sites (creating)	
				Create and use virtual tours	
			Marketing activities	Presenting material online	
				Distribute promotional material	
				Collecting and analysing customer satisfaction questionnaires	
				Organise and lead online promotion	
				campaign	

Regional Cooperation Council

sector/ empl.form	Industry	Position	Activities	Tasks
				Develop promotional materials
				Prepare material in different formats
				Adjust downloaded materials
				Download materials
				Adapt downloaded materials
			Develop content	Create illustrations
				Integrate multimedia material
				Design layouts for printing materials
				Write informational material
				Develop artistic or design concepts
				Product the goods
				Formulate basic online design of presentation
	CREATIVE INDUSTRY (fashion, marketing, graphic designers, video game designers, video editors, writers) + organic food and agri- cultural			Developing marketing plan and strategies
				Plan and manage project
				Product planning
FREELANC-				Manage own accounts and projects
ERS AND ENTREPRE-		Operation- al/clerical	Planning and organising – managing business	Control the process
NEURS				Working with budgets - financial planning
Developing				Paying taxes
procedures Freelance				Using systems for bookkeeping
ricciance				Scheduling
				Examine marketing materials
				Tracking merchandise, cargo
	production		Selling and marketing	Present work to clients
				Direct financial operations
			oching and marketing	Creating electronic invoice
				Other E-commerce activities
				Following trends
				Evaluate the feasibility of ideas
				Online conferences
				Investigate product characteristics
			Conduct research	Find opportunities on internet
				Organising meetings
				Sharing documents
				Digital marketing activities
				Simulate the process
				Search materials

sector/ empl.form	Industry	Position	Activities	Tasks	
			Communication and coop- eration	Discuss client requirements	
				Negotiate with production	
				Sharing ideas	
				Networking	
				Coordinate supply chain	

Regional Cooperation Council

ANNEX 7 - INTERVIEW RESULTS WITH RESPONDENTS FOR DIFFERENT SECTORS

Representatives of public administration

They believe that the level of digitalisation in their sector is high compared to other government sectors in Serbia, and regarding some procedures it could even be said that it is high even considering EU member states. It is a government sector that is significantly oriented towards the economy, i.e. towards providing information to individuals who want to import a product, for example. There are plans to connect and digitise bodies and institutes that are important for that, to connect everything in one place, on one platform. Everything is implemented within various projects approved by the EU. As for the digital skills that are needed to do the job, they are primarily in the domain of information and data literacy and communication and collaboration. They communicate with clients mainly via e-mail or portal, although some procedures are still such that they require a paper form. As for cooperation with colleagues, they have a collaborative space for work and shared folders, they know how to use them but not how to create and set them up, for which they have IT support. They become aware of the importance and obligations of data protection. They use specialised platforms and software for which they have different privileges depending on the levels in the organisational structure. They see the problem of administration as the biggest challenge, because a large number of documents are still only in paper form, i.e. the administrative procedures they have established and described should be digitised.

"The biggest problems are the administration, regulations, number of letters and documents that have to be sent physically... it is essential that the administrative procedures that we have listed are digitised ... to become truly electronic...We do not use electronic signature yet..."

"In our daily activities we respond to emails, writing documents and regulations, collaboratively filling in the CEFTA portal..."

"When clients request the interpretation of the regulations... they need to give us confirmation in the old-fashioned way, they have to deliver the payment physically or scan the payment... electronic payment has not yet been digitised ... that slows down the process significantly." "Due to a Covid-19 pandemic situation, we have started to use some webinars within the projects in which we participate ... Zoom and other meeting platforms... engineers set everything up for us and then we just click on the link..."

Also, there is one important demand to have in mind, besides creating the critical mass of digital competent public administration service users. It is essential to make digital administrative procedures easier compared to traditional, and to create them to be as simple as possible.

Representatives of creative industries

Creative industries seem to be the most fragmented category of employees that share one common faith of being relatively advanced in using digital tools (in creative manner) and integrating various self-employed freelancers and entrepreneurs. Even the respondents believed to be in the same category of digital marketing are segmented into a *digital content marketing* and *social media marketing*. One idea is to create a platform for Western Balkan economies, where people can offer different creative products and services, and could be integrated and presented to a global market. In that way gaps might be easily spotted and proper specialisations might be introduced in order to provide concurrent products.

The situation in **digital marketing** seen by the respondents is illustrated by the example of local companies which, when posting job advertisements, miss the point of what is expected from this position and job profile. It is an indicator that they usually do not know what is it about. The impression is also that companies often hire digital marketing teams without knowing how digital marketing works, expecting to see profit immediately. The targeted market for this employment is economies outside the Western Balkans. It is not still valued properly. So, people are self-employed usually as freelancers providing services to foreign companies. They are "catching" clients on social networks and job searching platforms (job rack, linkedin, upwork). Nevertheless, according to different consulted documents and interviews with stakeholders, creative industry is one of the hidden gems with lot of developmental potential in the region.

Concerning digital content marketing and its target to *increase visibility of the company on search engines and social media*, we learned that the crucial digital skill is the knowledge of SEO (search engine optimisation) and content creation, which, in digital environment, include multimedia. They ae all aware of the importance to *follow trends* and to constantly up skill themselves (through webinars, by own experience through trial and mistakes, on-line courses, ...).

Communications with potential clients are performed by e-mail, Slack and Jira and now more often via Zoom platform. E-mail is the tool for sending offers and marketing plans (usually created in word or pdf). Slack and Jira are for negotiations and contracts. Creating content is achieved in Photoshop, Camzia, and video in Figma. It seems that creativity is expected also in using different digital tools, due to the fact that licensed programmes are expensive and that it is sometimes necessary to use trial versions, open source programmes and versions that have glitches (without technical back-up). So, to create something with tools that are available requires lot of improvisation and innovative usage of technology (*"using programme for photos to insert music by clicking, which I found to be possible by chance"*). Sometimes it is possible to use platforms for collaboration to create network.

It brings the question of copyrights, security and safety. The impression is that it is not well covered in this industry. But it has started to gain importance over the past few years, increasing with the level of expertise and informal hierarchy that exists between them (according to the experience, income, number of clients, reputation of clients and variety of services they offer). Troubleshooting is covered by the technical support of the used networks.

First decision considers the medium for placing the content (Facebook, Instagram, Linkedln, twitter, ipress, tic toc) and then, before sharing it, the space has to be reserved (scheduling time, frequency...). There are programmes like Buffer and Hootsuite for sharing. Created content are store on USB and computer memory, sometimes on cloud.

Architecture is also often seen as the creative industry and mainly it is based on entrepreneurial model of business. Nowadays, *it is almost impossible to be an architect without knowledge of using professional software*. The problem our entrepreneurs in this domain are facing is the cost of this software. Sometimes we use open source, even cracked and old software in order to be competitive in the market. Some architects only use software for visualisation, modelling and animation but it is more advanced and required to use specialised software for rendering scenes and including different materials that make visualisation of the scenes more realistic. Customers often ask for it, sometimes expecting video presentation. The issue of copyrights is similarly tackled as it is in the domain of marketing.

Representatives of tourism, accommodation and related services

Although it seems that tourism might be a compact industry, it is not the case. Also, different forms of tourism are in the different phases of digitalisation with some of them completely dependent on digital platforms and others using it as the additional tool. Nevertheless, it seems that more and more activities in the domain of tourism migrate towards online business.

From the strategic point of view, specific issue in **tourism** is related to a lack of unique digital database (even for an economy), instead of which different platforms are used as providers of services. Digitalisation in this domain is essential but goes very slow compared to the EU. The disabling factor is the lack of infrastructure and administration that will help businesses, especially small agencies that are not well digitally integrated. For example, applying for a loan in banks involves lot of paperwork and very few banks offer proper level of digital support.

Tourism workers mainly use reservation system to keep track of reservations, payments, and clients. They operate online booking. For retrieving information most agencies use excel and for communication there is *omni channel that integrates all means of communication (whatsapp, facebook, instagram) in one platform.* It makes work easier. In this industry, the impact is made by hotel reservation system that replaces e-mails, phone calls, notebooks. In Albania, for example, around 50% of hotels have reservation systems.

Also, there is API solution (in last few years, where *all suppliers are integrated in one system via XML connection* and it is possible to give this system to end clients and subagents. It replaced manual work: a client asks an agency for a ticket or a hotel, the agency looks at the

price, puts it on commission and communicates it to client is replaced with the situation when clients see the prices themselves and book it (rent a car, etc.).

The enabling fact is that many tourists have enough IT knowledge to do that on their own and also the *travel agents who use the systems do not need lot of skills to make bookings, print vouchers, and check for reservation.* Nevertheless, *the team in the back office, which deals with mapping, xml connection and all the technicalities* needs to be trained, which makes things difficult due to the new technology and lack of experience with it.

Different services providers, from transportation to professional services (in domain of law, psychotherapy, beauty and cosmetics, real estate agencies) are also becoming digital. For **retail and transportation** services the basic thing is to provide merchandise tracking options and most of them are using it for a relatively long time. They say that they need to have a system to control the process and the important thing is to integrate all actors in the supply chain and to provide a platform for coordination and communication. It is essential to avoid the bullwhip effect and potential delay or losing cargo. It seems that more and more activities are based on tracking applications (CargoWise, Auditshipment, Cargo Scout, Deliver Pro) replacing telephone calls and even e-mails. Also, the important thing is to make schedules and plan the process. When you have more vehicles, more suppliers or more purchasers and orders, it is not easy to coordinate and organise it. The dispatchers need to have digital support in the activity.

For **service providers** the most important thing is their visibility that is gained through relevant social networks. Especially important is to be current and present all the time. The interesting example of providing services using digital infrastructure is real estate agency City Expert, the first online real estate agency, providing services for renting and selling properties. They display all available properties online (with realistic 3D overview) and schedul tours in similar vain. So, the agent does not need to be present. Today some professional services are provided online, with conducting consultations and psychotherapies online using well-known platforms.

Representatives of organic food production and e-commerce

The idea is to transpose door to door selling into a virtual space, to make harder to customer to discard the offer. It demands integration of different factors and developing an infrastructure that will enable managing warehouses, databases, organising selling and buying as one integral activity with digital marketing and administration (creating invoice, electronic stamp and signature), paying and financial procedures included. Infrastructure is not ready yet and people sometimes do not have good experience with this way of doing business. It is necessary to make online activities in e-commerce more intuitive and easier. Sometimes safety is raised as an issue. And it is believed that the main problem for majority of Western Balkan economies lies in high provision and commissions for payments abroad.

Organic food production and supply are becoming more present in WB economies and have their own challenges related to digitalisation. The issue identified in the interview with the owner of organic food production star-up relates to the different role customers have in the new circumstances compared to the traditional way of providing and placing the merchandise on the market. It is said that customers *become collaborators not consumers*

anymore. It has implication on communication between them. Learning how to use different digital tools goes along with everyday business, learning from the most competent person in the office or by themselves. For entrepreneurs generally, in different domains, it is important to be part of the wider community and to be networked with related business. For example, our collocutor is a member of international vegan entrepreneur group via Happy Cow application that enables integration of all vegan businesses. Being part of the community called Vegan Investing Club is important as it makes information available about different relevant news (sending bulletins and organising conferences).

Additional:

Representatives of ICT industry

Although IT industry itself implies a high level of digital skills among employees, certain differences are still being identified. When it comes to the core business positions (such are developers, software engineers, testers...), there is more talk of differences in the level of domain knowledge rather than digital skills, because even if there is a need to use some specific communication or collaboration tools or specific software solutions, their basic digital skills level will be enough to easily upgrade in that domain. A difference may be found in certain supporting functions or activities such as marketing, HR, projects, etc. Additionally, a specificity of this industry we have identified is the measuring or identifying the level of digital skills essential and specific for their jobs. What could be considered a high level digital competencies in another industry, in ICT is a low or medium level. Also, different tools for collaboration emerged such as, for example, code versioning controlling systems (or software) such is Git.

"...Since our company has offices in several economies in the region, I think there is no difference in skills needed to do the job ... but when hiring you can see the difference and it is assumed that it comes from variances in the education system of economies ..."

"I believe that through the education of IT professionals, digital skills are also developed, and that they are largely implied for professions in this field"

"What can be viewed as a high level of a certain digital skill in the IT domain implied as going without saying or assessing.... is not the case in supporting functions...."

Representatives of Energy

An interview conducted with a person employed in the electricity distribution of Serbia provided insights into the level of digital skills needed to perform jobs in the lowest positions (workers) as well as in the lowest managerial positions. In general, the level of digital station is very low and technical equipment is old, but there are plans for upgrading. The general conclusion is that although a company can be highly digitised in the sense that the processes are digitised (or only one process) and that there is technical and technological support, it does not necessarily mean that people working in that company must have high level of digital skills. For example, there is a pilot programme running on remotely read-able electricity consumption, which is a highly digital process, but from the point of view of employees who use that information, a basic level of digital skills is needed, such as using e-mail and reading digital documents (word). As far as the specific needs for digital

skills are concerned, the lowest positions, such as workers who read the level of electricity consumption, require a basic level of the information and data literacy (DL) domain, which includes the use of mobile phones, and email. At lower management positions a slightly higher level is expected, but again in the domain of DL and Communication and Collaboration (C&C).

"... workers who read electricity only use those specialised software... just click one button to send a report or a picture as work evidence...."

"... for my work I use only MS word or already predefined excel sheets that I just fill with new information... for planning and writing reports .."

"... for communication with employees we sometimes use Viber .. "

Representatives of Healthcare

In this domain, interviews were conducted in the public and private sectors. No specific differences in the way of performing jobs for doctors or nurses (core business) were identified. One thing identified though is that there are more administrative staff in the private sector who must have a higher level of digital skills in order to maintain the system and enter a large amount of data, which was one of the main challenges identified by doctors in the public sector (because they do not have additional staff for administrative work).

"Everything is great because of availability and visibility of the data... but literally this is an additional job... especially, and it often happens, that when we have many emergencies during the day, doctors needs to stay 2-3 hours after working hours to type in the data... less time for patients... "

Looking into more details in performing the work of a doctor, the required level of digital skills refers primarily to the basic level when it comes to keeping records of patients (taking medical history, diagnoses, prescriptions, writing reports ...). This means that using medical information system (such as HELIANT) is considered as minimum for doctors and nurses (DL).

"... as soon as the patient enters, there is all patient data at your disposal (in the HELIANT programme, at the city level), all examinations, all analyses, all reports... doctors need to write a report on every examination they have conducted....."

But as a basis for success in this job, in addition to basic practical work related skills, the dominant part is to monitor the development of science and research in a certain domain. Thus, modern technologies enable the development of knowledge and improvement using various digital tools and professional online social groups.

"Achievements regarding the progress of the pharmaceutical industry will have to be monitored, medicaments are changing, treatment protocols are changing... a person needs to be updated and ready to self-educate."

The domain of data security becomes particularly important, but it seems that doctors are not the ones that are considering those issues, but other supportive managerial functions (legal, administrative, IT support).

Representatives of Education

Although different distant learning conceptions are present in educational practices and educators are aware of Moodle and its possibilities, during the Covid-19 crisis and lockdown, digital skills for educators became more relevant. They had to learn how to use Google classrooms, some of them are using MS Teams platform and other platforms whose primary usage is in the domain of business collaboration. For example, the main problem was also in the fact that students and pupils are learning to use those platforms at the same time as the professors and at the beginning it did not function as was expected.

Also, some equivocal recommendations from the higher levels create confusion in some situations. It is easier with those pupils that are old enough and that the role of parents in their digital learning environment was not necessary or crucial. Also, the problem was that some pupils and students do not have access to internet or equipment. There was a questionnaire about that issue but it now seems it stayed only on the level of information. For younger children, the special problem was digital skills of their parents and even time they had to spend on using it.

It seems that the process is much easier if there is some agreement at the level of institution about the platform that is going to be used. Some faculties, for example, let professors decide by themselves, and also some teachers are using "what is the most convenient for them", so students, parents of pupils are communicating with one professor using one platform and with the other using another platform. Sometimes communication with the same educator covers different tools: "for example, sending tasks using Viber and submitting finished assignments via e-mail". It was rather "challenging but at the same time, it teaches us many new skills".

Regional Cooperation Council





Regional Cooperation Council Secretariat

Trg Bosne I Hercegovine 1/V 71000 Sarajevo, Bosnia and Herzegovina T: + 387 33 561 700 www.rcc.int







good.better.regional.